

MINUTES ORDINARY COUNCIL MEETING

10 NOVEMBER 2015

COUNCIL CHAMBERS THE TOWN OF NARROGIN 89 EARL STREET NARROGIN WA 6312

Meaning of and CAUTION concerning Council's "In Principle" support:

When Council uses this expression it means that: (a) Council is generally in favour of the proposal BUT is not yet willing to give its consent; and (b) Importantly, Council reserves the right to (and may well) either decide against the proposal or to formally support it but with restrictive conditions or modifications.

Therefore, whilst you can take some comfort from Council's "support" you are clearly at risk if you act upon it before Council makes its actual (and binding) decision and communicates that to you in writing.

Disclaimer:

"Warning - Verbal Information & Advice: Given the inherent unreliability and uncertainty that surrounds verbal communication, the Town strongly recommends that, if a matter is of importance to you, then you should NOT act upon or otherwise rely upon any VERBAL information or advice you receive from the Town unless it is first confirmed in writing."

These m	minutes were confirmed at the Ordinary Council Meeting held on 2	4 November 2015
Signed:		24/11/15
o.g.roa.	(Presiding Member at the meeting at which minutes were confi	rmed)
	-9	
Council	I Minutes are 'Unconfirmed' until they have been adopted at the fol	llowing meeting of Council.

ORDINARY COUNCIL MEETING MINUTES 10 NOVEMBER 2015

1. OFFICIAL OPENING/ANNOUNCEMENT OF VISITORS

7.33 pm – Mayor Ballard declared the meeting open.

2. RECORD OF ATTENDANCE/APOLOGIES/APPROVED LEAVE OF ABSENCE

Elected Members

Mayor L Ballard

Deputy Mayor Cr A Paternoster

Cr C Bartron

Cr C Ward

Cr J McKenzie

Cr D Russell

Cr P Schutz

Cr M Fisher

Staff

Mr A Cook - Chief Executive Officer

Mr B Robinson - Director Technical and Environmental Services

Mr C Bastow - Director Corporate and Community Services

Ms C Thompson – Executive Assistant

Visitors

Mr Torre Evans - Town of Narrogin

Media

Mr David Charlesworth - Narrogin Observer

Leave of Absence

Cr M Kain

3. DECLARATION OF INTEREST BY ELECTED MEMBERS AND COUNCIL EMPLOYEES IN MATTERS INCLUDED IN THE MEETING AGENDA

For agenda item 10.1.145, Cr McKenzie, Cr Schutz and Cr Paternoster noted a proximity interest and remained in Chambers when this item was discussed.

Mr Cook declared an interest in item 10.2.148. The nature of the interest was Indirect Financial Interest.

4. RESPONSE TO PREVIOUS PUBLIC QUESTIONS TAKEN ON NOTICE

Nil

5. PUBLIC QUESTION TIME

Nil

6. APPLICATIONS FOR LEAVE OF ABSENCE

Nil

7. CONFIRMATION OF MINUTES OF PREVIOUS MEETINGS

COUNCIL RESOLUTION 1115.181 and Officer's Recommendation

Moved: Cr Paternoster Seconded: Cr McKenzie

That Council

Accept the minutes of the Ordinary Council Meeting held on 27 October 2015 as amended and be confirmed as an accurate record of proceedings.

CARRIED 8/0

Please note amendments included:

- The inclusion of the listing of Declarations of Interest by Elected Members at agenda item no 3
- The replacement of the word 'south' with 'east' in agenda item 10.2.141 when describing the location of the verandahs.

8. ANNOUNCEMENTS BY THE PERSON PRESIDING WITHOUT DISCUSSION

Mayor Ballard welcomed and introduced Mr David Charlesworth the new reporter for the Narrogin Observer.

9. PETITIONS/DEPUTATIONS/PRESENTATIONS/SUBMISSIONS

Nil

10. MATTERS WHICH REQUIRE DECISIONS

10.1	DEVELOP	MENT AND TECHNICAL SERVICES	5
	10.1.145	PROPOSED FOOTPATH PROGRAM – 2015/2020	5
10.2	CORPORA	ATE AND COMMUNITY SERVICES	8
	10.2.146	AUDIT COMMITTEE – 2014/15 ANNUAL FINANCIAL STATEMENTS, ANNUAL REPORT, INDEPENDENT AUDIT REPORT & MANAGEMENT LETTER	
	10.2.147	WHEATBELT SOUTH WELL-AGED PERSONS HOUSING STRATEGY REGIONAL ALLIANCE MEMORANDUM OF UNDERSTANDING	. 12
	10.2.148	MERGER – JOINT CEO ARRANGEMENTS	. 16
	10.2.149	MERGER - NOMINATIONS FOR COMMISSIONER	. 22
	10.2.150	MERGER – TRANSITION WORKING GROUP MEMBER	. 25
	10.2.151	RESIDENTIAL CHRISTMAS LIGHT DISPLAY AWARD	. 28

10.1 DEVELOPMENT AND TECHNICAL SERVICES

An interest in the following item was noted by Cr McKenzie, Cr Schutz and Cr Paternoster. Their interest in the item was insignificant and the Councillors remained in Chambers.

10.1.145 PROPOSED FOOTPATH PROGRAM - 2015/2020

File Reference: 28.4.4

Disclosure of Interest: Nil

Applicant: N/A

Previous Item Nos: Nil

Date: 5 November 2015

Author: Brian Robinson, Director Technical & Environmental Services

Attachments

- Copy of 2009-2015 Footpath Program
- Draft Footpath Program for 2015-2020

Summary

Council is requested to consider endorsing a new footpath program for implementation within the Town of Narrogin over the next five years. This program will form the basis for footpath works to be considered as part of future budget processes.

Background

Council previously endorsed a footpath program seeking to upgrade and extend the footpath network within Narrogin. The program was last reviewed in June 2011.

As the majority of footpath works identified in that program have now been completed, it is now appropriate for a new program to be endorsed.

Comment

The previous footpath program sought to ensure that works were undertaken in a balanced manner, with paths being identified in both western and eastern portions of the town site in each financial year.

Whilst the merit of this approach is noted, the author considered that the works were disjointed and needed rationalisation. For example the program identified that in 2013-14 a path would be constructed on the western side of Earl Street between Park and Falcon Street when in fact a single continuous path was required to connect Karinya and Narrogin Cottage Homes to the Narrogin CBD.

Although the program was largely adhered to, some new path networks were set aside given the need to address footpaths in the following locations:

- Clayton Road abutting Clayton Road Oval;
- Federal Street from Forrest to Park Street; and

Earl Street from Furnival to Felspar Street

Paths identified in the program that were not completed include Doney Street, Argus Street, Falcon Street and Floreat Street. It is also worthwhile noting that a proposed path on Earl Street (from Clayton Road to Golf Course Parade) was not implemented given that:

- a) the road only experiences low volumes of vehicular traffic;
- b) the path was proposed to service a subdivision of Lot 123 which did not proceed; and
- c) it was appropriate for other paths to be given priority as they service a greater number of residents/community members.

The new proposed footpath program has formulated with priority given to logical extensions of the current network, with emphasis on streets that carry larger volumes of vehicular traffic.

Consultation

- Chief Executive Officer Mr Aaron Cook
- Town Foreman Mr John Warburton

Statutory Environment

Nil

Policy Implications

Nil

Financial Implications

Once adopted, the new footpath program will form the basis for consideration of footpath works in future budgets adopted by Council.

Strategic Implications

Adoption of a new footpath program is consistent with Objective 6.3 of the Town of Narrogin's adopted Strategic Community Plan being to "Redevelop and identify the Towns Footpath Program."

Voting Requirements

Simple Majority.

COUNCIL RESOLUTION 1115.182 and Officer's Recommendation

Moved: Cr Fisher Seconded: Cr Bartron

That Council:

- 1. Endorse the 2015-2020 Footpath Program for the Town of Narrogin as shown at attachment No 2;
- 2. That the 2015-2020 Footpath Program, as endorsed form the basis for future budget considerations in respect of financial allocations to the footpath program.

CARRIED 8/0

	TOWN OF NAR	ROGIN - FO	ОТРАТН Р	PROG	RAMME	- 2008	- 2015	
YEAR	ed May 2010 ROAD	SECTION		SIDE OF ROAD	LENGTH (m)	WIDTH (m)	AREA (m²)	COST
		Start	End					
2008 - 2009	Park St	Federal	Earl	S	275	1.5	412	\$10,030
	Park St	William Kennedy	Earl	N	140	2	280	\$7,000
	William Kennedy Way	Fortune	Park	E	150	1.2	200	\$5,250
	Clayton Rd	Floyed	Lefroy	E	370	2	740	\$9,300
	Kipling St	Gordon	Kipling Market	S	100	2.5	250	\$8,755
	Lefroy St	Clayton	Lock	E	260	2	520	\$9,187
	Rowley St	Fortune	Egerton	E	110	1.8	216	\$5,400
	Rowley St	Fortune	Egerton	W	110	1.2	132	\$3,300
					1515		2750	\$58,222
2009 - 2010	V:!:	04	Durchura	N.	4200		0770	050.040
2003 - 2010	Kipling/Doney St	Gordon	Bunbury	N	1389	2	2778	\$58,910
	Bannister St	Roe	Bunbury	S	250		500	\$5,050
	Bunbury	Doney	Bannister	W	250	2	500	\$5,600
	Hansard	Butler	Gray	N	150	2	300	\$4,660 \$74,220
					2039		4078	\$74,220
2010 - 2011	Northwood St	Bunbury	Garfield	s	905	2	1810	\$54,300
2010 - 2011	Dale	Fox	Kipling	w	230	2	460	\$13,800
	Bannister St - entry into TI		Ripling	w	150	2	300	\$9.000
	Federal St (winter job)	Felspar	Park	W	320	2	640	\$19,200
	Roe St			w	340	2	680	\$20,400
		Bannister	Kipling					
	Hilman	Fox	Kipling	E	205	2	410	\$12,300 \$93,600
					1560		3120	φ 9 3,600
2011 - 2012								
Revised 20/06/11	Lock St	Lefroy	Floyed	N	270	2	540	\$16,200
	Wiliams Road	Scott Street	TBA medical centre	W	10	2	20	\$600
at Williams from scott to hos	Federal St (winter job)	Felspar	Park	w	320	2	640	\$19,200
	Bannister St - entry into TI	nomas Hogg Oval		W	150	2	300	\$9,000
	Goldsmith	Fox	Bannister	W	106	2	212	\$6,360
	Fox	Hillman	Roe	S	468	2	936	\$28,080
	Felspar	Glyde	Federal	N	385	2	770	\$23,100
					1379284	20	2878	\$102,540
	Herald	Butler	Savage	N	329	2	658	\$9,870
(temporary Quartz)								
0040 0040	Ensign St	Earl	Johnston	N	370	2	740	\$22,200
2012 - 2013	Doney St	Gray	Havelock	S	580	2	1160	\$34,800
	Doney St	Garfield	Heath	S	90	2	180	\$5,400
	Earl St	Old Golf Course Pde	Clayton	W	820	2	1640	\$49,200
	Falcon St	Floreat	Johnston	N	200	2	400	\$12,000
					2060		4120	\$123,600
2013 - 2014	Floreat St	Falcon	Forrest	E	360	2	720	\$21,600
2010 - 2017	Argus St	Doney	Herald	E	600	2	1200	\$21,600
	Earl St	Park	Falcon	W	118	2	236	\$36,000
	Falcon	Earl	Falcon	N	205	2	410	\$12,300
	Falcon	Laii	rederal	IN	1283	2	2566	\$76,980
0044 0047								
2014 - 2015	Forrest	Narrakine	Olden	S	635	2	1270	\$38,100
	Felspar	Narrakine	Floreat	N N	380	2	760	\$38,100 \$22,800
					1015		2030	
					1390748		25806	\$780,510

Town of Narrogin - Footpath Program 2015-2020

Year	Road	Description	Style of Path	Start SLK	End SL	K Leng	th Width	(m) A	Area (m2)	Cost per m2	Side of Road	Estmated Cost	Comment
2015/2016	Forrest Street	Glyde to Narrakine	Concrete Dual Use Path		0.46	1.26	739	2	1478		43 North	63554 Lengt	h reduced by 61 m to reflect existing roads and crossovers
											Sub Total	63554	
2016/2017	Felspar Street	Floreat to Narrakine Road	Concrete footpath		1.07	151	409	1.8	736.2		43 North	31656.6 Lengt	h reduced by 31m to reflect existing crossovers and laneway
	Federal	Forrest Street to Toyota	Concrete Dual Use Path		1.32	1.54	211	2	422		43 West	18146 Lengt	h reduced by 11m to reflect Felspar Street pavement
											Sub Total	49802.6	
2017/2018	Federal Street	Toyota to Mokine	Concrete Dual Use Path		1.63 -		421	2	842		43 West	36206 Addit	ional costs relating to drainage crossovers will need to be addressed
	Lock	Floyd to Narrakine	Concrete Footpath		0.75	1.045	295	1.8	492		43 North	21156 Lengt	h reduced by 39m to reflect existing crossovers
											Sub Total	57362	
2018/2019	Doney	Garfield to Gray Street	Concrete Footpath		0.26	0.96	660	1.8	1188		43 North	51084 Lengt	h reduced by 40m to allow for exiting roads and crossovers
											Sub Total	51084	
2019/2020	Argus	Doney to Herald	Concrete Footpath		0	0.44	556	1.8	1000.8		43 West	43034.4 Lengt	h reduced by 44m to allow for existing road crossing
	Ensign	Johnson to Floyd	Concrete Footpath		0.64	1.56		1.5	863		43 south	37109 Lengt	h reduced by 60m to allow fror existign roads and crossovers
											Sub Total	80143.4	

^{*}Notes:

Where budget permits, paths, or portion of paths from future programs to be brought forward

Style of Footpath details form of construction and purpose (ie footpath or dual use path)

All lengths to be confirmed on ground prior to construction in order that new crossovers are taken into account and measurements acurate

10.2 CORPORATE AND COMMUNITY SERVICES

10.2.146 AUDIT COMMITTEE – 2014/15 ANNUAL FINANCIAL STATEMENTS, ANNUAL REPORT, INDEPENDENT AUDIT REPORT & MANAGEMENT LETTER

File Reference: 12.2.1

Disclosure of Interest: Nil

Applicant: Nil

Previous Item Nos: Nil

Date: 4 November 2015.

Author: Colin Bastow – Director Corporate & Community Services.

Attachments

• 2014/15 Annual Report

Summary

Council is requested to consider a number of recommendations made by its Audit Committee relating to financial management and the 2014/15 Annual Report.

Background

The Town held an Audit Committee meeting on 28 October 2015 to discuss the following items:

- 2014/15 Independent Audit Report,
- Town's action plan to address matters raised in the Auditor's management letter,
- 2014/15 Annual Financial Report,
- 2014/15 Annual Report, and
- Date for the Town's Electors General Meeting (EGM).

Comment

All elected members have previously been provided with a copy of the unconfirmed minutes from the 28 October 2015 Audit Committee's meeting.

The Town's 2014/15 Annual Report includes the Annual Financial Report and Independent Audit Report.

Consultation

- Aaron Cook Chief Executive Officer
- Rhona Hawkins Manager Finance
- Leigh Ballard Mayor
- Michael St. John Audit Manager
- CEO Performance Review and Advisory and Audit Committee

Statutory Environment

Local Government Act 1995

5.27. Electors' general meetings

- (1) A general meeting of the electors of a district is to be held once every financial year.
- (2) A general meeting is to be held on a day selected by the local government but not more than 56 days after the local government accepts the annual report for the previous financial year.
- (3) The matters to be discussed at general electors' meetings are to be those prescribed.

5.53. Annual reports

- (1) The local government is to prepare an annual report for each financial year.
- (2) The annual report is to contain
 - (a) a report from the mayor or president; and
 - (b) a report from the CEO; and
 - [(c), (d) deleted]
 - (e) an overview of the plan for the future of the district made in accordance with section 5.56, including major initiatives that are proposed to commence or to continue in the next financial year; and
 - (f) the financial report for the financial year; and
 - (g) such information as may be prescribed in relation to the payments made to employees; and
 - (h) the auditor's report for the financial year; and
 - (ha) a matter on which a report must be made under section 29(2) of the Disability Services Act 1993; and
 - (hb) details of entries made under section 5.121 during the financial year in the register of complaints, including
 - (i) the number of complaints recorded in the register of complaints; and
 - (ii) how the recorded complaints were dealt with; and
 - (iii) any other details that the regulations may require;

and

(i) such other information as may be prescribed.

5.54. Acceptance of annual reports

- (1) Subject to subsection (2), the annual report for a financial year is to be accepted* by the local government no later than 31 December after that financial year.
 - * Absolute majority required.
- (2) If the auditor's report is not available in time for the annual report for a financial year to be accepted by 31 December after that financial year, the annual report is to be accepted by the local government no later than 2 months after the auditor's report becomes available.

5.55. Notice of annual reports

The CEO is to give local public notice of the availability of the annual report as soon as practicable after the report has been accepted by the local government.

Policy Implications

Nil

Financial Implications

Nil

Strategic Implications

Nil

Voting Requirements

Absolute Majority

COUNCIL RESOLUTION 1115.183 and Committee's Recommendation

Moved: Cr Schutz Seconded: Cr Ward

That Council:

- 1. Endorses the Town's proposed actions to address the issues raised in the Auditor's 2014/15 management letter,
- 2. Accept the 2014/15 Independent Audit Report
- 3. Accept the Town's audited 2014/15 Annual Financial Report as presented,
- 4. Accept the Town's 2014/15 Annual Report as presented, and
- 5. Hold the Town's Electors General Meeting at 7.00 pm on the 8 December 2015.

CARRIED 8/0 BY ABSOLUTE MAJORITY



ANNUAL REPORT 2014/15



Table of Contents

ABOUT THE TOWN OF NARROGIN	1
Town Statistics	2
Tourist Attractions	2
Significant Local Events	2
Local Industries	2
MAYOR'S REPORT	3
CHIEF EXECUTIVE OFFICER'S REPORT	5
YOUR ELECTED MEMBERS	7
COMMUNITY STRATEGIC PLAN / CORPORATE BUSINESS PLAN OVERVIEW	8
Economic Development	8
Community Development/Services	11
Parks Gardens and Natural Environment	15
Governance and Corporate Services	16
Waste Management	18
Infrastructure and Asset Management	19
Longer Term Strategies	22
STATUTORY STATEMENTS	24
National Competition Policy	24
Competitive Neutrality	24
Legislative Review	24
Structural Reform	24
Disability access and inclusion plan (DAIP) Report	24
Freedom of Information Act 1992	26
State Records Act 2000	29
Employees of Remuneration	29
Register of Complaints	30
Acronyms Used Within This Document	30



ABOUT THE TOWN OF NARROGIN

The progressive and thriving rural community of Narrogin is located in the Wheatbelt South Region of Western Australia 192 km (2 hours) south east of Perth. The picturesque township is set in the Narrogin Valley on the traditional land of the Noongar people of the Gnaala Karla Booja region.

Narrogin is very accessible through its high standard of transport infrastructure including rail, sealed highway access and a two-strip airport of which the main strip is sealed. Residents are serviced with excellent public utilities access: an abundant quality water supply; reliable power and telecommunications connection to the optical cable network and now awaits the NBN roll out.

Narrogin offers extensive community services provided through the highly-regarded Narrogin Regional Hospital and pro-active aged care services. The sporting fraternity is well catered for with the Town's fully-equipped recreation complex with heated indoor pool, well maintained sports grounds, numerous sports clubs, an active Regional Library and Heritage Museum. Narrogin Arts are strong through the Arts Narrogin and Nexus Committee's facilitation of events, classes and community interaction.

Education is well provided for through the three Independent Primary Schools, a Senior High School and Agricultural College, a Residential College and TAFE College.

In addition to all of the facilities and services that are provided within the Town there is also the Narrogin Regional Child Care Centre, kindergartens, various professional services, all major banks, farm advisors, accountancy and legal firms, bakeries, butchers, fast food outlets, venues for hire, supermarkets, many specialty shops, cafes, pubs and restaurants and many service organisations, sporting groups, and personal interest and hobby groups.

TOWN STATISTICS

Population	est. 4,430 - ABS Data 2013
Distance from Perth (km)	193
Area (sq km)	12.6
Length of Sealed Roads (km)	61.3
Length of Unsealed Roads (km)	13.1
Number of Electors	2,611
Rateable Assessments	2,131
Total Rates Levied	\$3,179,540
Total Revenue	\$9,485,839
Number of Employees	86 (29 FTE, PTE and Casual 57)

TOURIST ATTRACTIONS

The Town of Narrogin heartily welcomes all tourists to the area. The Town has many interesting attractions that range from a wide variety of activities to scenic destinations. You can visit Dryandra Country Visitors Centre, Gnarojin Park, Railway Dam, Dryandra Woodlands, Barna Mia, Foxes Lair, Lions Lookout, Heritage Walk, Old Courthouse Museum, Skate Park, Narrogin Leisure Centre - 25m indoor heated swimming pool, wet synthetic hockey stadium, three basketball / netball stadiums, and many more.

SIGNIFICANT LOCAL EVENTS

Significant local events include the Narrogin Show, Spring Festival and Open Gardens, Art Wine and Food Trail, Central South Eisteddfod, and the annual RevHeads Weekend.

LOCAL INDUSTRIES

Local Industry is based on agricultural services, education, health and aged care services, brick-making, concrete, light engineering, car and machinery dealerships, cabinet-making and a host of professional services including all the major banks, financial and legal services and many more commercial entities.



MAYOR'S REPORT

The Town of Narrogin has progressed strongly through this financial period after completing many varied works and outstanding projects.

However, as has been over the last few years, the major focus of the organisation was the finalisation of the merger of the Town and Shire of Narrogin. This part of the process was completed late in the term with the Minister making his confirmed announcement on 29 July 2015. The following two financial year periods will now be focused on delivering this merger for the two communities.

In addition to the merger the Town has continued to develop its relationship with the Vietnamese Consular General with the prospective outcome of joint economic development for both the Narrogin Region and Vietnam. The Town is now a member of the Vietnamese Business Council and the CEO and I have attended several functions where contacts have been developed. It is hoped that in the near future mutual benefit will be achieved.

The Narrogin Link Road has progressed strongly during the period and it is expected that once completed the extension, in conjunction with the Waneri Road upgrade, the change in the heavy vehicle movements will greatly increase the safety on Clayton Road outside the Leisure Centre and the Federal and Forrest Street intersection. Although this project is not to be completed within the financial year of this report, it is expected to be completed in the 2015/16 financial year.

During the period, the Elected Members placed a continued focus on improving effective communications and the turnover of correspondence and this has been a positive result with more information being disseminated to community members. In addition to this with the launch of the Town of Narrogin Facebook page and a constantly updated Website, the Town has greatly improved its communication reach and depth. Council also commenced providing free WiFi from the Town Hall to the Mackie Park

The finalisation of the 2014/15 financial year has resulted in another strong financial result for the organisation and the Community. It is recognised that a large amount of effort by all staff

is required to facilitate a strong outcome like this and I wish to express my thanks to the Chief Executive Officer, Executive Team and all Town of Narrogin employees for their efforts through this period.

I would also like to congratulate the Elected Members for working as a very effective team with a wide range of views from the residents and ratepayers being considered whilst discussing agenda items and their implications.

We look forward to the next financial year period for the merger to occur and to continue facilitating important projects and services to the Narrogin community.

Leigh Ballard

Mayor



CHIEF EXECUTIVE OFFICER'S REPORT

I am pleased to present to elected members, residents and rate payers the 2014/15 Annual Report.

The Annual Financial Report shows that Council finished the financial year with surplus of \$2,121,685 which was achieved through the hard work and committed efforts of all staff. It is also very pleasing to note that the Reserves also received a strong cash contribution prior to the calculation of the surplus which has made the organisation much more financially stable. The rate increase for the 2014/15 period was kept to a minimum, below the Local Government Average and due to the strong position of Council the 2015/16 adopted rate was also kept down below the Local Government Average.

This financial year period has, as the Mayor has stated, been focused on the merger as one of the major key outcomes for both the Town and Shire of Narrogin. This project has absorbed a large amount of attention and effort and, as such, has impacted on other projects throughout the year.

The Town facilitated the transfer of the facilitation of the Narrogin Regional Leisure Centre to the YMCA early in the period and the YMCA has run the Centre successfully since. The Centre Manager employment changed during the period with the appointment of the new Manager being made in April 2015. There have been many positive outcomes with the YMCA having taken over the Centre. This has mostly been seen with the increase in fitness activities and school holidays programs and has resulted in increased memberships and usage of the Centre. The Centre financially finished with a surplus and these funds have been utilised to upgrade critical infrastructure and, in addition, Council's monthly subsidy payment has also been reduced by approximately 5%.

Major works were undertaken during the period on Federal Street and Fortune Street which resulted in these streets receiving a much needed upgrade not only on the road surface but also in the streetscape design, especially Fortune Street. In addition to these works there were other numerous road works performed including drainage, kerbing and extensions to the footpath network.

All business units of the Town of Narrogin have provided excellent services to the Narrogin residents and community. This includes the Narrogin Home Care, Narrogin library service, and Regulatory services including Ranger.

The Town's staffing levels have been quite strong during the period with only a normal amount of changeover occurring.

I would like to thank the Elected Members especially the Mayor for their support during the period and all staff within the organisation, particularly the Management Team who have worked diligently to bring the organisation for another excellent outcome for the Narrogin residents and ratepayers.

Aaron Cook
Chief Executive Officer

YOUR ELECTED MEMBERS

The Town of Narrogin is a corporate body consisting of nine Elected Members including a publicly elected Mayor.

The Elected Members for the Town of Narrogin, during the period of this report being the Financial Year 2013/2014 are listed below. Please be advised that should you require a comprehensive list of the Committees that each Elected Member is appointed to please contact the Administration Centre.



Mayor Leigh Ballard (Term expires 10/17)



Deputy Mayor Cr Arthur Paternoster (Term expires 10/15)



Cr Michael Kain (Term expires 10/15)



Cr Jan McKenzie (Term expires 10/17)



Cr David Russell JP (Term expires 10/15)



Cr Clive Bartron (Term expires 10/17)



Cr Paul Schutz (Term expires 10/17)



Cr Colin Ward (Term expires 10/17)

Meeting Dates: The Town of Narrogin holds its meetings on the second and fourth Tuesday in each month other than January, where no meeting is held, and December, where due to Christmas one meeting is held on the third Tuesday.

COMMUNITY STRATEGIC PLAN / CORPORATE BUSINESS PLAN OVERVIEW

Section 5.53 (e) of the Local Government Act (1995) states that in relation to the Annual Report "an overview of the Plan for the Future of the district made in accordance with section 5.56, including major initiatives that are proposed to commence or continue in the next financial year."

Achievement Score Table

1	No Action taken.
2	Further investigation some work undertaken.
3	Ongoing action and communication with relevant parties. (Status Quo)
4	Item has progressed substantially.
5	Item has progressed to completion or no further action required.

ECONOMIC DEVELOPMENT

	Strategy	Task Allocation	Timeline	SCORE
1.1	Further develop the Narrogin Business Prospectus to provide a comprehensive and informative tool that will assist in the attraction and promotion of Narrogin to new Industry and Business.	CEO	2013	5

The prospectus has been finished and is now an internal working document ready for review and reprint as required. The document has been distributed to several business and stakeholders and is utilised when promoting Narrogin and the Region.

The document is ready for updating once the merger has been performed.

1.2	Investigate developing major events for the	CEO	2014	3
	Town.			

During the period consideration was provided as to how to better allocate funding and support to events to assist and encourage new events to be facilitated and to provide assistance to new event organisers. This has been facilitated through the allocation of funding and in-kind support within the budget. However, no new major events have been

proposed within the Town during the period and, as such, focus was placed into existing events.

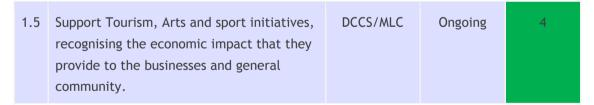


The Research Power Station is not in a position to be reinstated due to the amount of infrastructure that has been removed. However, there have been other investigations for new technology and this will continue to be worked through to its eventual outcome. Additional meetings have been held and Narrogin is still held strongly as the preferred site for a trial plant.

1.4	Promote Narrogin to the Business	CEO	Ongoing	4
	Community, State Government and the			
	general public as a strong and positive			
	economic entity.			

The Town continued during the period to promote itself within Government Departments and the Private Sector to raise the awareness of Narrogin and its surrounding area in regards to the positive potential of business and service provision.

Again positive outcomes from focus has been seen with the Department Of Local Government requesting that the Town participate in the Pilot Program for Better Practice in Local Government and being requesting external agencies to auspice funding for grants outside of the Town's control to facilitate the projects.



The Town has supported the Arts through an MOU with ARtS Narrogin and the NEXIS Gallery Committee to support and encourage an annual program of exhibitions in exchange for Town facilities at no cost.

The Town's Community Chest funding has supported two separate cultural events as well as annual events. The Town also auspiced two Gnarojin Community Garden grant applications during the period.

The Town negotiated with the YMCA to assume management of the NRLC, has administered the Talent Development Squad funding and negotiated funding for the appointment of a part time Club Development Officer with DSR in 2014/15. The Town also continued to be the administration hub for KidSport.

1.6	Investigate the refurbishment of the	DCCS/DTES	2017	3
	Narrogin Railway Station and the			
	development of a short stay parking site			
	for self-contained RV's.			
	for self-contained RV's.			

Heritage issues with this property and the liabilities of public access indicate this is a difficult site to progress. Contact has been made with Main Roads to investigate the vehicle access of the Link Road.

A RV site has been established at the Narrogin Caravan Park and discussions are being held regarding a more formal permanent site.

1.7	Investigate the refurbishment and long	DCCS/CEO/DT	2015	4
	term development of long and short term	ES		
	accommodation through the development			
	of the Narrogin Caravan Park.			

The redevelopment of the Narrogin Caravan Park has progressed strongly with many upgrades occurring during the period. The additional development of the Caravan Park has not progressed as a focus until the level of quality of the overall park was raised.

The New Managers are now in place and, as such, focus is planned to be placed on developing the plans for the future upgrades of the park in the following period.

1.8	Further investigate the development of a	CEO	2015	5
	Crematorium based in Narrogin.			

Further investigation is planned to be entered into this item through the contact to the WA Cemeteries Board as this item is recognised as being a potential strong economic driver within Narrogin and deserves additional investigation.

Contact has been made with distributers of Cremation Equipment and the WA Cemeteries Board. However, the cost of purchasing the equipment needed and constructing a building to house them with the additional operational costs makes this project very prohibitive for the number of cremations performed within a year.

1.9	Further investigate the development	CEO/DTES	2015	3
	potential of the Industrial Area			

During this period Council were advised that Landcorp we unable to continue with the development of the Industrial land due to the reduction in development funding across the State and also the continued issues of Native Title resolution.

Further discussions were held with Landcorp to establish if a greater development priority can be established over this land; however, this was not possible.

Council can continue to discuss development with larger businesses within the new parcel of land that Council have purchased with the Shire of Narrogin.

Average Score for Economic Development = 3.77/ 5 or 75.5%

COMMUNITY DEVELOPMENT/SERVICES

	Strategy	Task Allocation	Timeline	Score
2.1	Continue to expand the Town's capacity and reputation as a venue for events, sports and seminars of local and regional significance.	DCCS	2015	4

The Town has been supportive of all events and activities and through this has created a positive image. Promotion will continue to occur within the State Government and private sector to increase the awareness of Narrogin and the opportunities that exist.

One of the areas that the Town has been focused on is to promote Narrogin as a place to hold seminars and facilitate large scale meetings. It is hoped that the Town Hall facilities and John Higgins will be utilised more in this fashion in the following period.

Councils support for the three major events in Narrogin through the Community Chest and supporting events through subsidising hire fees has allowed additional functions to be held. The agreement with Art's Narrogin has also greatly assisted in this item.

2.2	Continue to develop and facilitate activities,	MLC	Ongoing	4
	engaging all age demographics, at the			
	Narrogin Regional Leisure Centre that are			
	sustainable and beneficial to the Community			
	and the Centre.			

The YMCA have in this period have taken over the facilitation of the Leisure Centre and the level of programs engaging a wide variety of demographics has greatly increased the activity at the Centre.

The Centre due to the agreement set in place, has returned a surplus in the first 12 months, which is to be spent on the Centre, and resulted in the subsidy being reduced.

2.3	Continue to support the development of the Aged Care industry, services and support in	DCCS	Ongoing	4
	Narrogin to assist in retaining aged residents within the community.			

The further development of the Aged Care industry has been advanced through the involvement of the Town in a Regional Report prepared by the WDC and changes have been made to the proposed Town Planning Scheme 3 and Strategy update.

The Town is also continuing to deliver services through Narrogin Home Care, provide support to Narrogin Cottage Homes when required and providing administrative assistance to the CAT's vehicle service.

2.4 Provide ongoing proactive support, where possible, to the Local Indigenous Noongar Community towards positive actions within the community.

The MLC has continued to work closely with the Community Arts Network WA (CANWA) to support indigenous cultural and arts projects where possible. Council allocates funds to support NAIDOC and other indigenous events.

Council has been contacted by a representative Indigenous group to establish connections. This falls in line with the desire to consider the establishment of a renewed RAP Committee. Council needs to identify and consider the resources required for this relationship to be successful to successfully administer and manage this by both groups into the future and clearly articulate boundaries/levels of assistance.

2.5 Further develop, encourage and support youth activities and initiatives within Narrogin.

MLC Ongoing 4

During this period, continued support has been provided to Youth Activities; however, due to the lack of available staff this item has not been further progressed.

Council has; however, established the relationship with the YMCA with the Leisure Centre and the YMCA has been facilitating activities during the school holidays which has been well attended and work effectively with other coordinated youth activities at the Library and facilitating coordinated Indigenous sports activities.

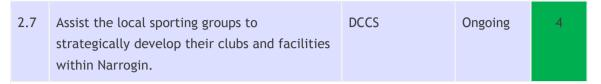
Council continues to lease the Railway Hall to the PCYC to facilitate disenfranchised youth training and Council also rent a room at the Town Hall to Avon Youth and provide a subsidised rental for the hall for their activities.

2.6 Encourage and assist local Arts Groups to facilitate the development of the arts culture in Narrogin.

MLC Ongoing 4

Arts Narrogin and the Nexis Committee continued their leased space and have been hosting many exhibitions and art and cultural events which have been aimed at a wide spectrum of the community including the indigenous population.

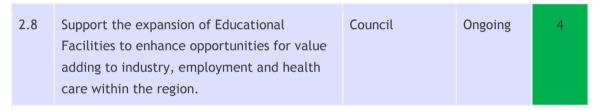
This has had a very positive effect within the community with many more cultural activities planned for the following period. It should be noted that Arts Narrogin are also involved in facilitating large scale events within Narrogin and the greater area.



The Club Development Officer position was filled and commenced work during the period and has established good networks and provided training and workshops for the clubs.

Assistance was provided to the Upper Great Southern Hockey Association regarding their Department of Sport and Recreation grant application that was successful.

The facilitation of the YMCA to administer the Leisure Centre will also greatly assist the Clubs in developing and growing through the increased professional nature of the Centre being managed and facilities being managed.



The Town has been proactive in advancing the Narrogin TAFE Facility relocation and development on the Reserve located within the Educational Precinct.

This project has advanced substantially during the period with remediation works being provided on site, surveying, and flora and fauna surveys and reports being prepared that has allowed the officer to progress with the permits required and commence pricing the installation of key headworks.

2.9	Council will continue to support and develop	MLS	Ongoing	3
	the services and facilities provided at the			
	Narrogin Regional Library to support			
	community literacy and learning strategies			
	for people of all ages; encourage community			
	engagement, facilitate opportunities for			
	lifelong learning, and support literacy			
	initiatives in the Narrogin Community and the			
	wider regional community.			

The Narrogin Library is an important service provided by the Town and will continue to be supported financially and also administratively.

The Library is again redeveloping itself within the community and is being well utilised by persons of varying culture and ages. Significant progression towards the redevelopment of

the Library has occurred and a major review by the Manager has occurred to enable rationalisation of the resources and space.

2.10 Provide support and encouragement for MLC Ongoing 4 volunteers and local service groups.

Volunteers are a very important resource within the Narrogin Community. The Town will continue to facilitate funding through FESA and politically work towards promoting and recognising the efforts of all volunteers, especially the emergency services and aged care volunteers.

Average Score for Community Development Services = 3.7 / 5 or 74%

PARKS GARDENS AND NATURAL ENVIRONMENT

	Strategy	Task Allocation	Timeline	Score
3.1	Develop a Water Management Strategy for Narrogin that includes the reuse of harvested/reclaimed water and drainage flows.	DTES	2014	4

A water management plan has not been commenced; however, discussions have been held with the Water Corporation and the Minister for Water to expand the Narrogin Treated Waste Water Irrigation System to other parks. This would increase the level of water utilised and reduce the waste water being fed into the Narrogin Creek-line by the Department of Water.

If additional funding was to be received Council would be able to utilise the water 12 months a year, rather than the summer months only, further reducing the need for the Water Corp to discharge excesses.

Further remediation works were completed during the period in regards to the Town Drainage system and its network, increasing the Towns ability to deal with high/peak rainfall events.

3.2	Investigate options to enhance and	DTES	2015	3
	redevelop the Railway dam precinct for			
	recreation and tourism.			

This matter has not been progressed; however, the diversion to the Railway dam, from Mokine Road has been re-established to increase water volume and quality in the Dam. The re-diversion has not resulted in the increased flows expected to the dam; however has greatly reduced the risk to flooding of the Narrogin Business District.

Additional works within the railway dam precinct are planned that will establish flows into the dam that is currently entering the swamp area bypassing the dam during the following period.

	entify purposes for all s and properties for use.	DTES	2016	2	
--	---	------	------	---	--

No specific action has taken place other than requesting to the State to transfer to Council the freehold of several reserves as part of the previous amalgamation process.

3.4	Investigate options for Council to reduce	CEO	Ongoing	5
	its environmental impact within its			
	operations and facilities where			
	economical to do so.			

Town of Narrogin Annual Report 2014/2015 Introduction - Page | 15 Council has progressed this matter through installing solar power on the Council administration building and the Leisure Centre which has greatly reduced the number of electricity units used. The Administration Centre in this period has produced a total of 34,486 kWh, the Leisure Centre producing in excess of 68,972kWh. This amount of power produced from the two sites is equal to CO2 production of a Small Car travelling 1,023,849 Km's or 7,506 trees planted.

The Solar Hot Water unit for the Pool and Shower's continued to work effectively and saved Council in excess of \$30,000 per annum which is an excellent outcome.

3.5	Develop management plans for Council's	DTES	2015	4
	reserves identifying their future and long			
	term use and management.			

Foxes Lair Management Plan has been completed during the period which involved consultation with key stakeholders and the public and has resulted in strong outcomes being formed and endorsed by Council.

During the period actions have been taken that were identified within the report and have significantly improved the restriction to vehicles and access points and installed infrastructure including bins and seats.

Average Score for Parks Gardens and Natural Environment = 3.6 / 5 or 72%

GOVERNANCE AND CORPORATE SERVICES

	Strategy	Task Allocation	Timeline	Score
4.1	Ensure that the Local Laws are reviewed on a regular basis as per the requirements and that the Laws are relevant to the Narrogin community.	CEO	2013/ Ongoing	3

The completion of the Local Law project continues due to time constraints; however, all local laws were reviewed and the Town is compliant in this matter.

With the merger date impending work has commenced on several Local Laws.

4.2	Ensure that the Town is proactive in the seeking of grant funding from external	CEO/DCCS	Ongoing	4
	sources to reduce the requirement of the Town and community seeking funding from			
	within.			

Several grants were received by Council during the period with one of the larger grants being the finalisation of the Country Local Government Grant spending for the period and having these acquitted to allow for the last portion of funding to be released.

Another grant received was the Club development Officer grant that employs an officer for a period of two years.

The preparation of Grants is a time consuming and complicated task. With the employment of the replacement Community Development Officer a realignment of duties has seen more time set for actively seeking and preparing grant applications for proactive activities within Narrogin.

4.3 Ensure that all Town Planning and Building DTES Ongoing applications are dealt with in a timely and appropriate manner and that the strategic direction of the Town Planning Scheme is prominent and under review.

This objective has in the most part been achieved however due to lack of resources and additional pressures within the area some applications in the Town Planning scheme 3 finalisation has been delayed.

The building and town planning applications and processing has been performed in a timely manner and meets Council and regulatory requirements.

4.4 The Strategic Community Plan and Council's CEO 2014/16/18/ other strategic integrated corporate documents are to be reviewed on a biennial basis.

Council are reviewing each of its strategic documents on a yearly basis and performing a full review every two years as per the objective.

4.5 Develop a survey that is to be conducted at a minimum of every two years to gauge the Narrogin Ratepayers and Residents identified strategic direction and the level of service provision being made by the Town of Narrogin.

This item has been delayed due to the impending merger.

With the merger now being very close to finalisation the conducting of a survey, without the ability to react to its findings closes this opportunity until the new organisation is formed and a survey can be prepared and implemented.

4.6	Prepare a marketing plan for the Town of	CEO	2014	4
	Narrogin to increase the exposure and			
	perception of Narrogin to the greater			
	community, State Government and Local			
	Councils.			

Council finalised the Narrogin Prospectus and this document has been provided to businesses and external stakeholders that have potential involvement in the Narrogin area.

Council has greatly improved its website and prepared and implemented the Town of Narrogin Facebook page. This has been very well received and is providing information out to wide sections of the community.

Average Score for Governance and Corporate Services = 3.33 / 5 or 66%

WASTE MANAGEMENT

	Strategy	Task Allocation	Timeline	Score
5.1	Investigate and developing, in partnership with neighbouring Councils, a regional waste facility.	CEO/DTES	2018	3

The remaining Councils were committed to progressing the project with the preferred site being located and negotiated with the land owners; however, the approvals and permits are being worked through by the consultant within a dedicated time frame. This is still continuing and as has been the case differing options are being constantly being investigated. It is expected, as per the required time frames, that the project will advance to a conclusion during the next period.

5.2	Investigate, develop a viable waste	CEO/DTES	2015	5
	recycling program for the Town.			

Within the period the Town of Narrogin negotiated a full domestic recycling program that was implemented in the period.

The programme was initiated through a full tender process and resulted in a local supplier being successful in providing the service. This service has now been set in place for the long term provision of recycling to the Narrogin residents.

5.3	Redevelop the Waste Management Plan for the	DTES	2014	4
	White Rd Refuse Site and investigate better			

methods of handling the current waste to maximise the life span and reduce the ongoing cost of facilitation of the Refuse site.

Council have further improved the operations of the refuse site and officers have commenced works on a Waste Management Plan; however, this has not been completed at this time. Plans have been prepared for the conversion of the site to a more transfer station style model that will remove tip face accessibility to members of the public making the site more safe and effective in operating.

5.4	Investigate the potential reuse of refuse to	CEO/DTES	2018	3
	generate power and other uses.			

This potential has been investigated through the Regional Refuse Site Committee and it is not feasible to progress this matter at this time; however, the technology is getting closer to the scale that could be used in our circumstances.

5.5	Investigate the future conversion of the	CEO/DTES	2015	4
	White Road refuse site to a transfer station.			

Council through its involvement in the Regional Waste Group have access to prepared designs for a Regional Waste Site Infrastructure. Much of the pre planning works for this advancement has already been designed and is ready for action once funding is obtained.

Average Score for Waste Management = 3.8 / 5 or 76%

INFRASTRUCTURE AND ASSET MANAGEMENT

		Strategy	Task Allocation	Timeline	Score
6.	1	Create a facility and development plan for the Narrogin Cemetery and Crematorium.	DTES	2015	4

The Niche Wall planning had progressed during the period with a revised plan being drawn and approved. This was instigated mainly due to the builders advising that the original building material would not be able to be utilised for the placement of ashes.

With this late change a new design was instigated which also saw the area of location being set for the wall to be erected. The footings have been installed with progressive works also occurring to construct the toilets.

In addition to this investigative work had been conducted into the areas for expansion to occur within the Cemetery boundaries. Clearing permits and preliminary works will be conducted in the next period along with the niche wall being constructed.

Town of Narrogin Annual Report 2014/2015 Introduction - Page | 19

6.2	Investigate the potential development of	DTES	2016	2
	Water Harvesting Retention Dams to			
	reduce the impact of heavy rains and			
	provide a source of water for sporting			
	groups and or potential industry.			

Potential sites have been discussed and identified and the plan has been commenced internally to develop a "Water Management Plan".

6.3	Redevelop and identify the Town's	DTES and Council	2014	4
	Footpath Program.			

Council have adopted a five year footpath program that is dependent on funding and resources. This plan was utilised for the identification of the paths that were installed during the period. Continued works have been identified for the following period. Council is currently well in front of the Footpath program due to the utilisation of CLGF monies.

6.4	Continue to lobby State Government for	CEO and Mayor	Ongoing	4
	the completion of the Narrogin Heavy			
	Haulage Bypass Link Road and the			
	construction of the East/West Bypass Road			
	in its entirety.			

During the previous period the Bypass Link Road \$7+ million of works were announced. The Town has worked closely with Main Roads in regards to the overall design allocation of the works to ensure that the outcomes suit the intended results and also the local residents. The Southern section has commenced construction however delays in the finalisation of the design have pushed the completion date of this section back to the next period.



Works have been set for the Fortune St and Federal St renewal; however, the Townscape Committee has been progressed to provide input into some of the variables of the works within the cosmetic infrastructure required. It is hoped that in the new period that the Committee will be able to provide guidance to Council and will set a CBD cosmetic infrastructure plan that will dictate the looks of the CBD into the future.

A Grant has been prepared which, has been successful and will enable the engagement of a Landscape Architect to prepare a revised CBD Townscape Plan within the next period.

6.6	Create a development plan for Council to	DTES/MWS	2015	3
	meet its ongoing future infrastructure			
	requirements regarding all road and			
	associated infrastructure.			

Council implemented a Five year Significant and Local Road Capitalisation Program, Footpath Program and identified its Building maintenance and upgrade requirements with the previous period.

The planning set in place is required to be updated and renewed in the future for the Town to continue meeting its obligations, requirements and to be prepared for future new grants and funding.

6.7	Create a development, heritage and	DTES/CEO	2016	3
	maintenance plan for all of Councils			
	current and future building asset			
	requirements.			

Council has received the Building and Asset Management Plan from Consultants that have identified Councils asset requirements for the next 20 years. Council also has its building maintenance plan that was produced some 18 months ago.

A development, heritage and maintenance plan has not been prepared although most of the information exists within other separate documents.

Staff are also working through an Asbestos Plan for the systematic removal of asbestos where possible and the clear identification of other known locations.

6.8	Develop the Towns Building infrastructure	DTES	2016	4
	to ensure that they are economically and			
	sustainably viable into the future and			
	provide for the needs of the Community.			

The building infrastructure has continued to be improved during the period with more Country Local Government funding being allocated to maintenance and upgrades.

6.9	To investigate the construction or	CEO	2015	3
	acquisition of Executive Housing within			
	Narrogin.			

This item has not advanced during the period due to the Executive Staff being housed within stable rental accommodation. The intent of Council to have Executive housing will increase after the merger when the existing staff depart the organisation and a new requirement will be facilitated.

The required land has been identified within the Town; however, accessing the funding has not been available and would result in a large loan being facilitated which at the current time is not supported. Council have partly resolved the matter through the long term rental of several properties.

Average Score for Infrastructure and Asset Management = 3.4 / 5 or 69%

LONGER TERM STRATEGIES

	Strategy	Task Allocation	Timeline	Score
7.1	Continue to lobby for the development of a University Campus in Narrogin.	CEO / Mayor	2022	3

Council have continued to proactively lobby for the development of a Narrogin University; however, in a differing arrangement to the previous University Committee format proposed. CY O'Connor TAFE currently offer some university courses in Narrogin and it is hoped that this will be greatly expanded in the near future with a partnership that is about to commence. Council will continue to lobby for this outcome and support Cy O'Connor in this outcome.

7.2	Development of a Tourism icon within	CEO	2022	3
	Narrogin that will assist in drawing			
	additional tourists into Narrogin and			
	distinguish Narrogin from surrounding			
	Councils.			

Currently Council is unable to afford to spend time developing this objective of a Tourist Icon. Support has continued to be provided to the Dryandra Country Visitors Centre and more focus has been placed on existing events to increase tourist attraction and population retention. The Townscape Committee will be looking into a tourism icon; however, have progressed the return of the PM 706 Steam Train and the Mural Art Project.

7.3	Continue to support and investigate	CEO/DTES	2022	3
	development options for the Narrogin			
	Airport and facilities.			

The Town have worked in partnership with the Shire of Narrogin regarding the development of the Narrogin Airstrip Master Plan and facilities. The negotiation for the purchase of the additional portion of land has occurred and has been finalised.

Interest was also presented by an external agency in regards to establishing a training centre at the Airport. This is continuing to be progressed.

7.4 Support the regional development of a Agri Business Precinct

Council

Ongoing

3

Council have identified that this is a future development potential for the Narrogin Area and focus has been placed on this potential development.

Meetings have been held with various Departmental representatives and the Wheatbelt Development Commission.

7.5 Promote Narrogin as a potential location for Council large to major Industry to establish or relocate and develop their business.

Ongoing

3

The Town and Shire have both been actively promoting the remaining industrial blocks and the Landcorp expansion area that will be due for release in 2014. The future Industrial area was jointly purchased by both Councils to ensure that the future industrial expansion is protected and provide an area for larger industry.

Additional works to establish Narrogin as a centre to relocate to or establish within has been progressed with the WDC documentation and Growth Plans etc.

The potential Mallee Power Plant, as discussed previously, has the potential to provide the power for the industry promoted in this item and is seen as being a potential instigator for this development.

7.6 Promote the long term development of existing and future businesses within the CBD.

Council

Ongoing

4

Council recognises that with industrial and commercial development brings more employment, more housing requirements and more economic generation through local businesses. The Town of Narrogin has limited ability to support existing and future businesses within the CBD due to the commercial nature of the industry. However, changes to the Town Planning Scheme and Strategy have been implemented to try to assist further development. Council have also taken a stance on Home based businesses and Council are also seeking to actively promote the development industrial area.

Council has also commenced the engagement with large Commercial entities regarding CBD development and rationalisation and we have also worked with trying to assist businesses looking to establish in Narrogin.

Average Score for Longer Term Strategies = 3.16/5 or 63.33%

Total Average Score for the Town of Narrogin overall Strategic Key Performance Indicators: = 3.53/5 or 70.74%

STATUTORY STATEMENTS

NATIONAL COMPETITION POLICY

Local Governments are required to report their progress in implementing National Competition Policy in their annual report. There are a number of specific requirements placed on local government in the areas of competitive neutrality, legislation review and structural reform.

COMPETITIVE NEUTRALITY

The principle of competitive neutrality is that government businesses should not enjoy a competitive advantage or disadvantage, simply as a result of their public sector ownership.

Competitive Neutrality should apply to all significant business activities which generate a user-pays income of over \$200,000 per annum unless it can be shown it is in the public interest.

A public benefit test is used to determine if competitive neutrality is in the public interest. This involves assessing the benefits of implementing competitive neutrality against the costs. If the benefits exceed the costs, competitive neutrality should be implemented.

There were no significant changes to business operations or additional services in 2012/13, operated by the Town of Narrogin that would fall into the above categories.

LEGISLATIVE REVIEW

All Local Governments are required to assess which of their local laws might impact on competition and conduct a review of each to determine how any restrictive practices might be overcome. The annual report is to include a statement of which local laws have been reviewed the conclusions of those reviews and a forward strategy for all local laws still to be reviewed.

All of the Town Local Laws were reviewed within this period and Council adopted an action plan on progressing these matters.

STRUCTURAL REFORM

The Town and Shire of Narrogin significantly advanced the merger, by boundary change, during the period after the Shire of Cuballing poll that saw them be removed from the process.

Several key, long-standing points were required to be negotiated to finalise the process and advance into the following period with purpose and commitment to the final resolution. The following period has resulted in the Councils performing public consultation prior to making their final consideration to write to the Local Government Advisory Board advising of the Council's final decisions.

DISABILITY ACCESS AND INCLUSION PLAN (DAIP) REPORT

Outcome 1: People with disabilities have the same opportunities as the other people to access council services and events organised or sponsored by Council.

Council venues are accessible for people with disabilities and Council encourages access and inclusion for community/commercial events.

Town of Narrogin Annual Report 2014/2015 Introduction - Page | 24 **Outcome 2:** People with disabilities have the same opportunities as other people to access Council buildings and any other Council facilities.

The Town has continued upgrading of its footpath network to allow better access in the Narrogin CBD and undertaken capital works to improve road curbing and also pedestrian islands on Clayton Road which is a Heavy Haulage route. The Town Hall upgrade was finalised in the period with the public toilets and walkway now on one level with a dedicated Disabled Toilet. The Council has ensured there are more toilets and accessible basins within this facility for the public's use.

Outcome 3: People with disabilities receive information from Council in a format that will enable them to access the information, as readily as other people are able to access it.

The Town has the ability to provide access to information in differing formats should it be requested.

Outcome 4: People with disabilities receive the same level and quality of service from the staff of the Council as other people receive from the staff of Council.

Disability awareness training has been implemented to staff at the Leisure Centre and Home Care and Administrative Customer Service Staff. Staff have the tools to be able to provide information in other methods or formats as persons with disabilities may require

Outcome 5: People with disabilities have the same opportunities as other people to make complaints to Council.

The Town continues to make several options available to the community to make complaints and these options accommodate persons with disabilities. For example a person can phone in a complaint, email, write in, present at the front counter or have another person present their complaint on their behalf.

Outcome 6: People with disabilities have the same opportunities as other people to participate in any public consultation held by Council.

The Town continues to advertise and promote its public consultation initiatives within the community through the print media, its Website, Facebook page and notice boards but will send email notifications to persons who request it and in required formats if requested. Accessible venues are chosen for consultations.

Outcome 7: People with disabilities have the same opportunities as other people to be employed at the Town of Narrogin.

The Town of Narrogin recruits staff according to specified selection criteria to appoint persons with appropriate skills, knowledge, and experience. If modifications were required to make its workplace more accessible to a person with a disability who demonstrated the appropriate skills and knowledge set, Council would undertake office modifications where possible to employ that job candidate.

FREEDOM OF INFORMATION ACT 1992

This information statement is published in accordance with section 96 of the *Freedom of Information Act 1992*.

1. Structure and Functions of Council

Establishment

The Town of Narrogin is established under the *Local Government Act 1995*, and has the responsibility for the administration of this Act with the District. Other major legislation which creates a duty or an authority for Council to act includes but is not limited to:

- Health Act 1911
- Town Planning & Development Act 1928
- Bush Fires Act 1954
- Dog Act 1976
- Cat Act 2011
- Cemeteries Act 1986

Council

Council's affairs are managed by eight people with one vacant position elected from and by the community, who act in a voluntary capacity, and represent all sections of the community. The Council acts as a community board, establishing policies and making decisions within the requirements of the Local Government Act on a wide range of issues affecting the community, and in keeping with the legislative requirement to:

- Determine policies to be applied by Council exercising its discretionary powers.
- Determine the type, range and scope of projects to be undertaken by Council.
- Develop comprehensive management plans, budgets, financial controls and performance objectives and indicators for the operations of Council.

The Council makes decisions which direct and/or determine its activities and functions. Such decisions include the approval of works and services to be undertaken, and the allocation of resources to works and services.

Decisions are also made to determine whether or not approvals are to be granted for applications for residential and commercial development.

Ordinary meetings of Council are held on the second and fourth Tuesday of every month excluding in December and January at 7.30pm. All members of the public are welcome to attend.

Personal Involvement

Elected members are involved with many organisations within the community, and are also active in representing The Town of Narrogin at a regional or state level. Council's nominations to other organisations include:

Town of Narrogin Annual Report 2014/2015 Introduction - Page | 26

- Central Zone of WALGA
- Airport Committee
- Local Emergency Management Committee
- Safe Town and Roadwise
- Townscape Committee

Standing Committees

At present there is one standing Committee of Council: Audit Committee.

Occasional Committees

Council utilises occasional Committees as and when required.

Agendas

To ensure that all items are included in the Agenda for council meetings, it is requested that items for consideration be submitted to the Chief Executive Officer at least six days prior to Council meeting, as agendas are prepared for members and are distributed 5 days prior to the meeting. This permits each item to be researched if necessary, and be presented to Council with a recommendation for decision, if appropriate.

Copies of the Agenda are available prior to the meeting in accordance with the *Local Government Act 1995*. Please note that all Minutes are subject to confirmation by Council.

Complaints

Complaints received by Council have been recorded and actioned in a timely manner.

Delegated Authority

Under the Local Government Act 1995, Council is able to delegate many powers to either committees or to the Chief Executive Officer. The CEO may then further delegate the duty or responsibility to perform a task. Delegations are recorded in a Register, and are reviewed by Council annually.

2. Services to the Community

Council provides an extensive variety of services for the community under a wide range of legislation. Services provided include:

- Building control
- Cemeteries
- Citizenship ceremonies
- Crossovers
- Dog and cat control
- Drainage
- Environmental health
- Fire prevention

- Library services
- Litter bins
- Parks and reserves
- Planning controls
- Playground equipment
- Public buildings for hire
- Public toilets

- Recreation/sport facilities
- Recycling
- Roads, footpaths and kerbs
- Rubbish collection
- Storm water drainage
- Street lighting

- Street sweeping
- Street tree maintenance/planting
- Swimming Pool
- Traffic control works

3. Access to Council Documents

The following documents are available for inspection at the Council Offices free of charge. Copies of the documents can be made available, although some will incur a charge to cover the cost of photocopying. The Local Government Act 1995 does stipulate minimum requirements for documents to be made available for public inspection, and these include:

- Minutes and agendas of Council and Committee meetings
- General Policy Manual
- Annual Budgets
- Annual Report
- Annual Financial Statements
- Monthly Financial Statements
- Council Local Laws (formerly known as by-laws)
- Town Planning Scheme
- Electoral Rolls
- Financial Interest Register- Primary and Annual Returns and Declarations

Requests for other information will be considered in accordance with the requirements of the *Freedom of Information Act 1992* and the *Local Government Act 1995*. Under the *Freedom of Information Act 1992*, an application fee and search fee must be submitted with the completed request form, unless the information is of a personal nature, or an exemption is granted.

Please contact the Town of Narrogin Administration Centre at the following address if you have a query regarding any of the above Freedom of Information Statement or if you would simply like more information:

Town of Narrogin 89 Earl Street (PO Box 188) NARROGIN WA 6312

Tel: (08) 9881 1944 Fax: (08) 9881 3092

Email: enquiries@narrogin.wa.gov.au

STATE RECORDS ACT 2000

The State Records Act 2000 requires that the Town maintains and disposes of all records in the prescribed manner. The State Records Act 2000 also required all local authorities to produce a Recordkeeping Plan to be endorsed by the State Records Commission.

Principle 6 - Compliance of the State Records Commission Standard 2 requires that government organisations ensure their employees comply with the Recordkeeping Plan and include within its Annual Report a section that addresses points 1-4 of the Principle.

Specifically the Recordkeeping Plan is to provide evidence to cite that:

1. The efficiency and effectiveness of the organisation's recordkeeping systems is evaluated not less than once in every 5 years.

The Town is reviewing its records keeping methods on a continual basis after implementing new procedures.

2. The organisation conducts a recordkeeping training program.

The Town has performed this on several occasions for management and staff who deal with records.

3. The efficiency and effectiveness of the recordkeeping training program is reviewed from time to time.

The record keeping procedures are under constant review after new procedures have been implemented.

4. The organisation's induction program addresses employee roles and responsibilities in regard to their compliance with the organisation's recordkeeping plan.

The induction program for new staff includes an overview of the responsibilities regarding records management.

EMPLOYEES OF REMUNERATION

Set out below, in bands of \$10,000, is the number of employees of the Town entitled to an annual salary of \$100,000 or more.

Salary Range	2014/15	2013/14
\$110,001 - \$120,000		1
\$120,001 - \$130,000	2	1
\$150,001 - \$160,000	1	
\$160,001 - \$170,000		1

REGISTER OF COMPLAINTS

There were no complaints that resulted in action against Councillors under section 5.121 of the Local Government Act 1995.

ACRONYMS USED WITHIN THIS DOCUMENT

CBD Central Business District

CEO Chief Executive Officer

DCCS Director of Corporate and Community Services

DSR Department of Sport and Recreation

DTES Director of Technical and Environmental Services

MLC Manager of Leisure and Culture

MLS Manager of Library Services

MOU Memorandum of Understanding

MWS Manager of Works and Services

NRLC Narrogin Regional Leisure Centre

RAP Reconciliation Action Plan

WDC Wheatbelt Development Commission

TOWN OF NARROGIN

FINANCIAL REPORT

FOR THE YEAR ENDED 30TH JUNE 2015

TABLE OF CONTENTS

Statement by Chief Executive Officer	2
Statement of Comprehensive Income by Nature or Type	3
Statement of Comprehensive Income by Program	4
Statement of Financial Position	5
Statement of Changes in Equity	6
Statement of Cash Flows	7
Rate Setting Statement	8
Notes to and Forming Part of the Financial Report	9-54
Independent Audit Report	55-56
Supplementary Ratio Information	57
Principal place of business: 89 Earl Street NARROGIN WA 6312	

TOWN OF NARROGIN FINANCIAL REPORT FOR THE YEAR ENDED 30TH JUNE 2015

LOCAL GOVERNMENT ACT 1995 LOCAL GOVERNMENT (FINANCIAL MANAGEMENT) REGULATIONS 1996

STATEMENT BY CHIEF EXECUTIVE OFFICER

The attached financial report of the Town being the annual financial report and other information for the financial year ended 30 June 2015 are in my opinion properly drawn up to present fairly the financial position of the Town at 30th June 2015 and the results of the operations for the financial year then ended in accordance with the Australian Accounting Standards and comply with the provisions of the Local Government Act 1995 and the regulations under that Act.

Signed as authorisation of issue on the 23 day of September 2015

Aaron Cook

Chief Executive Officer

TOWN OF NARROGIN STATEMENT OF COMPREHENSIVE INCOME BY NATURE OR TYPE FOR THE YEAR ENDED 30TH JUNE 2015

	NOTE	2015 \$	2015 Budget \$	2014 \$
Revenue Rates Operating grants, subsidies and	22	3,232,547	3,184,313	3,023,455
contributions Fees and charges Service charges	28 27 24	4,435,908 1,672,461 0	2,861,468 1,380,518 0	2,976,532 2,029,313 0
Interest earnings Other revenue	2(a) -	158,578 141,824 9,641,318	96,300 105,000 7,627,599	97,861 356,907 8,484,068
Expenses Employee costs Materials and contracts		(3,656,327) (2,128,793)	(3,724,891) (3,115,875)	(4,007,179) (2,015,797)
Utility charges Depreciation on non-current assets Interest expenses Insurance expenses Other expenditure	2(a) 2(a)	(655,568) (1,220,768) (53,766) (196,956) (291,326) (8,203,504)	(738,110) (1,324,892) (50,796) (194,494) (267,030) (9,416,088)	(696,925) (1,162,431) (62,923) (195,654) (229,240) (8,370,149)
Non-operating grants, subsidies and contributions Profit on asset disposals	28 20	1,437,814 743,119 1,092	(1,788,489) 217,194 19,340	113,919 469,901 6,570
Loss on asset disposals Net result	20 _	(60,340) 2,121,685	(40,686) (1,592,641)	(102,610) 487,780
Other comprehensive income				
Changes on revaluation of non-current assets	12	17,420,698	0	17,500
Total other comprehensive income	-	17,420,698	0	17,500
Total comprehensive income	-	19,542,383	(1,592,641)	505,280

TOWN OF NARROGIN STATEMENT OF COMPREHENSIVE INCOME BY PROGRAM FOR THE YEAR ENDED 30TH JUNE 2015

	NOTE	2015 \$	2015 Budget \$	2014 \$
Revenue	2(a)		•	
Governance		737,569	6,200	212,216
General purpose funding		5,357,860	4,571,126	3,762,890
Law, order, public safety Health		27,076 6,645	30,700 8,750	15,205 4,389
Education and welfare		1,496,330	1,447,107	1,347,772
Housing		7,700	7,800	7,091
Community amenities		946,835	878,745	724,957
Recreation and culture		416,399	300,253	1,063,926
Transport		173,506	100,000	56,556
Economic services		271,064	210,277	1,194,563
Other property and services	_	200,333 9,641,317	66,641 7,627,599	94,502 8,484,067
		9,041,317	7,027,599	0,404,007
Expenses	2(a)	(000 440)	(057.040)	(004 044)
Governance General purpose funding		(936,116) (168,080)	(957,343) (167,592)	(894,244)
Law, order, public safety		(261,858)	(228,378)	(182,996) (257,353)
Health		(89,452)	(97,655)	(97,878)
Education and welfare		(1,244,604)	(1,527,205)	(1,379,859)
Housing		Ó	0	(27,812)
Community amenities		(1,048,454)	(1,083,881)	(879,551)
Recreation and culture		(2,400,728)	(2,751,784)	(2,885,052)
Transport		(1,222,826)	(1,443,417)	(1,019,774)
Economic services Other property and services		(596,442) (181,177)	(1,064,510) (43,527)	(614,805) (67,901)
Other property and services	_	(8,149,737)	(9,365,292)	(8,307,225)
	6 ()	(0,110,101)	(0,000,=0=)	(0,00:,==0)
Finance costs	2(a)	(0.400)	(5.005)	(7.404)
Governance		(6,123)	(5,605)	(7,491)
Recreation and culture		(35,012)	(32,853)	(37,696)
Economic services	_	(12,631) (53,766)	(12,338) (50,796)	(17,736) (62,923)
		(55,766)	(50,790)	(02,923)
Non-operating grants, subsidies and contributions		550.004		
Governance Recreation and culture		552,391 0	0 0	0 100,000
Transport		190,728	217,194	369,901
Transport	28 -	743,119	217,194	469,901
Profit/(Loss) on disposal of assets				
Profit/(Loss) on disposal of assets Governance		(11,396)	(4,434)	(39,474)
Law, order, public safety		(12,637)	(10,110)	(53,474)
Education and welfare		(11,367)	(12,793)	(8,665)
Recreation and culture		0	0	(38,834)
Transport		(16,668)	14,978	1,155
Economic services		Ó	4,340	(10,222)
Other property and services		(7,180)	(13,327)	Ó
	20	(59,248)	(21,346)	(96,040)
Net result	_	2,121,685	(1,592,641)	487,780
Other comprehensive income				
Changes on revaluation of non-current assets	12	17,420,698	0	17,500
Total other comprehensive income	_	17,420,698	0	17,500
Total comprehensive income	_	19,542,383	(1,592,641)	505,280
	=			

TOWN OF NARROGIN STATEMENT OF FINANCIAL POSITION AS AT 30TH JUNE 2015

	NOTE	2015 \$	2014 \$
CURRENT ASSETS			
Cash and cash equivalents	3	5,835,513	3,705,107
Trade and other receivables	4	970,955	939,580
TOTAL CURRENT ASSETS		6,806,468	4,644,687
NON-CURRENT ASSETS			
Other receivables	4	106,165	86,714
Inventories	5	177,273	177,273
Property, plant and equipment	6	37,304,222	37,454,120
Infrastructure	7	24,657,401	7,188,991
TOTAL NON-CURRENT ASSETS		62,245,061	44,907,098
TOTAL ASSETS		69,051,529	49,551,785
CURRENT LIABILITIES			
Trade and other payables	8	866,164	810,993
Current portion of long term borrowings	9	144,809	138,357
Provisions	10	448,020	425,540
TOTAL CURRENT LIABILITIES	.0	1,458,993	1,374,890
NON-CURRENT LIABILITIES			
Long term borrowings	9	848,656	993,465
Provisions	10	75,559	57,492
TOTAL NON-CURRENT LIABILITIES		924,215	1,050,957
TOTAL LIABILITIES		2,383,208	2,425,847
NET ASSETS		66,668,321	47,125,938
EQUITY			
Retained surplus		16,668,777	16,166,840
Reserves - cash backed	11	4,167,798	2,548,050
Revaluation surplus	12	45,831,746	28,411,048
TOTAL EQUITY		66,668,321	47,125,938

TOWN OF NARROGIN STATEMENT OF CHANGES IN EQUITY FOR THE YEAR ENDED 30TH JUNE 2015

	NOTE	RETAINED SURPLUS \$	RESERVES CASH BACKED \$	REVALUATION SURPLUS \$	TOTAL EQUITY \$
Balance as at 1 July 2013		15,524,094	2,703,016	28,393,548	46,620,658
Comprehensive income Net result		487,780	0	0	487,780
Changes on revaluation of non-current assets Total comprehensive income	12	487,780	0 0	<u>17,500</u> 17,500	17,500 505,280
Transfers from/(to) reserves		154,966	(154,966)	0	0
Balance as at 30 June 2014		16,166,840	2,548,050	28,411,048	47,125,938
Comprehensive income Net result		2,121,685	0	0	2,121,685
Changes on revaluation of non-current assets	12	0	0	17,420,698	17,420,698
Total comprehensive income		2,121,685	0	17,420,698	19,542,383
Transfers from/(to) reserves		(1,619,748)	1,619,748	0	0
Balance as at 30 June 2015		16,668,777	4,167,798	45,831,746	66,668,321

TOWN OF NARROGIN STATEMENT OF CASH FLOWS FOR THE YEAR ENDED 30TH JUNE 2015

	NOTE	2015 \$	2015 Budget	2014 \$
CASH FLOWS FROM OPERATING ACTIVITIES	3		\$	
Receipts				
Rates		3,167,738	3,196,318	3,049,433
Operating grants, subsidies and		4.455.400	0.000.000	0.057.004
contributions		4,455,102	2,886,668	2,957,631
Fees and charges Service charges		1,672,461 0	1,377,518 0	2,029,313
Interest earnings		158,578	125,254	0 97,861
Goods and services tax		215,103	452,050	0
Other revenue		141,824	105,000	356,907
	-	9,810,806	8,142,808	8,491,145
Payments		2,212,222	5,11=,000	2, 121, 112
Employee costs		(3,609,538)	(3,628,756)	(3,782,265)
Materials and contracts		(2,164,345)	(3,130,290)	(2,902,117)
Utility charges		(655,568)	(726,905)	(696,925)
Interest expenses		(51,680)	(50,796)	(60,548)
Insurance expenses		(196,956)	(194,494)	(195,654)
Goods and services tax		(220,314)	(441,950)	0
Other expenditure	-	(208,931)	(267,030)	(229,239)
Not seek many to the forest to	-	(7,107,332)	(8,440,221)	(7,866,748)
Net cash provided by (used in) operating activities	13(b)	2,703,474	(297,413)	624,397
operating activities	13(0)	2,703,474	(291,413)	024,397
CASH FLOWS FROM INVESTING ACTIVITIES				
Payments for purchase of				
property, plant & equipment		(764,304)	(1,142,002)	(1,194,496)
Payments for construction of		,	,	,
infrastructure		(596,910)	(685,239)	(715,402)
Non-operating grants,				
Subsidies and contributions		743,119	217,194	469,901
Proceeds from sale of fixed assets		183,386	228,600	179,184
Net cash provided by (used in)	-	(12.1.=22)		
investment activities		(434,709)	(1,381,447)	(1,260,813)
CACH ELONG EDOM EINANGING ACTIVITIES				
CASH FLOWS FROM FINANCING ACTIVITIES Repayment of debentures		(138,357)	(138,357)	(142,833)
Net cash provided by (used In)		(130,337)	(130,337)	(142,033)
financing activities	-	(138,357)	(138,357)	(142,833)
		(100,007)	(100,007)	(142,000)
Net increase (decrease) in cash held		2,130,408	(1,817,217)	(779,249)
Cash at beginning of year		3,705,107	3,710,676	4,484,356
Cash and cash equivalents		·		
at the end of the year	13(a)	5,835,515	1,893,459	3,705,107
	-	 _		

TOWN OF NARROGIN RATE SETTING STATEMENT FOR THE YEAR ENDED 30TH JUNE 2015

	NOTE	2015 Actual \$	2015 Budget \$	2014 Actual \$
Revenue		*	*	*
Governance		1,289,960	6,200	212,216
General purpose funding		2,125,313	1,386,813	739,435
Law, order, public safety		27,076	30,700	15,205
Health		6,645	8,750	4,389
Education and welfare		1,496,330	1,447,107	1,349,195
Housing		7,700	7,800	7,091
Community amenities		946,835	878,745	724,957
Recreation and culture		416,399	300,253	1,163,926
Transport		365,326	332,194	431,604
Economic services		271,064	214,617	1,194,563
Other property and services		200,333	66,641	94,502
Carlot property and convices		7,152,981	4,679,820	5,937,083
Expenses		(050,005)	(227.222)	(0.44, 0.00)
Governance		(953,635)	(967,382)	(941,209)
General purpose funding		(168,080)	(167,592)	(182,996)
Law, order, public safety		(274,495)	(238,488)	(257,353)
Health		(89,452)	(97,655)	(97,878)
Education and welfare		(1,255,971)	(1,539,998)	(1,389,947)
Housing Community amonities		(4.048.454)	(4.002.004)	(27,812)
Community amenities		(1,048,454)	(1,083,881)	(879,551)
Recreation and culture		(2,435,740)	(2,784,637)	(2,961,582)
Transport		(1,240,586)	(1,443,439)	(1,023,766)
Economic services		(609,073)	(1,076,848)	(642,763)
Other property and services		(188,357) (8,263,843)	(56,854) (9,456,774)	(67,901) (8,472,758)
Net result excluding rates		(1,110,862)	(4,776,954)	(2,535,675)
Adjustments for cash budget requirements:				
Non-cash expenditure and revenue	20	EO 249	24.246	06.040
(Profit)/Loss on asset disposals	20	59,248	21,346	96,040
Movement in deferred pensioner rates (non-current)	.\	(19,451)	0	(4,525)
Movement in employee benefit provisions (non-current		18,067	1 224 802	8,888
Depreciation and amortisation on assets	2(a)	1,220,768	1,324,892 0	1,162,431
Movement in Employee Entitlement Reserve Capital Expenditure and Revenue		116,303	U	159,808
Purchase of land and buildings	6(b)	(224,990)	(428,050)	(823,029)
Purchase furniture & equimpment	6(b)	(19,408)	(45,650)	(22,514)
Purchase plant & equipment	6(b)	(519,906)	(668,302)	(348,953)
Purchase roads	7(b)	(415,116)	(369,919)	(410,522)
Purchase footpaths	7(b)	(72,811)	(71,790)	(53,600)
Purchase drainage	7(b)	(44,532)	(41,500)	(53,707)
Purchase other infrastructure	7(b)	(64,451)	(202,030)	(197,573)
Proceeds from disposal of fixed assets	20	183,386	228,600	179,184
Repayment of debentures	21(a)	(138,357)	(138,357)	(142,833)
Transfers to reserves (restricted assets)	11	(2,348,590)	(199,221)	(714,174)
Transfers from reserves (restricted assets)	11	728,842	1,132,231	869,140
D Estimated surplus/(deficit) July 1 b/fwd	22(b)	1,069,912	1,055,431	878,071
Estimated surplus/(deficit) June 30 c/fwd	22(b)	1,650,599	5,040	1,069,912
Total amount raised from general rate	22(a)	(3,232,547)	(3,184,313)	(3,023,455)

This statement is to be read in conjunction with the accompanying notes.

ADD LESS

1. SUMMARY OF SIGNIFICANT ACCOUNTING POLICIES

(a) Basis of Preparation

The financial report comprises general purpose financial statements which have been prepared in accordance with Australian Accounting Standards (as they apply to local governments and not-for-profit entities), Australian Accounting Interpretations, other authoritative pronouncements of the Australian Accounting Standards Board, the Local Government Act 1995 and accompanying regulations. Material accounting policies which have been adopted in the preparation of this financial report are presented below and have been consistently applied unless stated otherwise.

Except for cash flow and rate setting information, the report has been prepared on the accrual basis and is based on historical costs, modified, where applicable, by the measurement at fair value of selected non-current assets, financial assets and liabilities.

Critical accounting estimates

The preparation of a financial report in conformity with Australian Accounting Standards requires management to make judgements, estimates and assumptions that effect the application of policies and reported amounts of assets and liabilities, income and expenses.

The estimates and associated assumptions are based on historical experience and various other factors that are believed to be reasonable under the circumstances; the results of which form the basis of making the judgements about carrying values of assets and liabilities that are not readily apparent from other sources. Actual results may differ from these estimates.

The local government reporting entity

All Funds through which the Town controls resources to carry on its functions have been included in the financial statements forming part of this financial report.

In the process of reporting on the local government as a single unit, all transactions and balances between those Funds (for example, loans and transfers between Funds) have been eliminated.

All monies held in the Trust Fund are excluded from the financial statements. A separate statement of those monies appears at Note 19 to these financial statements.

(b) Goods and Services Tax (GST)

Revenues, expenses and assets are recognised net of the amount of GST, except where the amount of GST incurred is not recoverable from the Australian Taxation Office (ATO).

Receivables and payables are stated inclusive of GST receivable or payable.

The net amount of GST recoverable from, or payable to, the ATO is included with receivables or payables in the statement of financial position.

Cash flows are presented on a gross basis. The GST components of cash flows arising from investing or financing activities which are recoverable from, or payable to, the ATO are presented as operating cash flows.

(c) Cash and Cash Equivalents

Cash and cash equivalents include cash on hand, cash at bank, deposits available on demand with banks and other short term highly liquid investments that are readily convertible to known amounts of cash and which are subject to an insignificant risk of changes in value and bank overdrafts.

Bank overdrafts are reported as short term borrowings in current liabilities in the statement of financial position.

1. SUMMARY OF SIGNIFICANT ACCOUNTING POLICIES (Continued)

(d) Trade and Other Receivables

Trade and other receivables include amounts due from ratepayers for unpaid rates and service charges and other amounts due from third parties for goods sold and services performed in the ordinary course of business.

Receivables expected to be collected within 12 months of the end of the reporting period are classified as current assets. All other receivables are classified as non-current assets.

Collectability of trade and other receivables is reviewed on an ongoing basis. Debts that are known to be uncollectible are written off when identified. An allowance for doubtful debts is raised when there is objective evidence that they will not be collectible.

(e) Inventories

General

Inventories are measured at the lower of cost and net realisable value.

Net realisable value is the estimated selling price in the ordinary course of business less the estimated costs of completion and the estimated costs necessary to make the sale.

Land held for sale

Land held for development and sale is valued at the lower of cost and net realisable value. Cost includes the cost of acquisition, development, borrowing costs and holding costs until completion of development. Finance costs and holding charges incurred after development is completed are expensed.

Gains and losses are recognised in profit or loss at the time of signing an unconditional contract of sale if significant risks and rewards, and effective control over the land, are passed on to the buyer at this point.

Land held for sale is classified as current except where it is held as non-current based on the Council's intentions to release for sale.

(f) Fixed Assets

Each class of fixed assets within either property, plant and equipment or infrastructure, is carried at cost or fair value as indicated less, where applicable, any accumulated depreciation and impairment losses.

Mandatory requirement to revalue non-current assets

Effective from 1 July 2012, the Local Government (Financial Management) Regulations were amended and the measurement of non-current assets at Fair Value became mandatory.

The amendments allow for a phasing in of fair value in relation to fixed assets over three years as follows:

- (a) for the financial year ending on 30 June 2013, the fair value of all of the assets of the local government that are plant and equipment; and
- (b) for the financial year ending on 30 June 2014, the fair value of all of the assets of the local government -
 - (i) that are plant and equipment; and
 - (ii) that are -
 - (I) land and buildings; or-
 - (II) Infrastructure;

and

(c) for a financial year ending on or after 30 June 2015, the fair value of all of the assets of the local government.

Thereafter, in accordance with the regulations, each asset class must be revalued at least every 3 years.

In 2013, the Town commenced the process of adopting Fair Value in accordance with the Regulations.

Relevant disclosures, in accordance with the requirements of Australian Accounting Standards, have been made in the financial report as necessary.

1. SUMMARY OF SIGNIFICANT ACCOUNTING POLICIES (Continued)

(f) Fixed Assets (Continued)

Land under control

In accordance with Local Government (Financial Management) Regulation 16(a), the Town was required to include as an asset (by 30 June 2013), Crown Land operated by the local government as a golf course, showground, racecourse or other sporting or recreational facility of State or Regional significance.

Upon initial recognition, these assets were recorded at cost in accordance with AASB 116. They were then classified as Land and revalued along with other land in accordance with the other policies detailed in this Note.

Initial recognition and measurement between mandatory revaluation dates

All assets are initially recognised at cost and subsequently revalued in accordance with the mandatory measurement framework detailed above.

In relation to this initial measurement, cost is determined as the fair value of the assets given as consideration plus costs incidental to the acquisition. For assets acquired at no cost or for nominal consideration, cost is determined as fair value at the date of acquisition. The cost of non-current assets constructed by the Town includes the cost of all materials used in construction, direct labour on the project and an appropriate proportion of variable and fixed overheads.

Individual assets acquired between initial recognition and the next revaluation of the asset class in accordance with the mandatory measurement framework detailed above, are carried at cost less accumulated depreciation as management believes this approximates fair value. They will be subject to subsequent revaluation at the next anniversary date in accordance with the mandatory measurement framework detailed above.

Revaluation

Increases in the carrying amount arising on revaluation of assets are credited to a revaluation surplus in equity. Decreases that offset previous increases of the same asset are recognised against revaluation surplus directly in equity. All other decreases are recognised in profit or loss.

Land under roads

In Western Australia, all land under roads is Crown Land, the responsibility for managing which, is vested in the local government.

Effective as at 1 July 2008, Council elected not to recognise any value for land under roads acquired on or before 30 June 2008. This accords with the treatment available in Australian Accounting Standard AASB 1051 Land Under Roads and the fact Local Government (Financial Management) Regulation 16(a)(i) prohibits local governments from recognising such land as an asset.

In respect of land under roads acquired on or after 1 July 2008, as detailed above, Local Government (Financial Management) Regulation 16(a)(i) prohibits local governments from recognising such land as an asset.

Whilst such treatment is inconsistent with the requirements of AASB 1051, Local Government (Financial Management) Regulation 4(2) provides, in the event of such an inconsistency, the Local Government (Financial Management) Regulations prevail.

Consequently, any land under roads acquired on or after 1 July 2008 is not included as an asset of the Town.

1. SUMMARY OF SIGNIFICANT ACCOUNTING POLICIES (Continued)

(f) Fixed Assets (Continued)

Depreciation

The depreciable amount of all fixed assets including buildings but excluding freehold land, are depreciated on a straight-line basis over the individual asset's useful life from the time the asset is held ready for use. Leasehold improvements are depreciated over the shorter of either the unexpired period of the lease or the estimated useful life of the improvements.

When an item of property, plant and equipment is revalued, any accumulated depreciation at the date of the revaluation is treated in one of the following ways:

- a) Restated proportionately with the change in the gross carrying amount of the asset so that the carrying amount of the asset after revaluation equals its revalued amount; or
- b) Eliminated against the gross carrying amount of the asset and the net amount restated to the revalued amount of the asset.

Major depreciation periods used for each class of depreciable asset are:

Buildings	40 to 100 years
Furniture and equipment	4 to 10 years
Plant and equipment	5 to 15 years
Cooled reads and streets	

Sealed roads and streets

formation not depreciated pavement 50 years seal 25 years

Gravel roads

formation not depreciated pavement 50 years

Formed roads (unsealed)

formation not depreciated pavement 50 years Footpaths 20 to 40 years Water supply piping and drainage systems 75 to 100 years

The assets residual values and useful lives are reviewed, and adjusted if appropriate, at the end of each reporting period.

An asset's carrying amount is written down immediately to its recoverable amount if the asset's carrying amount is greater than its estimated recoverable amount.

Gains and losses on disposals are determined by comparing proceeds with the carrying amount. These gains and losses are included in the statement of comprehensive income in the period in which they arise.

Capitalisation threshold

Expenditure on items of equipment under \$10,000 for Building, Infrastructure and \$5,000 for all other items is not capitalised.

1. SUMMARY OF SIGNIFICANT ACCOUNTING POLICIES (Continued)

(g) Fair Value of Assets and Liabilities

When performing a revaluation, the Town uses a mix of both independent and management valuations using the following as a guide:

Fair Value is the price that the Town would receive to sell the asset or would have to pay to transfer a liability, in an orderly (i.e. unforced) transaction between independent, knowledgeable and willing market participants at the measurement date.

As fair value is a market-based measure, the closest equivalent observable market pricing information is used to determine fair value. Adjustments to market values may be made having regard to the characteristics of the specific asset or liability. The fair values of assets that are not traded in an active market are determined using one or more valuation techniques. These valuation techniques maximise, to the extent possible, the use of observable market data.

To the extent possible, market information is extracted from either the principal market for the asset or liability (i.e. the market with the greatest volume and level of activity for the asset or liability) or, in the absence of such a market, the most advantageous market available to the entity at the end of the reporting period (i.e. the market that maximises the receipts from the sale of the asset after taking into account transaction costs and transport costs).

For non-financial assets, the fair value measurement also takes into account a market participant's ability to use the asset in its highest and best use or to sell it to another market participant that would use the asset in its highest and best use.

Fair value hierarchy

AASB 13 requires the disclosure of fair value information by level of the fair value hierarchy, which categorises fair value measurement into one of three possible levels based on the lowest level that an input that is significant to the measurement can be categorised into as follows:

Level 1

Measurements based on quoted prices (unadjusted) in active markets for identical assets or liabilities that the entity can access at the measurement date.

Level 2

Measurements based on inputs other than quoted prices included in Level 1 that are observable for the asset or liability, either directly or indirectly.

Level 3

Measurements based on unobservable inputs for the asset or liability.

The fair values of assets and liabilities that are not traded in an active market are determined using one or more valuation techniques. These valuation techniques maximise, to the extent possible, the use of observable market data. If all significant inputs required to measure fair value are observable, the asset or liability is included in Level 2. If one or more significant inputs are not based on observable market data, the asset or liability is included in Level 3.

Valuation techniques

The Town selects a valuation technique that is appropriate in the circumstances and for which sufficient data is available to measure fair value. The availability of sufficient and relevant data primarily depends on the specific characteristics of the asset or liability being measured. The valuation techniques selected by the Town are consistent with one or more of the following valuation approaches:

Market approach

Valuation techniques that use prices and other relevant information generated by market transactions for identical or similar assets or liabilities.

1. SUMMARY OF SIGNIFICANT ACCOUNTING POLICIES (Continued)

(g) Fair Value of Assets and Liabilities (Continued)

Income approach

Valuation techniques that convert estimated future cash flows or income and expenses into a single discounted present value.

Cost approach

Valuation techniques that reflect the current replacement cost of an asset at its current service capacity.

Each valuation technique requires inputs that reflect the assumptions that buyers and sellers would use when pricing the asset or liability, including assumptions about risks. When selecting a valuation technique, the Town gives priority to those techniques that maximise the use of observable inputs and minimise the use of unobservable inputs. Inputs that are developed using market data (such as publicly available information on actual transactions) and reflect the assumptions that buyers and sellers would generally use when pricing the asset or liability are considered observable, whereas inputs for which market data is not available and therefore are developed using the best information available about such assumptions are considered unobservable.

As detailed above, the mandatory measurement framework imposed by the Local Government (Financial Management) Regulations requires, as a minimum, all assets carried at a revalued amount to be revalued at least every 3 years.

(h) Financial Instruments

Initial recognition and measurement

Financial assets and financial liabilities are recognised when the Town becomes a party to the contractual provisions to the instrument. For financial assets, this is equivalent to the date that the Town commits itself to either the purchase or sale of the asset (i.e. trade date accounting is adopted).

Financial instruments are initially measured at fair value plus transaction costs, except where the instrument is classified 'at fair value through profit or loss', in which case transaction costs are expensed to profit or loss immediately.

Classification and subsequent measurement

Financial instruments are subsequently measured at fair value, amortised cost using the effective interest rate method, or at cost.

Amortised cost is calculated as:

- (a) the amount in which the financial asset or financial liability is measured at initial recognition;
- (b) less principal repayments and any reduction for impairment; and
- (c) plus or minus the cumulative amortisation of the difference, if any, between the amount initially recognised and the maturity amount calculated using the effective interest rate method.

The effective interest method is used to allocate interest income or interest expense over the relevant period and is equivalent to the rate that discounts estimated future cash payments or receipts (including fees, transaction costs and other premiums or discounts) through the expected life (or when this cannot be reliably predicted, the contractual term) of the financial instrument to the net carrying amount of the financial asset or financial liability. Revisions to expected future net cash flows will necessitate an adjustment to the carrying value with a consequential recognition of an income or expense in profit or loss.

1. SUMMARY OF SIGNIFICANT ACCOUNTING POLICIES (Continued)

(h) Financial Instruments (Continued)

Classification and subsequent measurement (continued)

(i) Financial assets at fair value through profit and loss

Financial assets are classified at "fair value through profit or loss" when they are held for trading for the purpose of short-term profit taking. Such assets are subsequently measured at fair value with changes in carrying amount being included in profit or loss. Assets in this category are classified as current assets.

(ii) Loans and receivables

Loans and receivables are non-derivative financial assets with fixed or determinable payments that are not quoted in an active market and are subsequently measured at amortised cost. Gains or losses are recognised in profit or loss.

Loans and receivables are included in current assets where they are expected to mature within 12 months after the end of the reporting period.

(iii) Held-to-maturity investments

Held-to-maturity investments are non-derivative financial assets with fixed maturities and fixed or determinable payments that the Town has the positive intention and ability to hold to maturity. They are subsequently measured at amortised cost. Gains or losses are recognised in profit or loss.

Held-to-maturity investments are included in non-current assets, where they are expected to mature within 12 months after the end of the reporting period. All other investments are classified as non-current.

(iv) Available-for-sale financial assets

Available-for-sale financial assets are non-derivative financial assets that are either not suitable to be classified into other categories of financial assets due to their nature, or they are designated as such by management. They comprise investments in the equity of other entities where there is neither a fixed maturity nor fixed or determinable payments.

They are subsequently measured at fair value with changes in such fair value (i.e. gains or losses) recognised in other comprehensive income (except for impairment losses). When the financial asset is derecognised, the cumulative gain or loss pertaining to that asset previously recognised in other comprehensive income is reclassified into profit or loss.

Available-for-sale financial assets are included in current assets, where they are expected to be sold within 12 months after the end of the reporting period. All other available-for-sale financial assets are classified as non-current.

(v) Financial liabilities

Non-derivative financial liabilities (excluding financial guarantees) are subsequently measured at amortised cost. Gains or losses are recognised in profit or loss.

1. SUMMARY OF SIGNIFICANT ACCOUNTING POLICIES (Continued)

(h) Financial Instruments (Continued)

Impairment

A financial asset is deemed to be impaired if, and only if, there is objective evidence of impairment as a result of one or more events (a "loss event") having occurred, which will have an impact on the estimated future cash flows of the financial asset(s).

In the case of available-for-sale financial assets, a significant or prolonged decline in the market value of the instrument is considered a loss event. Impairment losses are recognised in profit or loss immediately. Also, any cumulative decline in fair value previously recognised in other comprehensive income is reclassified to profit or loss at this point.

In the case of financial assets carried at amortised cost, loss events may include: indications that the debtors or a group of debtors are experiencing significant financial difficulty, default or delinquency in interest or principal payments; indications that they will enter bankruptcy or other financial reorganisation; and changes in arrears or economic conditions that correlate with defaults.

For financial assets carried at amortised cost (including loans and receivables), a separate allowance account is used to reduce the carrying amount of financial assets impaired by credit losses. After having taken all possible measures of recovery, if management establishes that the carrying amount cannot be recovered by any means, at that point the written-off amounts are charged to the allowance account or the carrying amount of impaired financial assets is reduced directly if no impairment amount was previously recognised in the allowance account.

Derecognition

Financial assets are derecognised where the contractual rights to receipt of cash flows expire or the asset is transferred to another party whereby the Town no longer has any significant continual involvement in the risks and benefits associated with the asset.

Financial liabilities are derecognised where the related obligations are discharged, cancelled or expired. The difference between the carrying amount of the financial liability extinguished or transferred to another party and the fair value of the consideration paid, including the transfer of non-cash assets or liabilities assumed, is recognised in profit or loss.

(i) Impairment of Assets

In accordance with Australian Accounting Standards the Town's assets, other than inventories, are assessed at each reporting date to determine whether there is any indication they may be impaired.

Where such an indication exists, an impairment test is carried out on the asset by comparing the recoverable amount of the asset, being the higher of the asset's fair value less costs to sell and value in use, to the asset's carrying amount.

Any excess of the asset's carrying amount over its recoverable amount is recognised immediately in profit or loss, unless the asset is carried at a revalued amount in accordance with another Standard (e.g. AASB 116) whereby any impairment loss of a revalued asset is treated as a revaluation decrease in accordance with that other Standard.

For non-cash generating assets such as roads, drains, public buildings and the like, value in use is represented by the depreciated replacement cost of the asset.

(i) Trade and Other Payables

Trade and other payables represent liabilities for goods and services provided to the Town prior to the end of the financial year that are unpaid and arise when the Town becomes obliged to make future payments in respect of the purchase of these goods and services. The amounts are unsecured, are recognised as a current liability and are normally paid within 30 days of recognition.

1. SUMMARY OF SIGNIFICANT ACCOUNTING POLICIES (Continued)

(k) Employee Benefits

Short-term employee benefits

Provision is made for the Town's obligations for short-term employee benefits. Short-term employee benefits are benefits (other than termination benefits) that are expected to be settled wholly before 12 months after the end of the annual reporting period in which the employees render the related service, including wages, salaries and sick leave. Short-term employee benefits are measured at the (undiscounted) amounts expected to be paid when the obligation is settled.

The Town's obligations for short-term employee benefits such as wages, salaries and sick leave are recognised as a part of current trade and other payables in the statement of financial position. The Town's obligations for employees' annual leave and long service leave entitlements are recognised as provisions in the statement of financial position.

Other long-term employee benefits

Provision is made for employees' long service leave and annual leave entitlements not expected to be settled wholly within 12 months after the end of the annual reporting period in which the employees render the related service. Other long-term employee benefits are measured at the present value of the expected future payments to be made to employees. Expected future payments incorporate anticipated future wage and salary levels, durations of service and employee departures and are discounted at rates determined by reference to market yields at the end of the reporting period on government bonds that have maturity dates that approximate the terms of the obligations. Any remeasurements for changes in assumptions of obligations for other long-term employee benefits are recognised in profit or loss in the periods in which the changes occur.

The Town's obligations for long-term employee benefits are presented as non-current provisions in its statement of financial position, except where the Town does not have an unconditional right to defer settlement for at least 12 months after the end of the reporting period, in which case the obligations are presented as current provisions.

(I) Borrowing Costs

Borrowing costs are recognised as an expense when incurred except where they are directly attributable to the acquisition, construction or production of a qualifying asset. Where this is the case, they are capitalised as part of the cost of the particular asset until such time as the asset is substantially ready for its intended use or sale.

(m) Provisions

Provisions are recognised when the Town has a present legal or constructive obligation, as a result of past events, for which it is probable that an outflow of economic benefits will result and that outflow can be reliably measured.

Provisions are measured using the best estimate of the amounts required to settle the obligation at the end of the reporting period.

(n) Leases

Leases of fixed assets where substantially all the risks and benefits incidental to the ownership of the asset, but not legal ownership, are transferred to the Town, are classified as finance leases.

Finance leases are capitalised recording an asset and a liability at the lower amounts equal to the fair value of the leased property or the present value of the minimum lease payments, including any guaranteed residual values. Lease payments are allocated between the reduction of the lease liability and the lease interest expense for the period.

Leased assets are depreciated on a straight line basis over the shorter of their estimated useful lives or the lease term.

Lease payments for operating leases, where substantially all the risks and benefits remain with the lessor, are charged as expenses in the periods in which they are incurred.

Lease incentives under operating leases are recognised as a liability and amortised on a straight line basis over the life of the lease term.

1. SUMMARY OF SIGNIFICANT ACCOUNTING POLICIES (Continued)

(o) Investment in Associates

An associate is an entity over which the Town has significant influence. Significant influence is the power to participate in the financial operating policy decisions of that entity but is not control or joint control of those policies. Investments in associates are accounted for in the financial statements by applying the equity method of accounting, whereby the investment is initially recognised at cost and adjusted thereafter for the post-acquisition change in the Town's share of net assets of the associate. In addition, the Town's share of the profit or loss of the associate is included in the Town's profit or loss.

The carrying amount of the investment includes, where applicable, goodwill relating to the associate. Any discount on acquisition, whereby the Town's share of the net fair value of the associate exceeds the cost of investment, is recognised in profit or loss in the period in which the investment is acquired.

Profits and losses resulting from transactions between the Town and the associate are eliminated to the extent of the Town's interest in the associate.

When the Town's share of losses in an associate equals or exceeds its interest in the associate, the Town discontinues recognising its share of further losses unless it has incurred legal or constructive obligations or made payments on behalf of the associate. When the associate subsequently makes profits, the Town will resume recognising its share of those profits once its share of the profits equals the share of the losses not recognised.

(p) Interests in Joint Arrangements

Joint arrangements represent the contractual sharing of control between parties in a business venture where unanimous decisions about relevant activities are required.

Separate joint venture entities providing joint venturers with an interest to net assets are classified as a joint venture and accounted for using the equity method. Refer to note 1(o) for a description of the equity method of accounting.

Joint venture operations represent arrangements whereby joint operators maintain direct interests in each asset and exposure to each liability of the arrangement. The Town's interests in the assets, liabilities, revenue and expenses of joint operations are included in the respective line items of the financial statements. Information about the joint ventures is set out in Note 16.

(g) Rates, Grants, Donations and Other Contributions

Rates, grants, donations and other contributions are recognised as revenues when the local government obtains control over the assets comprising the contributions.

Control over assets acquired from rates is obtained at the commencement of the rating period or, where earlier, upon receipt of the rates.

Where contributions recognised as revenues during the reporting period were obtained on the condition that they be expended in a particular manner or used over a particular period, and those conditions were undischarged as at the reporting date, the nature of and amounts pertaining to those undischarged conditions are disclosed in Note 2(c). That note also discloses the amount of contributions recognised as revenues in a previous reporting period which were obtained in respect of the local government's operations for the current reporting period.

(r) Superannuation

The Town contributes to a number of Superannuation Funds on behalf of employees. All funds to which the Town contributes are defined contribution plans.

1. SUMMARY OF SIGNIFICANT ACCOUNTING POLICIES (Continued)

(s) Current and Non-Current Classification

In the determination of whether an asset or liability is current or non-current, consideration is given to the time when each asset or liability is expected to be settled. The asset or liability is classified as current if it is expected to be settled within the next 12 months, being the Town's operational cycle. In the case of liabilities where the Town does not have the unconditional right to defer settlement beyond 12 months, such as vested long service leave, the liability is classified as current even if not expected to be settled within the next 12 months. Inventories held for trading are classified as current even if not expected to be realised in the next 12 months except for land held for sale where it is held as non-current based on the Town's intentions to release for sale.

(t) Rounding Off Figures

All figures shown in this annual financial report, other than a rate in the dollar, are rounded to the nearest dollar.

(u) Comparative Figures

Where required, comparative figures have been adjusted to conform with changes in presentation for the current financial year.

When the Town applies an accounting policy retrospectively, makes a retrospective restatement or reclassifies items in its financial statement, an additional (third) statement of financial position as at the beginning of the preceding period in addition to the minimum comparative financial statements is presented.

(v) Budget Comparative Figures

Unless otherwise stated, the budget comparative figures shown in this annual financial report relate to the original budget estimate for the relevant item of disclosure.

1. SIGNIFICANT ACCOUNTING POLICIES (Continued)

(w) New Accounting Standards and Interpretations for Application in Future Periods

The AASB has issued a number of new and amended Accounting Standards and Interpretations that have mandatory application dates for future reporting periods, some of which are relevant to the Town.

Management's assessment of the new and amended pronouncements that are relevant to the Town, applicable to future reporting periods and which have not yet been adopted are set out as follows:

	Title	Issued / Compiled	Applicable ⁽¹⁾	Impact
(i)	AASB 9 Financial Instruments (incorporating AASB 2014-7 and AASB 2014-8)	December 2014	1 January 2018	Nil – The objective of this Standard is to improve and simplify the approach for classification and measurement of financial assets compared with the requirements of AASB 139. Given the nature of the financial assets of the Town, it is not anticipated the Standard will have any material effect.
(ii)	AASB 2010-7 Amendments to Australian Accounting Standards arising from AASB 9 (December 2010) [AASB 1, 3, 4, 5, 7, 101, 102, 108, 112, 118, 120, 121, 127, 128, 131, 132, 136, 137, 139, 1023 & 1038 and Interpretations 2, 5, 10, 12, 19 & 127]	September 2012	1 January 2018	Nil - The revisions embodied in this Standard give effect to the consequential changes arising from the issuance of AASB 9 which is not anticipated to have any material effect on the Town (refer (i) above).
(iii)	AASB 15 Revenue from Contracts with Customers	December 2014	1 January 2017	This Standard establishes principles for entities to apply to report useful information to users of financial statements about the nature, amount, timing and uncertainty of revenue and cash flows arising from a contract with a customer. The effect of this Standard will depend upon the nature of future transactions the Town has with those third parties it has dealings with. It may or may not be significant.

1. SIGNIFICANT ACCOUNTING POLICIES (Continued)

(w) New Accounting Standards and Interpretations for Application in Future Periods (Continued)

	Title	Issued / Compiled	Applicable ⁽¹⁾	Impact
(iv)	AASB 2013-9 Amendments to Australian Accounting Standards - Conceptual Framework, Materiality and Financial Instruments	December 2013	Refer title column	Part C of this Standard makes consequential amendments to AASB 9 and numerous other Standards and amends the permissions around certain applications relating to financial liabilities reissued at fair value.
	[Operative date: Part C Financial Instruments - 1 January 2015]			As the bulk of changes relate either to editorial or reference changes it is not expected to have a significant impact on the Town.
(v)	AASB 2014-3 Amendments to Australian Accounting Standards - Accounting for Acquisitions of Interests in Joint Operations [AASB 1 & AASB 11]	August 2014	1 January 2016	This Standard amends AASB 11: <i>Joint Arrangements</i> to require the acquirer of an interest (both initial and additional) in a joint operation in which the activity constitutes a business, as defined in AASB 3: <i>Business Combinations</i> , to apply all of the principles on business combinations accounting in AASB 3 and other Australian Accounting Standards except for those principles that conflict with the guidance in AASB 11; and disclose the information required by AASB 3 and other Australian Accounting Standards for business combinations.
				Since adoption of this Standard would impact only acquisitions of interests in joint operations on or after 1 January 2016, management believes it is impracticable at this stage to provide a reasonable estimate of such impact on the Town's financial statements.
(vi)	AASB 2014-4 Amendments to Australian Accounting Standards - Clarification of Acceptable Methods of Depreciation and Amortisation [AASB 116 & 138]	August 2014	1 January 2016	This Standard amends AASB 116 and AASB 138 to establish the principle for the basis of depreciation and amortisation as being the expected pattern of consumption of the future economic benefits of an asset. It also clarifies the use of revenue-based methods to calculate the depreciation of an asset is not appropriate nor is revenue generally an appropriate basis for measuring the consumption of the economic benefits embodied in an intangible asset.
				Given the Town curently uses the expected pattern of consumption of
	Town of Norrowin			the future economic benefits of an asset as the basis of calculation of depreciation, it is not expected to have a significant impact.

1. SIGNIFICANT ACCOUNTING POLICIES (Continued)

(w) New Accounting Standards and Interpretations for Application in Future Periods (Continued)

	Title	Issued / Compiled	Applicable ⁽¹⁾	Impact
(vii)	AASB 2014-5 Amendments to Australian Accounting Standards arising from AASB 15	December 2014	1 January 2017	Consequential changes to various Standards arising from the issuance of AASB 15.
				It will require changes to reflect the impact of AASB 15.
(viii)	AASB 2015-2 Amendments to Australian Accounting Standards – Disclosure Initiative: Amendments to AASB 101 [AASB 7, 101, 134 & 1049]	January 2015	1 January 2016	This Standard amends AASB 101 to provide clarification regarding the disclosure requirements in AASB 101. Specifically, the Standard proposes narrow-focus amendments to address some of the concerns expressed about existing presentation and disclosure requirements and to ensure entities are able to use judgement when applying a Standard in determining what information to disclose in their financial statements.
				This Standard also makes editorial and consequential amendments as a result of amendments to the Standards listed in the title column.
				It is not anticipated it will have any significant impact on disclosures.
(ix)	AASB 2015-3 Amendments to Australian Accounting Standards arising from the withdrawal of AASB 1031 Materiality	January 2015	1 July 2015	This Standard completes the withdrawal of references to AASB 1031 in all Australian Accounting Standards and Interpretations, allowing it to be completely withdrawn.
				It is not anticipated it will have a significant impact as the principles of materiality remain largely unchanged.

1. SIGNIFICANT ACCOUNTING POLICIES (Continued)

(w) New Accounting Standards and Interpretations for Application in Future Periods (Continued)

	Title	Issued / Compiled	Applicable ⁽¹⁾	Impact
(x)	AASB 2015-6 Amendments to Australian Accounting Standards - Extending Related Party Disclosures to Not-for-Profit Public	March 2015	1 July 2016	The objective of this Standard is to extend the scope of AASB 124 Related Party Disclosures to include not-for-profit sector entities.
	Sector Entities			The Standard is expected to have a significant disclosure impact on the financial report of the Town as both Elected Members and Senior
	[AASB 10, 124 & 1049]			Management will be deemed to be Key Management Personnel and resultant disclosures will be necessary.

Notes:

(x) Adoption of New and Revised Accounting Standards

During the current year, the Town adopted all of the new and revised Australian Accounting Standards and Interpretations which were compiled, became mandatory and which were applicable to its operations.

These new and revised Standards were:

AASB 2011-7

AASB 2012-3

AASB 2013-3

AASB 2013-8

AASB 2013-9 Parts A & B

Most of the Standards adopted had a minimal effect on the accounting and reporting practices of the Town as they did not have a significant impact on the accounting or reporting practices or were either not applicable, largely editorial in nature, were revisions to help ensure consistency with presentation, recognition and measurement criteria of IFRSs or related to topics not relevant to operations.

⁽¹⁾ Applicable to reporting periods commencing on or after the given date.

2.	REVENUE AND EXPENSES		2015 \$	2014 \$
(a)	Net Result		Ψ	Ψ
	The Net result includes:			
	(i) Charging as an expense:			
	Auditors remuneration - Audit of the annual financial report		28,437	18,614
	- Assistance with the finalisation of the annu	al financial report	0	5,060
	Depreciation			
	Non-specialised buildings		525,485	490,632
	Furniture & Equimpment		32,352	57,768
	Plant & Equipment		113,733	119,625
	Roads		379,247	346,357
	Footpaths		37,254	36,182
	Drainage		65,071	63,997
	Parks & Ovals		29,674	29,674
	Other Infrastructure		37,952 1,220,768	18,196 1,162,431
	Interest expenses (finance costs)		1,220,700	1,102,431
	Debentures (refer Note 21 (a))		53,766	62 023
	Dependies (refer Note 21 (a))		53,766	62,923
	(ii) Crediting as revenue:		33,700	02,323
	Significant revenue Financial Assistance Grants			
	Load Roads Grants			
	Other revenue			
	Reimbursements and recoveries		125,780	115,760
	Other		16,044	241,147
			141,824	356,907
		2015	2015	2014
		Actual	Budget	Actual
		\$	\$	\$
	Interest earnings			
	- Reserve funds	68,926	40,000	0
	- Other funds	45,563	15,000	52,466
	Other interest revenue (refer note 26)	44,089	41,300	45,395
		158,578	96,300	97,861

2. REVENUE AND EXPENSES (Continued)

(b) Statement of Objective

In order to discharge its responsibilities to the community, Council has developed a set of operational and financial objectives. These objectives have been established both on an overall basis, reflected by the Town's Community Vision, and for each of its broad activities/programs.

COMMUNITY VISION

Prosperity and growth as a regional centre.

Town operations as disclosed in these financial statements encompass the following service orientated activities/programs.

GOVERNANCE

Objective:

To provide a decision making process for the effective allocation of scarce resources.

Activities:

Includes the activities of members of council and administration support available to the council for provision of governance of the district. Other costs relate to the task of assisting elected members and electors on matters which do not concern specific Town services.

GENERAL PURPOSE FUNDING

Objective:

To collect revenue to allow for the provisions of infrastructure and services.

Activities:

Rates, general purpose government grants and interest revenue.

LAW, ORDER, PUBLIC SAFETY

Objective:

To provide services to help ensure a safer community.

Activities:

Supervision and enforcement of various local laws, fire prevention, animal control and other aspects of public safety including emergency services.

HEALTH

Objective:

To provide an operational framework for environmental and community health.

Activities:

Inspect food outlets and their control, noise control and waste disposal compliance.

EDUCATION AND WELFARE

Objective:

To provide services to the disadvantaged, the elderly, children and youth.

Activities:

Preschool and other education, children and youth services, elderly and disadvantaged, senior citizens services.

2. REVENUE AND EXPENSES (Continued)

(b) Statement of Objective (Continued)

HOUSING

Objective:

To provide housing to senior employees.

Activities:

Provision of staff housing.

COMMUNITY AMENITIES

Objective:

To provided services required by the community.

Activities:

Rubbish collection services, operation of refuse disposal site, litter control, construction and maintenance of urban storm water drains, protection of the environment and administration of town planning scheme, cemetery and public conveniences.

RECREATION AND CULTURE

Objective:

The provide recreational and cultural services to the community.

Activities:

Maintain public halls, civic centres, aquatic centre, recreational centre and various sporting facilities, Provision and maintenance of parks, gardens and playgrounds. Operation of library, museum and other cultural facilities.

TRANSPORT

Objective:

To provide safe, effective and efficient transport services to the community.

Activities:

Construct and maintenance of roads, streets, footpaths, depots parking facilities. Purchase of plant and equipment.

ECONOMIC SERVICES

Objective:

To promote the Town and its economic wellbeing.

Activities:

Tourism and area promotion including the maintenance and operation of a caravan park. Provision of rural services including weed control, and standpipes. Building Control.

OTHER PROPERTY AND SERVICES

Objective:

To monitor and control the Town's overheads operation accounts and town planning scheme.

Activities:

Private works operation, plant repair and operation costs, administration overheads, community development overheads and gross salary and wages.

2. REVENUE AND EXPENSES (Continued)

c) Conditions Over Grants/Contri	Opening Balance ⁽¹⁾	Received (2)	Expended ⁽³⁾	Closing ended (3) Balance (1) Received (2)			Closing Balance	
Grant/Contribution	Function/ Activity	1/07/13 \$	2013/14	2013/14 \$	30/06/14	2014/15 \$	Expended ⁽³⁾ 2014/15 \$	30/06/15 \$
WDC Grant for Regional Tafe	Edu & Welf	30,000	0	0	30,000	0	0	30,000
Healthy Lifestyles	Rec & Cult	202,519	0	(168,987)	33,532	0	(33,532)	0
Finding My Careers	Rec & Cult	574	0	(574)	0	0	0	0
CLGF R4R (2010/11) Local	General Pur.	484,936	0	(357,253)	127,683	0	(127,683)	0
CLGF R4R Regional NLRC1	Rec & Cult	210,258	0	(203,653)	6,605	0	(6,605)	0
CLGF R4R Regional NLRC2	Rec & Cult	48,899	0	(48,899)	0	0	0	0
CLGF R4R Regional Town Hall	Rec & Cult	339,304	0	(219,690)	119,614	0	(119,614)	0
CLGF R4R (2012/13) Local	General Pur.	0	0	0	0	552,391	0	552,391
Aged Care Hino Bus	Edu & Welf	118,802	0	0	118,802	0	(118,802)	0
Roads to Recovery	Transport	106,052	0	(106,052)	0	0	0	0
Kidsports	Rec & Cult	0	50,000	0	50,000	0	(46,788)	3,212
Regional Talent	Rec & Cult	0	18,405	0	18,405	585	0	18,990
Community Gardens	Rec & Cult	0	3,408	0	3,408	0	(1,886)	1,522
CLGF Interest	Rec & Cult	0	5,000	0	5,000	0	(5,000)	0
WDC TAFE Management	Econ Serv	0	21,695	0	21,695	0	(11,195)	10,500
WDC TAFE Land Assembly	Econ Serv	0	242,847	0	242,847	0	(125,321)	117,526
WDC TAFE Project	Econ Serv	0	0	0	0	267,000	0	267,000
Community Garden Volunteer	Rec & Cult	0	2,639	0	2,639	0	(2,639)	0
Aged Friendly Communities	Edu & Welf	0	0	0	0	10,000	0	10,000
DLG Merger Funding	Goverance	0	0	0	0	675,906	0	675,906
Total		1,541,344	343,994	(1,105,108)	780,230	1,505,882	(599,065)	1,687,047

Notes:

- (1) Grants/contributions recognised as revenue in a previous reporting period which were not expended at the close of the previous reporting period.
- (2) New grants/contributions which were recognised as revenues during the reporting period and which had not yet been fully expended in the manner specified by the contributor.
- (3) Grants/contributions which had been recognised as revenues in a previous reporting period or received in the current reporting period and which were expended in the current reporting period in the manner specified by the contributor.

	Note	2015 \$	2014 \$
3. CASH AND CASH EQUIVALENTS		•	•
Unrestricted Restricted		1,667,715 4,167,798 5,835,513	1,157,057 2,548,050 3,705,107
The following restrictions have been imposed by regulations or other externally imposed requirements:			
Refuse Site Reserve Emergency Services Reserve Aged Care Reserve J Hogg Memorial Reserve Community Assisted Transport (CAT) Reserve Building Reserve Narrogin Regional Recreation Centre Reserve Employee Entitlement Reserve Plant, Vehicle & Equipment Reserve Economic Development Reserve IT & Office Equipment Reserve Tourism & Area Promotion Reserve Unspent Grants & Contribution Reserve	11 11 11 11 11 11 11 11 11 11	329,707 12,945 723,880 82,787 8,842 281,792 109,410 326,113 342,821 142,454 20,000 100,000 1,687,047	320,663 12,590 708,326 80,530 8,299 139,750 50,000 209,808 150,854 87,000 0
3. INVESTMENTS		4,167,798	2,548,050
Financial assets at fair value through profit and loss		0	0
4. TRADE AND OTHER RECEIVABLES			
Current Rates outstanding Sundry debtors Non-current		188,107 782,848 970,955	142,749 796,831 939,580
Rates outstanding - pensioners		106,165 106,165	86,714 86,714
5. INVENTORIES			
Non-current Land held for resale - cost Cost of acquisition		177,273 177,273	177,273 177,273

	2015 \$	2014 \$
. PROPERTY, PLANT AND EQUIPMENT		
Land and buildings		
Freehold land at: - Independent valuation 2013 - level 2	2,200,000	2,200,000
- Additions after valuation - cost	30,473	2,200,000
, idulialis alto, valuation ecot	2,230,473	2,200,000
	2,230,473	2,200,000
	2,230,473	2,200,000
Non-specialised buildings at:		
- Management valuation 2013 - level 3	33,634,500	33,634,500
- Additions after valuation - cost	1,017,546	823,029
Less: accumulated depreciation	(1,016,116)	(490,632)
	33,635,930	33,966,897
	33,635,930	33,966,897
Total land and buildings	35,866,403	36,166,897
Furniture & Equimpment at:		
- Management valuation 2014 - level 2	17,500	17,500
- Additions after valuation - cost	291,644	272,236
Less accumulated depreciation	(65,036)	(32,684)
·	244,108	257,052
Plant & Equipment at:		
- Management valuation 2013 - level 2	620,984	620,984
- Additions after valuation - cost	778,636	529,533
Less accumulated depreciation	(205,909)	(120,346)
	1,193,711	1,030,171
	37,304,222	37,454,120

The fair value of property, plant and equipment is determined at least every three years in accordance with legislative requirements. Additions since the date of valuation are shown as cost, given they were acquired at arms length and any accumulated depreciation reflects the usage of service potential, it is considered the recorded written down value approximates fair value. At the end of each intervening period the valuation is reviewed and where appropriate the fair value is updated to reflect current market conditions. This process is considered to be in accordance with *Local Government (Financial Management) Regulation 17A (2)* which requires property, plant and equipment to be shown at fair value.

6 (a).

6. PROPERTY, PLANT AND EQUIPMENT (Continued)

(b) Movements in Carrying Amounts

Movement in the carrying amounts of each class of property, plant and equipment between the beginning and the end of the current financial year.

	Balance at the Beginning of the Year \$	Additions \$	(Disposals) \$	Revaluation Increments/ (Decrements)	Impairment (Losses)/ Reversals \$	Depreciation (Expense) \$	Transfers \$	Carrying Amount at the End of Year \$
Freehold land	2,200,000	30,473	0	0	0	0	0	2,230,473
Total land	2,200,000	30,473	0	0	0	0	0	2,230,473
Non-specialised buildings	33,966,897	194,517	0	0	0	(525,485)	0	33,635,929
Total buildings	33,966,897	194,517	0	0	0	(525,485)	0	33,635,929
Total land and buildings	36,166,897	224,990	0	0	0	(525,485)	0	35,866,402
Furniture & Equimpment	257,052	19,408	0	0	0	(32,352)	0	244,108
Plant & Equipment	1,030,171	519,906	(270,803)	0	0	(113,733)	28,171	1,193,712
Total property, plant and equipment	37,454,120	764,304	(270,803)	0	0	(671,570)	28,171	37,304,222

6. PROPERTY, PLANT AND EQUIPMENT (Continued)

(c) Fair Value Measurements

Asset Class	Fair Value Hierarchy	Valuation Technique	Basis of valuation	Date of last Valuation	Inputs used
Land and buildings					
Freehold land	2	Market approach using recent observable market data for similar properties / income approach using discounted cashflow methodology.	Independent Valuer	June 2013	Price per hectare / market borrowing rate
Land vested in and under the					
Non-specialised buildings	3	Improvements to land valued using cost approach and depreciated repostment cost.	Independent Valuer	June 2013	Improvements to land using construction costs and current condition (level 2), residual values and remaining useful life assessments (level 3) inputs.
Specialised buildings	2	Market approach using recent observable market data for similar properties / income approach using discounted cashflow methodology.	Independent Valuer	June 2013	Price per square metre / market borrowing rates
Furniture & Equimpment	2	Market value using recent observable market data for similar properties.	Management Valuation	June 2014	Purchase costs and current conditions (level 2).
Plant & Equipment	2	Market value using recent observable market data for similar properties.	Management Valuation	June 2013	Price per item.

Level 3 inputs are based on assumptions with regards to future values and patterns of consumption utilising current information. If the basis of these assumptions were varied, they have the potential to result in a significantly higher or lower fair value measurement.

During the period there were no changes in the valuation techniques used by the local government to determine the fair value of property, plant and equipment using either level 2 or level 3 inputs.

7 (a). INFRASTRUCTURE	2015 \$	2014 \$
Roads - Management valuation 2015 - level 2 - Management valuation Pre 2010 - Cost Less accumulated depreciation	16,380,980 0 415,116 0 16,796,096	0 11,287,000 3,684,416 (11,514,927) 3,456,489
Footpaths - Management valuation 2015 - level 2 - Management valuation Pre 2010 - Additions after valuation - cost - Cost Less accumulated depreciation	1,898,687 0 0 72,811 0 1,971,498	0 605,020 1,257,715 0 (890,151) 972,584
Drainage - Management valuation 2015 - level 2 - Management valuation Pre 2010 - Cost Less accumulated depreciation	1,773,915 0 44,532 0 1,818,447	0 2,613,310 640,255 (2,396,352) 857,213
Parks & Ovals - Management valuation 2015 - level 2 - Management valuation Pre 2010 - Cost Less accumulated depreciation	3,036,997 0 0 0 3,036,997	0 1,201,900 873,212 (947,528) 1,127,584
Other Infrastructure - Management valuation 2015 - level 2 - Management valuation Pre 2010 - Cost Less accumulated depreciation	969,912 0 64,451 0 1,034,363 24,657,401	0 84,007 915,901 (224,787) 775,121 7,188,991

The fair value of infrastructure is determined at least every three years in accordance with legislative requirements. Additions since the date of valuation are shown as cost. Given they were acquired at arms length and any accumulated depreciation reflects the usage of service potential, it is considered the recorded written down value approximates fair value. At the end of each intervening period the valuation is reviewed and, where appropriate, the fair value is updated to reflect current market conditions.

This process is considered to be in accordance with *Local Government (Financial Management)*Regulation 17A (2) which requires infrastructure to be shown at fair value.

7. INFRASTRUCTURE (Continued)

(b) Movements in Carrying Amounts

Movement in the carrying amounts of each class of infrastructure between the beginning and the end of the current financial year.

·	Balance as at the Beginning of the Year \$	Additions	(Disposals)	Revaluation Increments/ (Decrements)	Impairment (Losses)/ Reversals \$	Depreciation (Expense) \$	Transfers \$	Carrying Amount at the End of the Year
Roads	3,456,489	415,116	0	13,303,738	0	(379,247)	0	16,796,096
Footpaths	972,584	72,811	0	963,357	0	(37,254)	0	1,971,498
Drainage	857,213	44,532	0	981,773	0	(65,071)	0	1,818,447
Parks & Ovals	1,127,584	0	0	1,939,087	0	(29,674)	0	3,036,997
Other Infrastructure	775,121	64,451	0	232,743	0	(37,952)	0	1,034,363
Total infrastructure	7,188,991	596,910	0	17,420,698	0	(549,198)	0	24,657,401

The revaluation of infrastructure assets resulted in an increase on revaluation of \$17,420,698 in the net value of infrastructure.

All of this increase was credited to the revaluation surplus in the Town's equity (refer Note 12) and was recognised as Changes on Revaluation of non-current assets in the Statement of Comprehensive Income.

7. INFRASTRUCTURE (Continued)

(c) Fair Value Measurements

Asset Class	Fair Value Hierarchy	Valuation Technique	Basis of valuation	Date of last Valuation	Inputs used
Roads	2	Cost approach using depreciated replacement cost.	Independent Valuer	June 2015	Construction costs and current condition (level 2).
Footpaths	2	Cost approach using depreciated replacement cost.	Independent Valuer	June 2015	Construction costs and current condition (level 2).
Drainage	2	Cost approach using depreciated replacement cost.	Independent Valuer	June 2015	Construction costs and current condition (level 2).
Parks & Ovals	2	Cost approach using depreciated replacement cost.	Management Valuation	June 2015	Construction costs and current condition (level 2).
Other Infrastructure	2	Cost approach using depreciated replacement cost.	Management Valuation	June 2015	Construction costs and current condition (level 2).

Level 3 inputs are based on assumptions with regards to future values and patterns of consumption utilising current information. If the basis of these assumptions were varied, they have the potential to result in a significantly higher or lower fair value measurement.

During the period there were no changes in the valuation techniques used to determine the fair value of infrastructure using level 3 inputs.

	2015 \$	2014 \$
8. TRADE AND OTHER PAYABLES		
Current		
Sundry creditors	525,630	614,590
Accrued interest on debentures	4,461	2,375
Accrued salaries and wages	114,244	108,306
ATO liabilities	168,421	85,722
Other Creditors	53,408	0
	866,164	810,993
9. LONG-TERM BORROWINGS		
Current		
Secured by floating charge		
Debentures	144,809	138,357
	144,809	138,357
Non-current		
Secured by floating charge		
Debentures	848,656	993,465
Depontures	848,656	993,465
	040,030	333,403

Additional detail on borrowings is provided in Note 21.

The Town did not have any long term borrowings at the reporting date.

10. PROVISIONS

	Provision for Annual Leave \$	Provision for Long Service Leave \$	Total \$
Opening balance at 1 July 2014	270,475	155,065	425,540
Non-current provisions	0	57,492	57,492
	270,475	212,557	483,032
Additional provision	58,504	48,911	107,415
Amounts used	(38,971)	(27,897)	(66,868)
Balance at 30 June 2015	290,008	233,571	523,579
Comprises			
Current	290,008	158,012	448,020
Non-current	0	75,559	75,559
	290,008	233,571	523,579

	2015 \$	2015 Budget \$	2014 \$
11. RESERVES - CASH BACKED		•	
(a) Refuse Site Reserve			
Opening balance	320,663	320,663	240,663
Amount set aside / transfer to reserve	9,044	4,656	80,000
Amount used / transfer from reserve	329,707	(80,000)	320,663
	329,707	245,319	320,003
(b) Emergency Services Reserve			
Opening balance	12,590	12,590	12,590
Amount set aside / transfer to reserve	355	183	0
Amount used / transfer from reserve	12,945	12,773	12,590
	12,945	12,773	12,590
(c) Aged Care Reserve			
Opening balance	708,326	708,326	571,670
Amount set aside / transfer to reserve	117,052	10,284	136,656
Amount used / transfer from reserve	(101,498)	(164,000)	708,326
	723,880	554,610	700,320
(d) J Hogg Memorial Reserve			
Opening balance	80,530	80,530	80,530
Amount set aside / transfer to reserve	2,257	1,169	0
Amount used / transfer from reserve	0 707	(35,000)	0
	82,787	46,699	80,530
(e) Community Assisted Transport (CAT) Reser	ve		
Opening balance	8,299	8,299	8,615
Amount set aside / transfer to reserve	6,816	8,120	(316)
Amount used / transfer from reserve	(6,273)	(16,000)	0
	8,842	419	8,299
(f) Building Reserve			
Opening balance	139,750	139,750	10,724
Amount set aside / transfer to reserve	142,042	3,176	129,026
Amount used / transfer from reserve	0	0	0
	281,792	142,926	139,750
(g) Narrogin Regional Recreation Centre Reserv	ve		
Opening balance	50,000	50,000	0
Amount set aside / transfer to reserve	59,410	31,947	50,000
Amount used / transfer from reserve	0	0	0
	109,410	81,947	50,000
(h) Employee Entitlement Reserve			
Opening balance	209,808	209,808	50,000
Amount set aside / transfer to reserve	116,305	3,046	159,808
Amount used / transfer from reserve	0	(32,000)	0
	326,113	180,854	209,808
(i) Plant, Vehicle & Equipment Reserve			
Opening balance	150,854	150,854	78,854
Amount set aside / transfer to reserve	191,967	52,597	72,000
Amount used / transfer from reserve	0	(60,000)	0
	342,821	143,451	150,854

	2015 \$	2015 Budget \$	2014 \$
11. RESERVES - CASH BACKED (Continued)		•	
(j) Economic Development Reserve			
Opening balance	87,000	87,000	0
Amount set aside / transfer to reserve	55,454	2,715	87,000
Amount used / transfer from reserve	0	0 745	07.000
	142,454	89,715	87,000
(k) Property Development Reserve			
Opening balance	0	0	108,026
Amount set aside / transfer to reserve	0	0	0
Amount used / transfer from reserve	0	0	(108,026)
	0	0	0
(I) IT & Office Equipment Reserve			
Opening balance	0	0	0
Amount set aside / transfer to reserve	20,000	20,000	0
Amount used / transfer from reserve	0	0	0
	20,000	20,000	0
(m) Tourism & Area Promotion Reserve			
Opening balance	0	0	0
Amount set aside / transfer to reserve	100,000	50,000	0
Amount used / transfer from reserve	0	0	0
	100,000	50,000	0
(n) Unspent Grants & Contribution Reserve			
Opening balance	780,230	780,230	1,541,344
Amount set aside / transfer to reserve	1,527,888	11,328	0
Amount used / transfer from reserve	(621,071)	(745,231)	(761,114)
	1,687,047	46,327	780,230
TOTAL RESERVES	4,167,798	1,615,040	2,548,050
Total Opening balance	2,548,050	2,548,050	2,703,016
Total Amount set aside / transfer to reserve	2,348,590	199,221	714,174
Total Amount used / transfer from reserve	(728,842)	(1,132,231)	(869,140)
TOTAL RESERVES	4,167,798	1,615,040	2,548,050
		<u>-</u>	

All of the reserve accounts are supported by money held in financial institutions and match the amount shown as restricted cash in Note 3 to this financial report.

11. RESERVES - CASH BACKED (Continued)

In accordance with council resolutions in relation to each reserve account, the purpose for which the funds are set aside are as follows:

(a) Refuse Site Reserve

To fund infrastructure development and rehabilitation costs associates with the Town's tip site as well the purchase and development a regional waste facility.

(b) Emergency Services Reserve

To fund the replacement and/or purchase of emergency service plant, property and equipment.

(c) Aged Care Reserve

To support the delivery of home/aged care services within the district including the purchase of plant and equipment and the relocation of Jessie house.

(d) J Hogg Memorial Reserve

This Reserve was established from funds bequeathed to the Town by the Late Jessie Hogg. The purpose of this reserve is to fund community infrastructure development/enhancements.

(e) Community Assisted Transport (CAT) Reserve

To fund the replacement/change over of the CATS vehicle.

(f) Building Reserve

To support the acquisition, upgrade or enhancements of buildings within the district.

(g) Narrogin Regional Recreation Centre Reserve

To fund YMCA additional maintenance works as well as acquisitions, upgrades and enhancement of the building, major plant & equipment items.

(h) Employee Entitlement Reserve

To fund current and past employee's leave entitlements and redundancy payouts.

(i) Plant, Vehicle & Equipment Reserve

To support the purchase/replacement of motor vehicles, and heavy plant and equipment.

(j) Economic Development Reserve

To fund economic development projects that will benefit the district.

(k) Property Development Reserve

Account was closed during the financial year.

(I) IT & Office Equipment Reserve

To fund the purchase and upgrade of computer equipment, software and office equipment.

(m) Tourism & Area Promotion Reserve

For the purpose of tourism & district promotion activities, significant events and festivals which includes banner poles, entry statements and outdoor digital screens.

(n) Unspent Grants & Contribution Reserve

To store unspent grants and contributions. Funds can only be expended on items that have been approved by the relevant grant agreement/funding body.

All Reserve accounts, except those listed below are not expected to be used within a set period as further transfers to these reserve accounts are expected as funds are utilised.

Property Development Reserve was closed during the financial year with its remaining funds being transferred to other reserve accounts as per the budget.

12. REVALUATION SURPLUS	2015 \$	2014 \$
Revaluation surpluses have arisen on revaluation of the following classes of non-current assets:	*	*
(a) Land and buildings Opening balance Revaluation increment Revaluation decrement	28,377,225 0 0 28,377,225	28,377,225 0 0 28,377,225
(b) Furniture & Equimpment Opening balance Revaluation increment Revaluation decrement	17,500 0 0 17,500	0 17,500 0 17,500
(c) Plant & Equipment Opening balance Revaluation increment Revaluation decrement	16,323 0 0 16,323	16,323 0 0 16,323
(d) Roads Opening balance Revaluation increment Revaluation decrement	0 13,303,738 0 13,303,738	0 0 0 0
(e) Footpaths Opening balance Revaluation increment Revaluation decrement	0 963,357 0 963,357	0 0 0 0
(f) Drainage Opening balance Revaluation increment Revaluation decrement	0 981,773 0 981,773	0 0 0
(g) Parks & Ovals Opening balance Revaluation increment Revaluation decrement	0 1,939,087 0 1,939,087	0 0 0 0
(h) Other Infrastructure Opening balance Revaluation increment Revaluation decrement	0 232,743 0 232,743	0 0 0 0
TOTAL ASSET REVALUATION SURPLUS	45,831,746	28,411,048

13. NOTES TO THE STATEMENT OF CASH FLOWS

(a) Reconciliation of Cash

For the purposes of the Statement of Cash Flows, cash includes cash and cash equivalents, net of outstanding bank overdrafts. Cash at the end of the reporting period is reconciled to the related items in the Statement of Financial Position as follows:

		2015 \$	2015 Budget \$	2014 \$
	Cash and cash equivalents	5,835,513	1,893,459	3,705,107
(b)	Reconciliation of Net Cash Provided By Operating Activities to Net Result			
	Net result	2,121,685	(1,592,641)	487,780
	Non-cash flows in Net result: Depreciation (Profit)/Loss on sale of asset Asset Rounding/Revaluation Reserve Adj. Changes in assets and liabilities: (Increase)/Decrease in receivables Increase/(Decrease) in payables	1,220,768 59,248 0 (50,826) 55,171	1,324,892 21,346 0 65,209 94,975	1,162,431 96,040 1 7,077 (743,310)
	Increase/(Decrease) in provisions	40,547	6,000	84,279
	Grants contributions for the development of assets Net cash from operating activities	(743,119) 2,703,474	(217,194) (297,413)	(469,901) 624,397
(c)	Undrawn Borrowing Facilities Credit Standby Arrangements	2015 \$		2014 \$
	Bank overdraft limit Bank overdraft at balance date Credit card limit Credit card balance at balance date Total amount of credit unused	400,000 0 15,000 0 415,000		400,000 0 15,000 0 415,000
	Loan facilities			
	Loan facilities - current Loan facilities - non-current Total facilities in use at balance date	144,809 848,656 993,465		138,357 993,465 1,131,822
	Unused loan facilities at balance date	NIL		NIL

14. CONTINGENT LIABILITIES

The Town is not aware of any contingent liabilities as at 30 June 2015.

15. CAPITAL AND LEASING COMMITMENTS

(a) Operating Lease Commitments

The Town did not have any future operating lease commitments at the reporting date.

(b) Capital Expenditure Commitments

The Town did not have any future capital expenditure commitments at the reporting date.

16. JOINT VENTURE ARRANGEMENTS

The Town holds an equal share in the ownership of the Narrogin Airstrip with the Shire of Narrogin. The activities of the Narrogin Airstrip is considered by the Town to be minor in nature as there has been no financial consideration paid towards its operating costs for a number of years. Income received from the two leasees is collected by the Shire of Narrogin and is used to fund any maintenance before any additional funding is required from the Town.

The Town has an equal share in two parcels of land with the Shire of Narrogin.

- (1) Proposed industrial land development (\$177,273); and
- (2) Narrogin Airstrip land development (\$30,473).

17. TOTAL ASSETS CLASSIFIED BY FUNCTION AND ACTIVITY

	2015 \$	2014 \$
Governance	361,443	407,840
General purpose funding	736,826	754,380
Law, order, public safety	165,750	195,660
Health	900	9,000
Education and welfare	2,401,096	2,290,706
Housing	0	0
Community amenities	533,822	781,353
Recreation and culture	31,793,174	30,241,252
Transport	21,686,615	5,453,127
Economic services	3,501,998	3,522,780
Other property and services	1,855,764	2,190,580
Unallocated	6,014,141	3,705,107
	69,051,529	49,551,785

	2015	2014	2013	
18. FINANCIAL RATIOS				
Current ratio	2.34	1.99	1.51	
	0.80	1.61	1.84	
Asset sustainability ratio Debt service cover ratio	13.81	6.11	22.82	
Operating surplus ratio	0.27	0.00	0.14	
Own source revenue coverage ratio	0.63	0.62	0.71	
The above ratios are calculated as follows:				
Current ratio	current ass	sets minus restric	ted assets	
	current liabilit	ies minus liabilitie	es associated	
	wi	th restricted asse	ts	
Asset sustainability ratio	capital renewa	al and replacemen	nt expenditure	
•		preciation expens		
Debt service cover ratio	annual operating su	rplus before intere	est and depreciation	<u> </u>
	pr	incipal and intere	st	
Operating surplus ratio	operating reve	nue minus opera	ting expenses	
	own so	ource operating re	evenue	
Own source revenue coverage ratio		ource operating re		
	0	perating expense	S	

Notes:

Information relating to the **asset consumption ratio** and the **asset renewal funding ratio** can be found at Supplementary Ratio Information on Page 59 of this document.

19. TRUST FUNDS

Funds held at balance date over which the Town has no control and which are not included in the financial statements are as follows:

	Balance 1 July 2014 \$	Amounts Received \$	Amounts Paid (\$)	Balance 30 June 2015 \$	
Music Society	300	0	0	300	
Narrogin Abattoir	480	0	0	480	
Meat Inspection	1,990	0	0	1,990	
Cultural Development	4,820	0	0	4,820	
Public Open Space	49,560	0	0	49,560	
Cross Over Bond	7,050	2,200	(1,100)	8,150	
Town Hall Bond	2,075	1,925	(825)	3,175	
Other	250	0	0	250	
	66,525			68,725	

20. DISPOSALS OF ASSETS - 2014/15 FINANCIAL YEAR

The following assets were disposed of during the year.

	Net Bo	ok Value	Sale	Price	Profit	(Loss)
	Actual	Budget	Actual	Budget	Actual	Budget
	\$	\$	\$	\$	\$	\$
Plant and Equipment						
Governance						
CEO Vehicle	43,351	40,434	37,273	40,000	(6,078)	(434)
DCCS Vehicle	31,829	31,000	26,511	27,000	(5,318)	(4,000)
Law, order, public safety						
RO Vehicle	25,364	25,110	12,727	15,000	(12,637)	(10,110)
Education and welfare						
HACC Vehicle	12,285	10,913	9,091	10,000	(3,194)	(913)
CATS Vehicle (Changeover 1	21,809	21,028	13,636	16,000	(8,173)	(5,028)
CATS Vehicle (Changeover 2	0	22,852	0	16,000	0	(6,852)
Transport						
DTES Vehicle	28,465	27,522	24,575	27,500	(3,890)	(22)
WS Vehicle	25,481	0	26,573	0	1,092	0
Side Tipper	0	5,000	0	20,000	0	15,000
JD Front End Loader	31,870	0	18,000	0	(13,870)	0
Economic services						
BS Vehicle	0	22,260	0	26,600	0	4,340
Other property and services						
MF Vehicle	22,180	21,638	15,000	16,500	(7,180)	(5,138)
MLC Vehicle	0	22,189	0	14,000	0	(8,189)
	242,634	249,946	183,386	228,600	(59,248)	(21,346)

Profit	1,092	19,340
Loss	(60,340)	(40,686)
	(59,248)	(21,346)

Principal

30 June 2015

Actual \$

136,333

398,598

233,370

65,323

159,841

993,465

Budget

\$

136,333

398,598

233,370

65,323

159,841

993,465

Interest

Repayments

Budget

\$

5,605

23,134 9,719

4,877

7,461

50,796

Actual

\$

6,123

24,361

10,651

4,970

7,661

53,766

21. INFORMATION ON BORROWINGS

(a) Repayments - Debentures

	Principal	- 1		cipal	-
	1 July 2014	New Loans	Repay Actual	Budget	_
Particulars	\$	\$	\$	\$	
Governance					
125 Corporate Software & Server	178,857	0	42,524	42,524	
Recreation and culture					
121B NRLC (Sport Complex)	437,514	0	38,916	38,916	
126 Town Hall Renovations	257,837	0	24,467	24,467	
Economic services					
124 Commercial Property	88,879	0	23,556	23,556	
127 Industrial Land	168,735	0	8,894	8,894	
	1,131,822	0	138,357	138,357	

^(*) Self supporting loan financed by payments from third parties. All other loan repayments were financed by general purpose revenue.

21. INFORMATION ON BORROWINGS (Continued)

(b) New Loans

The Town did not take up any new debentures during the year ended 30 June 2015.

(c) Unspent Debentures

The Town did not have any unspent debentures as at 30 June 2015.

(d) Overdraft

The Town established an overdraft facility of up to \$400,000 to assist with short term liquidity requirements. This facility has not be used during the 2014/15 financial yearand the Town's bank overdraft at 1 July 2013 and the 30 June 2014 was \$nil.

22. RATING INFORMATION - 2014/15 FINANCIAL YEAR

(a) Rates	Rate in \$	Number of Properties	Rateable Value \$	Rate Revenue \$	Interim Rates \$	Back Rates \$	Total Revenue \$	Budget Rate Revenue	Budget Interim Rate	Budget Back Rate	Budget Total Revenue
RATE TYPE			•	·	•	•	•	\$	\$	\$	\$
General rate										-	
Gross rental value valuations	0.09718	1,682	28,256,918	2,746,007	49,732	0	2,795,739	2,745,950	1,500	0	2,747,450
Unimproved value valuations	0.75301	1	1,328	1,000	0	0	1,000	1,000	0	0	1,000
Sub-Totals		1,683	28,258,246	2,747,007	49,732	0	2,796,739	2,746,950	1,500	0	2,748,450
Minimum payment	Minimum \$										
Gross rental value valuations	972	448	3,282,044	435,456	0	0	435,456	435,456	0	0	435,456
Unimproved value valuations Sub-Totals	972	0 448	0 3,282,044	435,456	0	0	435,456	435,456	0	0	435,456
Ex-gratia rates		440	3,202,044	433,430	<u> </u>	0	3,232,195 352	433,430	o _l	0	3,183,906 407
Discounts/concessions (refer note 25) Total amount raised from general rate Specified Area Rate (refer note 23)							0 3,232,547 0				3,184,313 0
Totals Totals							3,232,547				3,184,3

22. RATING INFORMATION - 2014/15 FINANCIAL YEAR (Continued)

(b) Information on Surplus/(Deficit) Brought Forward

	2015 (30 June 2015 Carried Forward) \$	2015 (1 July 2014 Brought Forward) \$	2014 (30 June 2014 Carried Forward) \$
Surplus/(Deficit) 1 July 14 brought forward	1,650,599	1,069,912	1,069,912
Comprises:			
Cash and cash equivalents			
Unrestricted	1,667,715	1,157,057	1,157,057
Restricted	4,167,798	2,548,050	2,548,050
Receivables	400 407	440.740	440.740
Rates outstanding	188,107	142,749	142,749
Sundry debtors	782,848	796,831	796,831
<u>Less:</u> Trade and other payables			
Sundry creditors	(525,630)	(614,590)	(614,590)
Accrued interest on debentures	(4,461)	(2,375)	(2,375)
Accrued salaries and wages	(114,244)	(108,306)	(108,306)
ATO liabilities	(168,421)	(85,722)	(85,722)
Other Creditors	(53,408)	Ó	Ó
Current portion of long term borrowings	(,,	_	•
Secured by floating charge	(144,809)	(138,357)	(138,357)
Provisions	, ,	, , ,	, ,
Provision for annual leave	(290,008)	(270,475)	(270,475)
Provision for long service leave	(158,012)	(155,065)	(155,065)
Net current assets	5,347,475	3,269,797	3,269,797
<u>Less:</u>	((2 - 42 - 22)	(
Reserves - restricted cash Add:	(4,167,798)	(2,548,050)	(2,548,050)
Secured by floating charge	144,809	138,357	138,357
Employee Entitlement Reserve	326,113	209,808	209,808
Surplus/(deficit)	1,650,599	1,069,912	1,069,912

Difference

There was no difference between the surplus/(deficit) 1 July 2014 brought forward position used in the 2015 audited financial report and the surplus/(deficit) carried forward position as disclosed in the 2014 audited financial report.

23. SPECIFIED AREA RATE - 2014/15 FINANCIAL YEAR

The Town did not impose any Specified Area Rate.

24. SERVICE CHARGES - 2014/15 FINANCIAL YEAR

The Town did not impose any Service Charges.

25. DISCOUNTS, INCENTIVES, CONCESSIONS, & WRITE-OFFS - 2014/15 FINANCIAL YEAR

The Town had operated an early rate payment incentive scheme with prizes valued at \$2,000.

No rate discount scheme was offered in the 2014/15 financial year.

26. INTEREST CHARGES AND INSTALMENTS - 2014/15 FINANCIAL YEAR

	Interest Rate	Admin. Charge	Revenue \$	Budgeted Revenue
	%	\$	•	\$
Interest on unpaid rates	11.00		30,458	27,000
Interest on instalments plan	5.50		13,631	11,800
Charges on instalment plan		30.00	14,010	11,500
Pensioner deferred rate interest	2.85		0	2,500
		-	58,099	52,800

Statutory instamenet Scheme

First Instalment 4 September 2014
Second Instalment 3 November 2014
Third Instalment 5 January 2015
Fourth Instament 7 April 2015

Ad Hoc Payment Plans

Had been available to any rate payer who can demonstrate genuine financial hardship.

	2015	2014
27. FEES & CHARGES	\$	\$
Governance	2,545	5,985
General purpose funding	22,630	26,446
Law, order, public safety	16,146	18,607
Health	6,645	4,599
Education and welfare	129,479	119,888
Housing	7,700	0
Community amenities	921,332	719,257
Recreation and culture	112,307	580,580
Transport	0	0
Economic services	264,558	476,664
Other property and services	189,119	77,287
	1,672,461	2,029,313

The Town implemented a fee for the use of the Community Assisted Transport Service (CATS) vehicle of \$75.00

28. GRANT REVENUE

Grants, subsidies and contributions are included as operating revenues in the Statement of Comprehensive Income:

	2015		2014
By Nature or Type:	\$		\$
Operating grants, subsidies and contributions	4,435,908		2,976,532
Non-operating grants, subsidies and contributions	743,119		469,901
	5,179,027		3,446,433
By Program:		=	
Governance	1,287,389		49,325
General purpose funding	1,944,888		615,128
Law, order, public safety	6,145		0
Health	0		0
Education and welfare	1,366,851		1,215,399
Housing	0		7,091
Community amenities	25,503		3,850
Recreation and culture	304,092		534,931
Transport	226,959		426,457
Economic services	5,986		577,037
Other property and services	11,214		17,215
	5,179,027		3,446,433
29. EMPLOYEE NUMBERS			
The number of full-time equivalent			
employees at balance date	49	_	54
	2015	2015	2014
30. ELECTED MEMBERS REMUNERATION	\$	Budget \$	\$
The following fees, expenses and allowances were		•	
paid to council members and/or the president.			
para to obtain membero arrayor are production			
Meeting Fees	79,500	88,000	82,182
Mayor's allowance	18,500	18,500	19,208
Deputy Mayor's allowance	4,625	4,625	4,625
Travelling expenses	0	5,000	1,367
Telecommunications allowance	5,100	5,600	5,017
	107,725	121,725	112,399

31. MAJOR LAND TRANSACTIONS

The Town did not participate in any major land transactions during the 2014/15.

32. TRADING UNDERTAKINGS AND MAJOR TRADING UNDERTAKINGS

The Town did not participate in any trading undertakings or major trading undertakings during the 2014/15 financial year.

33. FINANCIAL RISK MANAGEMENT

The Town's activities expose it to a variety of financial risks including price risk, credit risk, liquidity risk and interest rate risk. The Town's overall risk management focuses on the unpredictability of financial markets and seeks to minimise potential adverse effects on the financial performance of the Town.

The Town does not engage in transactions expressed in foreign currencies and is therefore not subject to foreign currency risk.

Financial risk management is carried out by the finance area under policies approved by the Council.

The Town held the following financial instruments at balance date:

	Carrying Value		Fair V	alue
	2015	2014	2015	2014
	\$	\$	\$	\$
Financial assets				
Cash and cash equivalents	5,835,513	3,705,107	5,835,513	3,705,107
Receivables	1,077,120	1,026,294	1,077,120	1,026,294
	6,912,633	4,731,401	6,912,633	4,731,401
Financial liabilities				
Payables	866,164	810,993	866,164	810,993
Borrowings	993,465	1,131,822	993,465	1,131,822
	1,859,629	1,942,815	1,859,629	1,942,815

Fair value is determined as follows:

- Cash and cash equivalents, receivables, payables estimated to the carrying value which approximates net market value.
- Borrowings, held to maturity investments, estimated future cash flows discounted by the current market interest rates applicable to assets and liabilities with similar risk profiles.
- Financial assets at fair value through profit and loss, available for sale financial assets based on quoted market prices at the reporting date or independent valuation.

33. FINANCIAL RISK MANAGEMENT (Continued)

(a) Cash and Cash Equivalents

The Town's objective is to maximise its return on cash and investments whilst maintaining an adequate level of liquidity and preserving capital. The finance area manages the cash and investments portfolio with the assistance of independent advisers (where applicable). Council has an investment policy and the policy is subject to review by Council. An Investment Report is provided to Council on a monthly basis setting out the make-up and performance of the portfolio.

The major risk associated with investments is price risk - the risk that the capital value of investments may fluctuate due to changes in market prices, whether these changes are caused by factors specific to individual financial instruments of their issuers or factors affecting similar instruments traded in a market.

Cash and investments are also subject to interest rate risk - the risk that movements in interest rates could affect returns.

Another risk associated with cash is credit risk – the risk that a contracting entity will not complete its obligations under a financial instrument resulting in a financial loss to the Town.

The Town manages these risks by diversifying its portfolio and only investing ininvestments authorised by *Local Government (Financial Management) Regulation 19C*. Council also seeks advice from independent advisers (where considered necessary) before placing any cash and investments.

	2015 \$	2014 \$
Impact of a 1% (1) movement in interest rates on cash		
- Equity	22,343	15,840
- Statement of Comprehensive Income	22,343	15,840

Notes:

⁽¹⁾ Sensitivity percentages based on management's expectation of future possible market movements.

33. FINANCIAL RISK MANAGEMENT (Continued)

(b) Receivables

The Town's major receivables comprise rates and annual charges and user charges and fees. The major risk associated with these receivables is credit risk – the risk that the debts may not be repaid. The Town manages this risk by monitoring outstanding debt and employing debt recovery policies. It also encourages ratepayers to pay rates by the due date through incentives.

Credit risk on rates and annual charges is minimised by the ability of the Town to recover these debts as a secured charge over the land – that is, the land can be sold to recover the debt. The Town is also able to charge interest on overdue rates and annual charges at higher than market rates, which further encourages payment.

The level of outstanding receivables is reported to Council monthly and benchmarks are set and monitored for acceptable collection performance.

The Town makes suitable provision for doubtful receivables as required and carries out credit checks on most non-rate debtors.

There are no material receivables that have been subject to a re-negotiation of repayment terms.

The profile of the Town's credit risk at balance date was:

	2015	2014
Percentage of rates and annual charges		
- Current - Overdue	36% 64%	38% 62%
Percentage of other receivables		
- Current - Overdue	79% 21%	79% 21%

33. FINANCIAL RISK MANAGEMENT (Continued)

(c) Payables

Borrowings

Payables and borrowings are both subject to liquidity risk – that is the risk that insufficient funds may be on hand to meet payment obligations as and when they fall due. The Town manages this risk by monitoring its cash flow requirements and liquidity levels and maintaining an adequate cash buffer. Payment terms can be extended and overdraft facilities drawn upon if required.

The contractual undiscounted cash flows of the Town's Payables and Borrowings are set out in the Liquidity Sensitivity Table below:

<u>2015</u>	Due within 1 year \$	Due between 1 & 5 years \$	Due after 5 years \$	Total contractual cash flows \$	Carrying values \$
Payables Borrowings	866,164 190,037 1,056,201	0 669,120 669,120	0 422,085 422,085	866,164 1,281,242 2,147,406	866,164 993,465 1,859,629
<u>2014</u>					
Payables Borrowings	810,993 190,037 1,001,030	745,888 745,888	0 535,353 535,353	810,993 1,471,278 2,282,271	810,993 1,131,822 1,942,815

33. FINANCIAL RISK MANAGEMENT (Continued)

(c) Payables

Borrowings (continued)

Borrowings are also subject to interest rate risk - the risk that movements in interest rates could adversely affect funding costs. The Town manages this risk by borrowing long term and fixing the interest rate to the situation considered the most advantageous at the time of negotiation.

The following tables set out th	ne carrying am	ount, by maturity	y, of the financia	al instruments e	xposed to intere	st rate risk:		Weighted Average Effective
	<1 year \$	>1<2 years \$	>2<3 years \$	>3<4 years \$	>4<5 years \$	>5 years \$	Total \$	Interest Rate
Year ended 30 June 2015		·	·	·	·	·		
Borrowings								
Fixed rate								
Debentures Weighted everge	848,657	697,377	552,651	464,841	372,638	275,813	3,211,977	4.80%
Weighted average Effective interest rate	4.75%	4.78%	4.85%	4.85%	4.83%	4.80%		
Year ended 30 June 2014								
Borrowings								
Fixed rate								
Debentures Weighted average	993,465	848,657	697,377	552,651	464,841	372,638	3,929,629	4.78%
Weighted average Effective interest rate	4.71%	4.73%	4.75%	4.78%	4.85%	4.85%		



Anderson Munro & Wyllie

Postal Address:

HARTERED ACCOUNTANTS

Street Address: Unit 8 210 Winton Road JOONDALUP WA 6027

PO Box 229 JOONDALUP DC WA 6919 By Appointment: Level 28, AMP Tower 140 St Georges Terrace PERTH WA 6000

T: (08) 9300 0400 E: reception@amwaudit.com.au
W: www.amwaudit.com.au ABN 59 125 425 274
Liability limited by a scheme approved under Professional Standards Legislation

INDEPENDENT AUDIT REPORT TO THE ELECTORS OF THE TOWN OF NARROGIN

Scope

We have audited the financial report of Town of Narrogin for the year ended 30 June 2015. The financial report comprises the Statement by Chief Executive Officer, Statements of Comprehensive Income, Statement of Financial Position, Statement of Changes in Equity, Statement of Cash Flows, Rate Setting Statement and accompanying notes to the financial statements.

The Council is responsible for the preparation of a financial report which provides a true and fair view of the financial performance and position of the council in accordance with the Local Government Act 1995, and Regulations. This includes responsibility for the maintenance of adequate accounting records and internal controls that are designed to prevent and detect fraud and error and for accounting policies and estimates inherent to the financial report.

Audit Approach

We conducted an independent audit of the financial report in order to express an opinion on it to the electors of the Town of Narrogin . Our audit was conducted in accordance with Australian Auditing Standards to provide reasonable assurance as to whether the financial report is free of material misstatement. The nature of an audit is influenced by factors such as the use of professional judgement, selective testing, the inherent limitations of internal control and the availability of persuasive rather than conclusive evidence. Therefore an audit cannot guarantee that all misstatements have been detected.

We performed procedures to assess whether in all material respects the financial report presents fairly, in accordance with the Local Government Act 1995, and Regulations, including compliance with Accounting Standards in Australia, and other mandatory financial reporting requirements in Australia, a view which is consistent with our understanding of the Council's financial position, and of their performance which is represented by the results of operations and cash flows.

We formed our opinion on the basis of these procedures, which included:

- examining on a test basis, information to provide evidence, supporting the amounts and disclosures in the financial report.
- assessing the appropriateness of the accounting policies and disclosures used, and the reasonableness of significant accounting estimates made by the directors.

Whilst we considered the effectiveness of management's internal controls over financial reporting when determining the nature and extent of our procedures, our audit was not designed to provide assurance on internal controls.



Independence

Anderson Munro & Wyllie are independent of the Town of Narrogin, and have met the independence requirements of Australian professional ethical pronouncements and the Local Government Act 1995.

The audit opinion expressed in this report has been formed on the above basis.

Audit Opinion

In our opinion, the financial statements of the Town of Narrogin are properly drawn up:

- a) So as to give a true and fair view of the state of affairs of the Shire as at 30 June 2015 and the results of its operations and cash flows for the year then ended;
- b) In accordance with the requirements of the Local Government Act 1995; and
- c) In Accordance with Applicable Australian Accounting Standards.

Statutory Compliance

- a) We did not during the course of the audit, become aware of any other instances where the Council did not comply with the requirements of the Local Government Act 1995 and the Local Government (Financial Management) Regulations 1996.
- b) There were no material or significant adverse trends in financial position or financial management practices revealed during the course of our audit.
- c) We have obtained all necessary information and explanations in relation to our audit.
- d) Our audit procedures were all satisfactorily completed.
- e) In relation to the Supplementary Ration Information presented at page 58 of this report, we have reviewed the calculations as presented and in our opinion these are:
 - i) Based on verifiable information, and

Dated the 23rd day of October 2015 in Perth, Western Australia

ii) Reasonable assumptions.

BILLY-JOE THOMAS

Director

ANDERSON MUNRO & WYLLIE

Chartered Accountants

TOWN OF NARROGIN SUPPLEMENTARY RATIO INFORMATION FOR THE YEAR ENDED 30TH JUNE 2015

RATIO INFORMATION

The following information relates to those ratios which only require attestation they have been checked and are supported by verifiable information. It does not form part of the audited financial report

	2015	2014	2013	
Asset consumption ratio Asset renewal funding ratio	0.98 0.68	0.95 0.72	0.5 3.15	
The above ratios are calculated as follows:				
Asset consumption ratio		d replacement of dement of dement cost of d		
Asset renewal funding ratio	NPV of planni	ng capital renev		

10.2.147 WHEATBELT SOUTH WELL-AGED PERSONS HOUSING STRATEGY REGIONAL ALLIANCE MEMORANDUM OF UNDERSTANDING

File Reference: 3.5.15

Disclosure of Interest: Nil

Applicant: Wheatbelt South Aged Housing Committee

Previous Item Nos: Nil

Date: 5 November 2015

Author: Mr A Cook – Chief Executive Officer

Attachments

Memorandum of Understanding (MOU) Wheatbelt South Well-aged Persons Housing Strategy Regional Alliance

Summary

Council is being requested to provide feedback and or endorse the draft Wheatbelt South Well-Aged Persons Housing Strategy Regional Alliance MOU and name a Lead Agency within the MOU.

Background

The Wheatbelt South Well-Aged Persons Housing Strategy Regional Alliance held a meeting on 8 September 2015 to discuss a draft of the MOU to establish an agreement to progress the Well-Aged Housing Project with the Shires of Corrigin, Cuballing; Wandering; Wickepin and Narrogin and the Town of Narrogin. Please note that two other Councils have expressed an interest to join the MOU and this will be resolved prior to signing.

At this meeting it was agreed that consideration needs to be given by the individual Councils on the document and feedback be provided to Mr Geoff McKeown at the Shire of Narrogin.

It was further requested that each Council consider if they would like to be the "Lead Agency" in this project and who might be the potential Project Coordinator.

Comment

At the meeting, Mr Mark Hook Chief Executive Officer (CEO) of the Shire of Wickepin offered to facilitate the services (with Councils' approval) for the Lead Agency Role on the provision that the Group would employ a Project Coordinator with the costs being spread across all the Councils.

Mrs Natalie Manton, Shire of Wickepin Finance Manager, is currently preparing a business case for the grant application to the Wheatbelt Development Commission for Independent Living Units in each of the Shires.

The Wheatbelt South Well-Aged Persons Housing Strategy Regional Alliance project aims are to work together as an alliance to provide focused housing solutions for seniors that compliment current and future aged care and health services within their individual Shires with the following objectives:

- Identify the current level of well-aged housing in the Alliance.
- Identify the current and future needs of well-aged housing for the Alliance.
- Establish the cost to meet the well-aged housing needs for the various communities in the Alliance.
- Identify opportunities to work with third party providers (e.g. Narrogin Cottage Homes Inc., Corrigin Senior Citizens)
- Identify the priority well-aged housing needs in the Alliance.
- Develop a long-term funding model for the project, with funding secured from State and Federal programs, for the purposes of constructing dedicated aged persons independent living units across the region.
- Construct housing units across six local governments dedicated to 'well-aged' persons.

Consultation

Councils listed within the MOU.

Statutory Environment

Nil

Policy Implications

Nil

Financial Implications

It is expected that the Town's costs would be approximately \$5,000.

Council has funds allocated within the annual budget that can be utilised for this cost.

Strategic Implications

2.3 Continue to support the development of the Aged Care industry, services and support in Narrogin to assist in retaining aged residents within the community.

Voting Requirements

Simple Majority

COUNCIL RESOLUTION 1115.184 and Officer's Recommendation

Moved: Cr Schutz Seconded: Cr Fisher

That Council:

- 1. That Council advise the Wheatbelt South Well-Aged Persons Housing Strategy Regional Alliance that the Town accepts the offer made by the Shire of Wickepin to take on the Lead Agency Role on the provision that the Shire of Wickepin is able to employ a Project Coordinator to work with the Wheatbelt South Well-Aged Persons Housing Strategy Regional Alliance with all the costs being spread across all the participating local governments.
- That the Town of Narrogin advise the Wheatbelt South Well-Aged Persons Housing Strategy Regional Alliance that the draft MOU is acceptable to the Town of Narrogin in its current format

CARRIED 8/0

Commonly-	-used abbreviations:
MOU	Memorandum of Understanding
CEO	Chief Executive Officer

Men	norandum of Understanding (MoU)
	For
Wheatb	elt South Well-Aged Persons Housing Strategy Regional Alliance
	Well-Aged Housing Project 2015-2020

Memorandum of Understanding

This document represents an agreement between

Shire of Corrigin; and

Shire of Cuballing; and

Shire of Narrogin; and

Shire of Wandering; and

Shire of Wickepin; and

Town of Narrogin.

Description of collaborating organisations

The six partner organisations are all Local Government Authorities under the *Local Government Act 1995* (as amended).

Objectives and scope

The project aims to work together as a regional alliance to provide seniors' focused housing solutions that compliment current and future aged care and health services, whilst addressing the identified needs of the individual communities.

The Wheatbelt South Well-Aged Persons Housing Strategy Regional Alliance ("the Alliance") comprises six local government authorities who share a common interest (aged housing needs) and regional boundaries.

The nature of the collaboration

The project objectives include:

- Identify the current level of well-aged housing in the Alliance.
- Identify the current and future needs of well-aged housing for the Alliance.
- Establish the cost to meet the well-aged housing needs for the various communities in the Alliance.
- Identify opportunities to work with third party providers (e.g. Narrogin Cottage Homes Inc., Corrigin Senior Citizens)
- Identify the priority well-aged housing needs in the Alliance.
- Develop a long-term funding model for the project, with funding secured from State and Federal programs, for the purposes of constructing dedicated aged persons independent living units across the region.
- Construct a minimum of housing units across 6 local governments dedicated to 'well-aged' persons (i.e. independent aged persons who are well enough to care for themselves, but need to be in downsized accommodation located centrally in a community and close to all necessary services i.e. doctor, shops, etc.).

In summary, the project will have the following broad outcomes:

- Construction of a minimum of housing units to be built over the duration of the project.
 Potential funding source being the State's Growing our South (Southern Investment Initiative).
- Project planning and commencement of implementation commenced in 2015.

All funding is to be centralised at the Shire/Town of("Lead Agency"), in a dedicated bank account. The Lead Agency will be responsible for the financial reporting requirements as per the funding agreements.

All funding is to be grouped in one allocation with all partner local governments having access to the funding to implement aged persons housing projects in their respective local governments.

Shortfalls of expenditure in some local governments are funded through under-expenditure in other local governments – as detailed in the Consolidated Regional Alliance Budget in the Business Plan, and agreed to by all partner organisations.

The terms of the agreement

This MOU is valid from date of signing to 31st December 2020 (completion of project). This date can be extended on mutual agreement of all signatories to the MOU.

Organisation and management of the agreement

The responsibilities of each of the partner organisations will be as follow:

Lead Agency – will be responsible for:

- Overall project planning and coordination.
- Management of a dedicated bank account for the sole purposes of this project, and all income and expenditure related to it.
- Reviewing and balancing the collective funding budget income and expenditure statements will be provided to the Alliance on request.
- Sourcing and applying for external funding to support project implementation (as mutually agreed to by the Alliance).
- Financial record keeping for the purposes of the reporting as required.
- Completion of all progress reports, annual reports and financial acquittals as required for the external funding bodies.
- Overall financial acquittals and auditing as required for the external funding bodies.
- Processing financial claims from partner organisations in the Alliance.

Project Coordinator – Wheatbelt South Well-Aged Persons Housing Strategy Regional Alliance – will be responsible for:

• Record keeping for the purposes of the Alliance.

All partner organisations will be responsible for:

• Day to day project management of the project (including, but not limited to, all planning, engaging suitably qualified consultants e.g.: surveyors, architects, draftspersons, calling for tenders and the overall supervision of construction of the units in their respective local government – as detailed in the respective Business Plans).

- Local financial record keeping to enable financial recouping of costs incurred relevant to the project – provision of expenditure statements with supporting documentation to the Lead Agency.
- Updates on progress to be provided at the Alliance meetings will be provided by each partner organisations to assist the Lead Agency with funding body reporting as required.
- Ensuring that the units once built, feature on the respective Asset Management Plan, or are provided for in the Third Party Provider Asset Management Plan (i.e. Narrogin Cottage Homes Inc.).
- Partner organisations will be responsible for an equal cash contribution to any costs incurred by the Lead Agency in the overall project management/financial management for the regional alliance project, as agreed.

Lead Agency

For the purposes of this Regional Alliance, the Shire/Town of will be the Lead Agency and provide the Project Coordinator for this Regional Alliance project. .The primary contact will be:

Partner organisations

The partner organisations to this MOU and their relevant contact details are as follows:

Shire of Corrigin CEO – Rob Paull PO Box 221 CORRIGIN WA 6375

Ph: 08 9063 2203

Email: ceo@corrigin.wa.gov.au

Shire of Cuballing CEO – Gary Sherry PO Box 13 CUBALLING WA 6311

Ph: 08 9883 6031

Email: ceo@cuballing.wa.gov.au

Shire of Narrogin CEO – Geoff McKeown 43 Federal Street NARROGIN WA 6312

Ph: 08 9881 1866

Email: geoff@narrogin.wa.gov.au

Shire of Wandering CEO – Amanda O'Halloran 22 Watts Street WANDERING WA 6308

Ph: 08 9841 1056

Email: ceo@wandering.wa.gov.au

Shire of Wickepin CEO – Mark Hook PO Box 19 WICKEPIN WA 6370

Ph: 08 9888 1005

Email: ceo@wickepin.wa.gov.au

Town of Narrogin CEO – Aaron Cook PO Box 188 NARROGIN WA 6312

Ph: 08 9881 1944

Email: ceo@narrogin.wa.gov.au

Communication and exchange of information

Information dissemination in relation to the project is largely via email. Records are to be retained as per the Record Keeping Plan of the respective local government. Agendas and minutes are to be retained in a hard copy as well as electronic version by the Project Coordinator of the Alliance.

Intellectual property

Rights to the intellectual property as produced will be retained by the Alliance of all work produced as part of the project.

Appendix

Reference is to be made to the following documents:

- Business Plan for the Wheatbelt South Well-Aged Persons Housing Strategy Regional Alliance 2015-2020 (used to secure funding);
- Integrated Aged Support and Care Solution/s Dryandra Subregional Needs Study
- Wheatbelt Integrated Aged Care Plan

Effective dates and signatures	
This MOU is effective from	(date of signing) to 31st December 2020
Signature	Chief Executive Officer Shire of Corrigin
Print Full Name of Authorised Person	
Signature	Chief Executive Officer Shire of Cuballing
Print Full Name of Authorised Person	
Signature	Chief Executive Officer Shire of Narrogin
Print Full Name of Authorised Person	
Signature	Chief Executive Officer Shire of Wandering
Print Full Name of Authorised Person	
Signature	Chief Executive Officer Shire of Wickepin
Print Full Name of Authorised Person	
Signature	Chief Executive Officer Town of Narrogin
Print Full Name of Authorised Person	

7.47 pm – Mr Cook declared an interest in the following item and departed chambers with Mr Evans.

10.2.148 MERGER – JOINT CEO ARRANGEMENTS

File Reference: 14.8.1

Disclosure of Interest: Mr Aaron Cook – Chief Executive Officer

Applicant: Merger Project Manager

Previous Item Nos: n/a

Date: 6 November 2015

Author: Niel Mitchell, Project Manager Merger

Attachments

Nil

Summary

The purpose of this report is to confirm the arrangements for Joint CEO of the Town and Shire of Narrogin.

Background

Just over a month ago, Mr Geoff McKeown CEO Shire of Narrogin advised of his resignation from the Shire in order to take up the position of CEO with the Shire of Williams.

At their Ordinary Council Meeting held on 17 October 2015 the Shire resolved -

- 1. Acknowledges the resignation of Mr McKeown, Chief Executive Officer, effective from the close of business on the 4th December 2015;
- 2. Seek support from the Shire of Williams should Mr McKeown be asked to provide advice and/or assistance to the Shire of Narrogin in the lead up to proposed merger; and
- 3. Approach the Town of Narrogin to negotiate arrangements for the appointment of Mr Aaron Cook as CEO of the Shire of Narrogin for the period up to the 30th June 2016, including:
 - i. Subject to the agreement of the Town, the CEO Town be appointed as CEO Shire of Narrogin (joint CEO) effective as of 4 December 2015, as provided for by the Local Government Act s.5.35(5A) and Administration Regulations r.18A(1)(a),
 - ii. The President and Deputy President as the persons nominated for appointment as Commissioners on merger, be authorised to negotiate appropriate arrangements with the Town.
 - iii. The arrangements to be presented to November Council meeting for formal approval.

Comment

Since being advised of Mr McKeown's resignation, the process and possible arrangements have been discussed by the CEO, and the current Transition Committee. On Friday 31 October, there was also an informal meeting between Shire and Town representatives.

In the course of seeking advice on the legal requirements for the appointment, Mr Tony Brown of WALGA noted that the approval of the Salaries and Allowances Tribunal was also required.

SAT was accordingly contacted and advised that their approval was required under clause 1.3(3) of the Determination issued 17 June 2015 –

- (3) The remuneration specified in this determination is based on a person being appointed to one Local Government CEO position only. In the case of a person being appointed to undertake the duties of more than one CEO position simultaneously, the relevant Local Governments must seek a determination from the Tribunal for the multiple CEO positions held by that person.
- (4) If a Local Government undergoes an amalgamation or a rezoning of Local Government boundaries, the Local Government is required to seek a new determination from the Tribunal.

In an email of 5 November 2015, SAT also provided a list of information required by them -

- the remuneration paid to Mr Cook (I am guessing that it will be within the current band 3 levels), and whether any increase has been provided based upon the increase in duties;
- how the duel appointments will work i.e. what are the reporting arrangements (a copy of the org charts may be helpful);
- You said that there is preliminary agreement, we would need confirmation that the details have been completely agreed to by the local governments before issuing a determination;
- Just confirmation that the dates would be from 4 Dec 2015 30 June 2016.

On 5 November 2015, SAT was advised by email -

Merger - Shire of Narrogin and Town of Narrogin

After a number of years of negotiation, the Shire and Town of Narrogin will be merging on 1 July 2016.

While the Minister for Local Government announced his decision on 29 July 2015, it is only now that the merger has become official with the Governor's Order being published in the Government Gazette on Friday, 30 October 2015. A copy of the Order is attached for your information.

Mr Geoff McKeown, CEO of the Shire of Narrogin, has recently advised of his resignation, and in consultation with the Town of Narrogin, preliminary agreement between the Shire and Town has been reached for the appointment of Mr Aaron Cook, CEO of the Town of Narrogin, as joint CEO for the Shire of Narrogin, under the following terms and arrangements –

- 1. Effective date of appointment Immediately on the cessation of duties of Mr McKeown, on Friday 4 December 2015
- 2. Duration -

Until the Shire of Narrogin is abolished on 30 June 2016 by merger with the Town of Narrogin in accordance with the Governor's Order

Mr Cook assumes the duties of CEO of the merged local government on 1 July 2016 as the continuing CEO.

- 3. Current salary package Currently Band 3
 - Cash component \$ (amount specified)
 - Superannuation \$ (amount specified) 9.5% Statutory Contribution
 - Vehicle allocation \$ (amount specified)
 - a) A copy of Mr Cook's current salary and contract is attached.
 - b) Mr Cook's current package was recently negotiated and confirmed by letter on 10 September 2015
 - The negotiation included an increase recognition of the additional duties required prior to merger
 - d) Council has a policy of co-contribution for additional superannuation
- 4. Proposed salary package unchanged from current The merged entity will remain as Band 3, as per Tribunal email of 20 July 2015
- 5. Position description -

The requirements of the position will, in accordance with the position description of the Town of Narrogin, extend to and be applicable to the Shire. A copy of Mr Cook's current job description is attached

6. Contractual arrangements -

- Contract as required by the Local Government Act s.5.39(1) for the period 4 December 2015 to 30 June 2016 is to be established between the Shire and Mr Cook, by exchange of letters
- Variation of contract of employment with the Town for the duration, by exchange of letters between the Town and Mr Cook
- Mr Cook's time requirement for the specific CEO functions for the Shire is estimated at 20%, due to the already existing very close working relationship between the Shire and Town, and the intended "backfill" of support staff in both offices

7. Administrative arrangements -

- The Shire will make a contribution to the Town of the balance of Mr McKeown's salary package cash component for the 2015/2016 financial year plus superannuation, in compensation for Mr Cook's contract to the Shire and "backfill" support staff as needed.
- The Town will retain responsibility for general employment matters (payroll, insurances, taxation, superannuation etc) for Mr Cook, including the Shire component, to avoid the necessity of additional payroll arrangements
- A senior staff member to be seconded from the Town to the Shire to "backfill" the senior level administrative functions performed by the CEO,
- Additional "backfill" arrangements for seconded staff or organisational gaps will be made as necessary, as determined by the CEO in accordance with the Local Government Act s.5.41(g).

8. Reporting arrangements -

As the Shire is a separate legal entity until 3 June 2016, Mr Cook will be reporting on Shire matters to the Shire Council and responsible to them in accordance with the Local Government Act, separate from his obligations to the Town Council.

- 9. Organisational structures attached are current and proposed organisational structure charts for
 - Shire of Narrogin
 - Please note, that a temporary position of Executive Manager Shire is to be created, responsible for senior administrative functions and reporting to the CEO
 - Town of Narrogin
 - Merged entity subject to minor changes resulting from staff resignations

In accordance with the Tribunal's Determination of 17 June 2015 cl. 1.3(3) and (4), a determination for the proposed arrangements for a joint CEO for the Shire and Town of Narrogin is requested.

Your early response would be greatly appreciated in order that the arrangements can be formally resolved by the two Council.

In order to finalise arrangements, Council's consent is required –

- to release Mr Cook for the required time to perform the duties required as CEO of the Shire of Narrogin
- to provide authority for the secondment of a current staff member to the Shire of Narrogin,
- to note the requirement for additional support staff to backfill the temporary vacancies created or which may occur
- for the funding arrangements between Shire and Town
- to authorise variation to Mr Cook's contract of employment accordingly
- to authorise Transition Working Group members to finalise an agreement with the Shire for ratification by Council

Please note – the arrangements will necessarily be subject to any requirements of the Salaries & Allowances Tribunal and any legislative requirements.

Consultation

- Transition Working Group -
 - Town -Leigh Ballard, Mayor and Aaron Cook, CEO
 - Shire Richard Chadwick, President and Geoff McKeown, CEO
- Tony Brown, WA Local Government Association
- Luke Cullen, Salaries & Allowances Tribunal

Statutory Environment

Local Government Act 1995 -

- s.5.36 (1) requirement to employ a CEO
- s.5.39 requirement for contract for CEO

Policy Implications

Nil

Financial Implications

Cost for additional staff to back fill necessary positions offset by contribution from the Shire of Narrogin from the remaining budgeted salary of the departing Shire CEO.

Strategic Implications

The merger finalisation has been a major item on Council agenda for several years and the facilitation of this appointment will ensure that staff have direction and stability prior to the merger date.

Voting Requirements

Absolute Majority

OFFICER'S RECOMMENDATION

That Council:

- a) agree to release Mr Cook from his position as CEO Town of Narrogin in order to assume the position of CEO Shire of Narrogin, for the period 4 December 2015 to 30 June 2016,
- b) acknowledge that the estimated time requirement is 20%,
- c) as per the terms negotiated with Mr Cook and confirmed by letter on 10 September 2015, his remuneration package will be unchanged,
- d) vary the terms of Mr Cook's contract of employment for the period 4 December 2015 to 30 June 2016, to the extent necessary to fulfil the position of CEO Shire of Narrogin,

- e) authorise Mr Cook to second staff as necessary from the Town to the Shire of Narrogin in order to continue to meet a high standard of statutory requirements of the Shire of Narrogin,
- f) engage such staff as necessary in order to fill the vacancies within the Town of Narrogin that may be created,
- g) subject to the direction of the Salaries and Allowances Tribunal, the Town of Narrogin remain responsible for payroll and all associated requirements for Mr Cook and any seconded staff,
- h) agree that the total contribution from the Shire of Narrogin to the Town of Narrogin for all arrangements for Mr Cook's services as CEO for the Shire of Narrogin and any associated staff seconded to the Shire, will not exceed the balance of Mr McKeown's salary package cash component without prior approval (salary, superannuation etc),
- i) authorise the Transition Working Group to finalise all arrangements for ratification by Council.

COUNCIL RESOLUTION 1115.185	

Moved: Cr Ward Seconded: Cr Russell

That Council:

- a) agree to partially release Mr Cook from his duties as CEO Town of Narrogin in order to assume the positon of CEO Shire of Narrogin, for the period 4 December 2015 to 30 June 2016.
- b) acknowledge that the estimated time requirement is 20%,
- c) as per the terms negotiated with Mr Cook and confirmed by letter on 10 September 2015, his remuneration package will be unchanged,
- d) vary the terms of Mr Cook's contract of employment for the period 4 December 2015 to 30 June 2016, to the extent necessary to fulfil the position of CEO Shire of Narrogin,
- e) authorise Mr Cook to second staff as necessary from the Town to the Shire of Narrogin in order to continue to meet a high standard of statutory requirements of the Shire of Narrogin,
- f) engage such staff as necessary in order to fill the vacancies within the Town of Narrogin that may be created,
- g) subject to the direction of the Salaries and Allowances Tribunal, the Town of Narrogin remain responsible for payroll and all associated requirements for Mr Cook and any seconded staff.
- h) agree that the total contribution from the Shire of Narrogin to the Town of Narrogin for all arrangements for Mr Cook's services as CEO for the Shire of Narrogin and any

- associated staff seconded to the Shire, will not exceed the balance of Mr McKeown's salary package cash component without prior approval (salary, superannuation etc),
- i) authorise the Transition Working Group to finalise all arrangements for ratification by Council.

CARRIED 8/0 BY ABSOLUTE MAJORITY

Please note: Reason for change is that Council wished to adjust the wording in paragraph a) to "partially" release Mr Cook from his "duties". Both the mover and the seconder agreed to the change.

Commonly-used abbreviations:					
CEO	Chief Executive Officer				
SAT	Salaries & Allowances Tribunal				

8.07pm – Mr Cook and Mr Evans returned to Council Chambers.

10.2.149 MERGER – NOMINATIONS FOR COMMISSIONER

File Reference: 14.8.1 Disclosure of Interest: None

Applicant: Merger Project Manager

Previous Item Nos: n/a

Date: 6 November 2015

Author: Niel Mitchell, Project Manager Merger

Attachments

Nil

Summary

The purpose of this report is to confirm the nominations for Commissioner for the merged entity from 1 July 2015 until the election of the new Council.

Background

The Mayor and CEO recently met with the Minister for Local Government to discuss a range of matters.

Comment

The nominations for Commissioner were resolved on 25 November 2014 as being -

- 1. Mayor Leigh Ballard
- 2. Councillor Paul Schutz
- 3. Councillor Clive Bartron
- 4. Councillor Colin Ward

With local government elections recently being held, it would be appropriate to confirm these nominations, in order of preference to the Minister.

In the Governor's Order appointing Commissioners, the date of election for the new Council is to be specified.

In considering an appropriate date for the election of the new Council, the CEO's noted –

- Election -
 - advice from DLG is that the earliest action to be carried out by the merged entity is advertising for enrolment as occupier (70 days)
 - Request to Electoral Commissioner is made an unspecified time prior, but agreement must be obtained 80 days prior (22 June 2016) and cannot be changed after that date
 - earliest possible election date is therefore 10 September 2016, but this allows for no slippage

- DLG strongly advocate an election date of Saturday, 15 October 2016 to maintain the usual timeframes for an election
- Poll for change of method of election of President -
 - In order to comply with statutory requirements to change the method of election of President, a period of public submissions is required (minimum of 6 weeks), statutory processes will need to commence mid-March at the latest
 - Council must then consider submissions and determine whether to proceed to poll or not
 - o Poll is required to be run by Electoral Commissioner
 - Advising the Commissioner, obtaining the Commissioner's consent, preparing the rolls etc, can dovetail with the electoral process
 - However, if public submissions close prior to merger, rural residents can be invited to have a say, but do not have a statutory right to do so

While the two processes align closely, they are not exact. The lack of slippage time available is of concern should something be delayed.

Accordingly, it is considered that 15th October 2016 be set, being the third Saturday of October is the most appropriate.

The method of election (in person or postal) can be determined by Council at a future date, as provided for by the Local Government Act.

Consultation

- Mr Aaron Cook, CEO Town of Narrogin
- Mr Geoff McKeown, CEO Shire of Narrogin
- Mr Tim Fowler, Dept of Local Government and Communities

Statutory Environment

Local Government Act 1995 -

- s.2.37 (1) if more than 50% of elected member positions vacant for any reason, Minister may declare all remaining positions vacant
- s.2.37 (4) Governor by Order may appoint commissioner/s
- 2.37 (5) Governor's Order to specify date of election

Policy Implications

Nil

Financial Implications

Cost of appointment and remuneration of Commissioners, cost of conducting election and poll and will be budgeted within the 2016/17 annual budget estimated to cost \$20,000.

Strategic Implications

Will assist with early determination of Commissioners and electoral processes.

Voting Requirements

Simple Majority

OFFICER'S RECOMMENDATION

That Council:

a)	Nominate the following persons to the Minister for Local Government for appointment as Commissioner for the period from 1 July 2016 to the election of the new Council, in order of reference –

b) Advise the Minister for Local Government that Saturday 15 October 2016 is the preferred date to conduct the election for the new Council.

COUNCIL RESOLUTION 1115.186 and Officer's Recommendation

Moved: Cr Paternoster Seconded: Cr Bartron

That Council:

- a) Nominate the following persons to the Minister for Local Government for appointment as Commissioner for the period from 1 July 2016 to the election of the new Council, in order of preference –
 - Mayor Ballard
 - Cr Schutz
 - Cr Bartron
- b) Advise the Minister for Local Government that Saturday 15 October 2016 is the preferred date to conduct the election for the new Council.

CARRIED 8/0

Please note: The recommendation was modified to include preferred nominations in order of preference.

Commonly-used abbreviations:					
DLG	Department of Local Government				
CEO	Chief Executive Officer				

10.2.150 MERGER – TRANSITION WORKING GROUP MEMBER

File Reference: 14.8.1 Disclosure of Interest: None

Applicant: Merger Project Manager

Previous Item Nos: n/a

Date: 6 November 2015

Author: Niel Mitchell, Project Manager Merger

Attachments

Nil

Summary

The purpose of this report is to confirm the Town members of the Transition Working Group.

Background

To date the Transition Working Group as consisted of -

- Shire President and CEO
- Town Mayor and CEO
- Project Manager Merger admin support

Comment

The Transition Working Group has performed a critical function in negotiating many arrangements to date, and will become increasing important in the lead up to merger with many matters requiring a degree of discussion and negotiation.

It is suggested that the Transition Working Group be expanded to include –

- President and Mayor, whether to be nominated as a Commissioner or not, in order to preserve continuity
- An additional elected member of each Council, preferably the person to be nominated as a Commissioner, or the next
- Joint CEO
- Project Manager

Council may also wish to consider the nomination of a deputy, should one of the elected members not be able to attend.

The Transition Working Group is an informal group and has no delegated authority, unless specifically authorised by the Councils.

The Working Group will dissolve on 30 June 2016 with the merger of the Shire and Town coming into effect.

At this time, the Working Group generally meets once a month, on the Tuesday prior to the Shire Council meeting at 8.30am.

Consultation

- Mr Aaron Cook, CEO Town of Narrogin
- Mr Geoff McKeown, CEO Shire of Narrogin

Statutory Environment

As this is not a formal committee and is rather a working group this does not fall under the requirements of the Local Government Act.

Polic	y Im	plicat	tions
-------	------	--------	-------

Nil

Financial Implications

Nil

Strategic Implications

Assist with Transition requirements and arrangements.

Voting Requirements

Simple Majority

OFFICER'S	RECOMME	NDATION
-----------	---------	---------

That Council:

Appoint the following persons be the Town of Narrogin representatives on the Merger Transition Working Group, from 1 December 2015 until 30 June 2016 –

Member	
Member	
Deputy	

COUNCIL RESOLUTION 1115.187 and Officer's Recommendation

Moved: Cr Russell Seconded: Cr Ward

That Council:

Appoint the following persons be the Town of Narrogin representatives on the Merger Transition Working Group, from 1 December 2015 until 30 June 2016 –

- Mayor Ballard
- Cr Schutz
- Cr Bartron

CARRIED 8/0

Please note: Reason for change is to modify the resolution with the names of the representatives on the Transition Working Group.

10.2.151 RESIDENTIAL CHRISTMAS LIGHT DISPLAY AWARD

File Reference: Nil
Disclosure of Interest: Nil

Applicant: Chief Executive Officer

Previous Item Nos: Nil

Date: 6 November 2015

Author: Mr Aaron Cook – Chief Executive Officer

Attachments

Nil

Summary

It is proposed to Council to endorse a Residential Christmas Lights Display award/prize or prizes.

Background

The Town of Narrogin in the past has been supportive of promoting Christmas Light Displays throughout the Town. This has fallen away many years ago and through recent promotion has really taken off again with the Town producing a map and a community member promoting the locations on Facebook.

Comment

It is proposed that Council consider supporting the advertising of a residential Christmas light display through offering a 1st, 2nd and 3rd prize for the best display. It is proposed that this will be decided by the Mayor and awarded at a set date. The Mayor may seek guidance from the other Elected Members prior to making a decision.

The prize will be provided in the way of Narrogin Chamber of Commerce vouchers so that the money won stays within Narrogin.

It is proposed that the prizes be 1st Prize \$150.00, 2nd Prize \$80.00 and 3rd Prize being \$40.00. It will be noted in the advertising that the winner of the display prize is ineligible for the following year's prize to try to make it equitable for others to improve their displays.

The Chamber of Commerce were requested to also participate from a Business perspective and offer a prize to the best business display. These arrangements are yet to be confirmed by the Narrogin Chamber of Commerce..

Consultation

- Mayor Ballard
- Narrogin Chamber of Commerce

Statutory Environment

Nil

Policy Implications

Nil

Financial Implications

This allocation to purchase the vouchers will be wholly contained within the annual budget.

Strategic Implications

The promotion of this award/prize will trigger interest in Narrogin and is hoped will provide impetus for surrounding residents to the Town site to bring their children in to drive around the lights and enjoy the Christmas spirit.

Voting Requirements

Simple Majority

OFFICER'S RECOMMENDATION

That Council:

Purchase \$270.00 of vouchers from Narrogin Chamber of Commerce to offer prizes for the best residential Christmas lights display within the Town of Narrogin. The prize is to be determined by the Mayor and awarded prior to Christmas Day. The prizes are to be in the order of:

1st Prize \$150.00 2nd Prize \$80.00 3rd Prize \$40.00

COUNCIL RESOLUTION 1115.188 and Officer's Recommendation

Moved: Cr Schutz Seconded: Cr Ward

That Council:

Purchase \$300.00 of vouchers from Narrogin Chamber of Commerce to offer prizes for the best residential Christmas lights display within the Town of Narrogin. The prize is to be determined by the Mayor and awarded prior to Christmas Day. The prizes are to be in the order of:

 1st Prize
 \$150.00

 2nd Prize
 \$100.00

 3rd Prize
 \$50.00

CARRIED 8/0

Please note: Reason for change – Council wished to adjust the amounts awarded as prize money.

11. ELECTED MEMBER'S MOTIONS OF WHICH PREVIOUS NOTICE HAS BEEN GIVEN

Nil

12. NEW BUSINESS OF AN URGENT NATURE APPROVED BY THE PERSON PRESIDING OR BY DECISION OF THE MEETING

Nil

13. CLOSURE OF MEETING

8.25 pm – Mayor Ballard declared the meeting closed.

AUTOTEXT ENTRIES FOR THIS TEMPLATE

<i>(</i> 1.	Official	Opening)	-1 + F3
	Ollibiai		,

7.33 pm – The Presiding Person declared the meeting open.

(Council Resolution) - C + F3

C	0	ш	N	CI	l F) F	SI	7I	1	ITI	\cap I	M I	M	М٦	VV	.###
·	u	·	1.4	vI		` ∟	v	JL		, , ,	v	V	MI	IVI		·m##

Moved: Cr Xxxx Seconded: Cr Xxxx

That Council:

(Council Resolution & Officer's Recommendation) - R + F3

COUNCIL RESOLUTION MMYY and Officer's Recommendation

Moved: Cr Xxxx Seconded: Cr Xxxx

That Council:

(Vote) - V + F3

CARRIED 6/0

(Box for Signature) - B + F3

These minutes were confirmed at the Ordinary Council Meeting held on [insert the date]					
Signed:	(Presiding Member at the meeting at which mir	Date nutes were co	onfirmed)		

Council Minutes are 'Unconfirmed' until they have been adopted at the following meeting of Council.

(Questions from Public) - Q + F3

7.31 pm - Public Question time commenced

Name - Address [Town]

1. Summary of Question "Enter text of question here'?"

Summary of Response

The CEO responded that he had no problem in amending the wording as long as Council is happy and The Presiding Member said Council will consider at the time of voting.

X.xx pm – The Presiding Person declared Public Question Time closed and noted that no questions have been taken on notice.

(Attendees) - A + F3

Elected Members

Mayor L Ballard Deputy Mayor Cr A Paternoster Cr C Bartron Cr C Ward Cr J McKenzie Cr M Kain

Cr D Russell

Cr P Schutz

Staff

Mr A Cook - Chief Executive Officer

Mr B Robinson – Director Technical and Environmental Services

Mr C Bastow – Director Corporate and Community Services

Ms C Thompson - Executive Assistant

Visitors Apologies On Leave of Absence Absent

а