

AGENDA

ORDINARY COUNCIL MEETING 24 November 2021

NOTICE OF ORDINARY MEETING OF COUNCIL

Dear Elected Member & Community Members

Pursuant to resolution 1020.012 of 27 October 2020, an Ordinary Meeting of the Shire of Narrogin will be held on 24 November 2021 in the Shire of Narrogin Council Chambers, 89 Earl Street, Narrogin, commencing at 7:00 pm.

Dale Stewart

Muns.

Chief Executive Officer

Acknowledgement of Noongar People

The Shire of Narrogin acknowledges the Noongar people as traditional custodians of this land and their continuing connection to land and community. We pay our respect to them, to their culture and to their Elders past and present.

Naatj ngiyan Birdiya Gnarojin kep unna nidja Noongar Moort ngaala maya nidja boodjera baarlap djoowak karlerl koolark. Ngalak niny ngullang karnan balang Bibolman baalap borong koora wer boorda.

Electronic copies of minutes and agendas are available for download from the Shire of Narrogin website www.narrogin.wa.gov.au

Alternative formats are also available upon request, including large print, electronic format (disk or emailed), audio or Braille



Shire of Narrogin

A leading regional economic driver and a socially interactive and inclusive community.

Provide leadership, direction and opportunities for the community.

STRATEGIC COMMUNIT

In achieving the Vision and Mission, we will set achievable goals and work with the community to **KEY PRINCIP** maintain a reputation of openness, honesty and accountability. In doing so we will:

- Respect the points of view of individuals and groups;
- Build on existing community involvement;
- Encourage community leadership;
- Promote self-reliance and initiative;
- Recognise and celebrate achievement;
- Support the principles of social justice; and
- Acknowledge the value of staff and volunteers.

SNAPSHOT

Care with Trust & Teamwork

<u>Caring</u> - We display kindness and concern for one another and our community

Accountability - We accept responsibility for our actions and outcomes

Respect - We treat everyone how we would like to be treated

Excellence - We go the extra mile to deliver outstanding services

<u>Trust</u> - We share without fear of consequences

<u>Team Work</u> - We work together for a common goal



Provide community facilities and promote social Interaction...

Provision of youth services

• Develop and implement a youth strategy

Build a healthier and safer community

- Support the provision of community security services and facilities
- support services
- in-home care services

Existing strong community spirit and pride is fostered, promoted and encouraged

- Develop and activate Sport and **Recreation Master Plan**
- Engage and support community groups and volunteers
- Facilitate and support community
- Provide improved community facilities (eg library/recreation)
- Encourage and support continued development of arts and culture

Cultural and heritage diversity is

- Maintain and enhance heritage assets
- Support our Narrogin cultural and indigenous community

A broad range of quality education services and facilities servicing the region

- Advocate for increased education facilities for the region
- Advocate for and support increased education services

Conserve, protect and enhance our natural and built environment...

A preserved natural environment

• Conserve, enhance, promote and rehabilitate the natural

Effective waste services

Support the provision of waste services

Efficient use of resources

Increase resource usage efficiency

A well maintained built

• Improve and maintain built





Continually enhance the Shire's organisational capacity to service the needs of a growing community...

An employer of choice

Support growth and progress, locally and regionally...

Growth in revenue opportunities

- Attract new industry, business, investment and encourage diversity whilst encouraging growth of local
- Promote Narrogin and the Region
- Promote Narrogin's health and aged services including aged housing

Increased Tourism

Promote, develop tourism and maintain local attractions

An effective well maintained transport network

- Maintain and improve road network in line with resource capacity
- Review and implement the Airport **Master Plan**

Agriculture opportunities maintained and developed

Support development of agricultural services

DISCLAIMER

Council and Committee agendas, recommendations, minutes and resolutions are subject to confirmation by the Council or Committee and therefore, prior to relying on them, one should refer to the subsequent meeting of Council or the Committee with respect to their accuracy.

No responsibility whatsoever is implied or accepted by the Shire of Narrogin for any act, omission or statement or intimation occurring during Council/Committee meetings or during formal/informal conversations with staff.

The Shire of Narrogin disclaims any liability for any loss whatsoever and howsoever caused arising out of reliance by any person or legal entity on any such act, omission or statement or intimation occurring during Council/Committee meetings or discussions. Any person or legal entity who acts or fails to act in reliance upon any statement does so at that person's or legal entity's own risk.

In particular and without derogating in any way from the broad disclaimer above, in any discussion regarding any planning application or application for a license, any statement or limitation or approval made by a member or officer of the Shire of Narrogin during the course of any meeting is not intended to be and is not taken as notice of approval from the Shire of Narrogin. The Shire of Narrogin warns that anyone who has an application lodged with the Shire of Narrogin must obtain and should only rely on WRITTEN CONFIRMATION of the outcome of the application, and any conditions attaching to the decision made by the Shire of Narrogin in respect of the application.

Please note that meetings may be recorded for minute taking purposes.

CONTENTS

Agen	ida Item		Page
1.	OFFICIA	L OPENING/ANNOUNCEMENT OF VISITORS	6
2.	RECORI	O OF ATTENDANCE/APOLOGIES/APPROVED LEAVE OF ABSENCE	6
3.	_	ATION OF INTEREST BY ELECTED MEMBERS AND COUNCIL 'EES IN MATTERS INCLUDED IN THE MEETING AGENDA	7
4.	RESPON	ISE TO PREVIOUS PUBLIC QUESTIONS TAKEN ON NOTICE	7
5.	PUBLIC	QUESTION TIME	7
6.	APPLICA	ATIONS FOR LEAVE OF ABSENCE	7
7.	CONFIR	MATION OF MINUTES OF PREVIOUS MEETINGS	7
8.	ANNOU	NCEMENTS BY THE PERSON PRESIDING WITHOUT DISCUSSION	7
9.	PETITIO	NS, DEPUTATIONS, PRESENTATIONS OR SUBMISSIONS	7
10.	MATTER	S WHICH REQUIRE DECISIONS	8
10.1	DEVELO	PMENT AND REGULATORY SERVICES	8
	10.1.1	SHIRE OF NARROGIN PUBLIC HEALTH PLAN	8
	10.1.2	FINAL APPROVAL - BOUNDARY ENCROACHMENTS, LOT 1 (NO. 34) PARRY COURT, NARROGIN	44
	10.1.3	MOTOR VEHICLE SALES PREMISES AT NO. 4 KIPLING STREET, NARROGIN	51
10.2	TECHNIC	CAL AND RURAL SERVICES	64
	10.2.1	PLANT & FLEET REPLACEMENT ASSET MANAGEMENT PLAN 2021 - 2031	64
	10.2.2	NARROGIN CEMETERY – FEES & CHARGES	98
10.3	CORPO	RATE AND COMMUNITY SERVICES	104
	10.3.1	SCHEDULE OF ACCOUNTS PAID – OCTOBER 2021	104
	10.3.2	MONTHLY FINANCIAL REPORTS – OCTOBER 2021	135
10.4	OFFICE	OF THE CHIEF EXECUTIVE OFFICER	154
	10.4.1	ELECTED MEMBER TRAINING AND CONTINUING PROFESSIONAL DEVELOPMENT	154
11.	ELECTE	D MEMBERS' MOTIONS OF WHICH PREVIOUS NOTICE HAS BEEN GIVEN	I 160
12.	NEW BUSINESS OF AN URGENT NATURE APPROVED BY THE PERSON PRESIDING OR BY DECISION OF THE MEETING		
13.	CLOSURE OF MEETING		

ORDINARY COUNCIL MEETING 24 NOVEMBER 2021

1. OFFICIAL OPENING/ANNOUNCEMENT OF VISITORS

The Presiding Member, President Ballard, declared the meeting open at 7:__ pm.

2. RECORD OF ATTENDANCE/APOLOGIES/APPROVED LEAVE OF ABSENCE

Elected Members (Voting)

Mr L Ballard – Shire President (Presiding Member)

Cr G Broad - Deputy Shire President

Cr R McNab

Cr M Fisher

Cr B Seale

Cr J Pomykala

Cr T Wiese

Cr T Alexander

Cr J Early

Staff

Mr D Stewart - Chief Executive Officer

Mr A Awang - Executive Manager Development & Regulatory Services

Mr T Evans - Executive Manager Technical & Rural Services

Mr F Ludovico – Executive Manager Corporate & Community Services

Ms V Ward - Executive Assistant

Leave of Absence

Nil

Apologies

Absent

Visitors

3. DECLARATION OF INTEREST BY ELECTED MEMBERS AND COUNCIL EMPLOYEES IN MATTERS INCLUDED IN THE MEETING AGENDA

Name	Item No	Interest	Nature

1	RESPONSE TO PREVIO	LIS PUBLIC OUESTION	IS TAKEN ON NOTICE
4.	RESPUNSE TO PREVIO	US PUBLIC QUESTION	NO TAKEN ON NOTICE

Nil

- 5. PUBLIC QUESTION TIME
- 6. APPLICATIONS FOR LEAVE OF ABSENCE

The next meeting is scheduled for 15 December 2021.

- 7. CONFIRMATION OF MINUTES OF PREVIOUS MEETINGS
 - 7.1 Ordinary Council Meeting

OFFICER'S RECOMMENDATION

That the minutes of the Ordinary Council Meeting held on 27 October 2021 be confirmed as an accurate record of the proceedings.

- 8. ANNOUNCEMENTS BY THE PERSON PRESIDING WITHOUT DISCUSSION
- 9. PETITIONS, DEPUTATIONS, PRESENTATIONS OR SUBMISSIONS

Nil

10. MATTERS WHICH REQUIRE DECISIONS

10.1 DEVELOPMENT AND REGULATORY SERVICES

10.1.1 SHIRE OF NARROGIN PUBLIC HEALTH PLAN

File Reference	24.6.1
Disclosure of Interest	Neither the Author nor Authorising Officer have any Impartiality, Financial or Proximity Interests that requires disclosure.
Applicant	Shire of Narrogin
Previous Item Numbers	Item 10.1.3 28 July 2021 Res. 0721.006
Date	10 November 2021
Author	Rob Powell – Senior Environmental Health Officer
Authorising Officer	Azhar Awang – Executive Manager, Development and Regulatory Services

Attachments

- 1. Draft Shire of Narrogin Local Public Health Plan 2021–2026
- 2. Shire of Narrogin Healthy Eating Policy
- 3. Shire of Narrogin Active Narrogin Policy
- 4. Shire of Narrogin Alcohol and Drug Policy

Summary

Council's consideration is requested to adopt the draft Shire of Narrogin Public Health Plan. The Plan has been advertised seeking public comment. No submissions have been received.

The purpose of the Shire of Narrogin Public Health Plan (the Plan) is to protect, improve and promote public health and wellbeing for all residents and ratepayers in the Shire of Narrogin. The Plan's intent is to support all members of the community, through various life stages to enable good health and wellbeing to be enjoyed across a range of identified health issues.

Background

The Plan focuses on what the Shire can do directly within its functions and capacity, and through partnerships, to enhance public health, and recognises that many factors influence health and wellbeing, including those which occur within the social, built, economic and natural environments. In partnership with key health, community, education and government organisations and private industry, the Shire of Narrogin is committed to implementing a range of initiatives across Council functions that contribute to the health and wellbeing of individuals and families, particularly those most vulnerable and in need of support.

The development of this Plan has used an evidenced-based framework, supported by a sound understanding and acknowledgement of the many factors in our environments and residential areas that affect health and wellbeing.

The methodology used to develop this Plan included a policy alignment process to identify existing public health priorities within the Shire, the identification of community needs and aspirations, involvement of Shire of Narrogin staff to identify local public health risks, advice from key stakeholders on the issues affecting their clients and communities and the integration of local health data. Through this process a list of five priority health issues were identified and include:

- Environmental health protection;
- Alcohol and Drugs;
- Access to fresh food and nutrition;
- Mental health; and
- A more active lifestyle.

For those five identified priorities, set strategies and actions have been identified and fit under the broad priority areas of:

- Environmental Health Protection;
- Chronic Disease Prevention; and
- Promoting Positive Community Lifestyle.

It is expected that implementation of the Plan will occur through:

- the implementation of actions directly identified in this document; and
- the development and subsequent implementation of a range of action plans or existing plans that are called up, which reflect the policy directions and community issues identified in the Plan.

The Shire will measure and report against an agreed range of community health indicators to track outcomes over time. This will focus on improvements to health and wellbeing, partnerships and communication within the Shire of Narrogin.

Central to the development of this Plan is an acknowledgement of the need and value of integrated health planning and strong partnerships in the Shire of Narrogin. The nature of the Plan is dynamic, reflecting a commitment to work with partner organisations to progressively address priority health and wellbeing issues and to develop and implement a number of strategies under this Plan.

Consultation

Consultation has occurred as follows:

- Department of Health;
- Various government departments;
- Executive Management Team of the Shire;
- Manager Community Leisure and Culture; and
- Advertising via Facebook, the Shire's website and the Narrogin Observer for a period of 30 days.

Consultation undertaken has been in keeping with the principles established in Council Policy 1.12 Community Engagement.

Following advertising, no submissions were received.

Statutory Environment

The Public Health Act 2016, section 16 requires a local government to:

"A local government has the following functions in relation to the administration of this Act —

- (a) to initiate, support and manage public health planning for its local government district;
- (b) to develop and implement policies and programmes to achieve the objects of this Act within its local government district;
- (c) to perform the functions that are conferred on local governments by or under this Act;"

The Shire of Narrogin Public Health Plan meets the Shire's legislative obligations. WA State Legislation can be found on the website below:

https://www.legislation.wa.gov.au/legislation/statutes.nsf/default.html

Policy Implications

The initial draft Policies developed for the Plan are generic statements that explain the Shire's position to the subjects raised and as such, do not commit the Shire to any additional budgeting into the future. To assist the Plan in achieving its objectives, a number of policies have been developed. These include:

- Healthy Eating Policy the Shire of Narrogin recognises the impact healthy fresh food and good nutrition can have on residents' lives and the community in that it contributes positively to physical and mental health. In addition, a focus on food in a wider context such as food security, food systems and an awareness of the culinary aspects of food can strengthen the local economy and foster cultural and social connection. This policy will be further augmented by the Local Food Environments Plan for the Shire of Narrogin currently being developed in conjunction with Curtin University.
- Active Narrogin Policy the Shire of Narrogin recognises the importance of providing and facilitating opportunities for the community to engage in physical activities by offering accessible, safe and affordable facilities and services which meet the community-identified needs and encourages residents to be active;
- Alcohol and Drug Policy this Policy identifies the Shire's role in minimising the negative impacts
 of alcohol and drug use on the local community. It formalises Council's agreement to a harm
 minimisation approach, and demonstrates Council's commitment to create partnerships with other
 agencies to address community concerns;
- Environmental Health Policy to be developed. A policy that encourages residents to practice habits that lead to a better lifestyle and to a longer more enjoyable life; and
- Mental Health Policy to be developed as a policy that encourages people to ask RUOK, to listen
 with an open mind, encourage action and check in on a regular basis.

Financial Implications

The Policies and Plan largely reflects what we are doing now. Thus, the Plan mirrors and recommends continuation of the delivery of existing services, advocacy and communication, and as a result, there are only minor financial implications relative to this matter including officers' time, minor administrative and advertising costs.

Strategic Implications

Shire of Narrogin Strategic Community Plan 2017-2027		
Objective	2.	Social Objective (To provide community facilities and promote social interaction)
Outcome:	2.2	Build a healthier and safer community
Strategy:	2.2.1	Support the provision of community security services and facilities
Objective	3.	Environmental Objective (Conserve, protect and enhance our natural and built environment)
Outcome	3.1	A preserved natural environment
Strategy:	3.1.1	Conserve, enhance, promote and rehabilitate the natural environment

Comment/Conclusion

When gazetted in 2016, the Public Health Act 2016 required a local government to develop and implement a public health plan within five (5) years. That requirement has since been amended to require local governments to initiate, support and manage public health planning as well as develop and implement policies and programmes to achieve the objects of the Act.

The Plan meets the Shire's legislative obligations under the Act and aims to establish an integrated health and wellbeing planning process that fits into existing planning frameworks and strategies within local government and can support a wider local vision for a healthier community.

The Plan aims to identify the health and wellbeing needs of the community and establish priorities and strategies for a five-year period with a focus on the following key areas:

- Healthy People and Community: To guide and encourage our community to lead healthier lifestyles through the provision of lifestyle and educational opportunities.
- Healthy Places and Spaces: To provide healthy places and spaces to encourage and support healthy lifestyle opportunities.
- Healthy Partnerships: To develop collaborative partnerships with community, business, government, non-government and key stakeholders to improve health and wellbeing.

The Plan, whilst a stand-alone document, dovetails with the State Public Health Plan for Western Australia. Where possible, repetition with the State Plan has been kept to a minimum.

As well as containing the history of public health planning the document also details current health and socio-economic information from the 2011 census (the most current Socio-Economic Indexes for Areas (SEIFA) data available at the time of writing the Plan). That census reported that the Shire of Narrogin had a SEIFA disadvantage score of 932. A SEIFA score of 1,000 is considered the benchmark. Where specific health information was not available for the Shire of Narrogin the Plan has defaulted to the Wheatbelt region or the State.

The current Shire population of 5162 persons (2016 census) is made up of 48.8% male and 51.2% female with adults aged 65 and over accounting for just under 20% (18.2%) and children under 14 years 20.8%, with the mean age for the Shire being 40.

This document is meant to be a living Plan and will change in the future to reflect the community and the Shire's aspirations over time.

Even though the information presented in the Plan can be considered as statistics, it is in fact, a representation of the Narrogin community as a whole. The agenda for the future will be to get the lifestyle, socio-economic balance in the right mix for a healthy active community. In the Wheatbelt Region, Narrogin has achieved a great deal however there is room for improvement into the future.

Voting Requirements

Simple Majority

OFFICERS' RECOMMENDATION

That with respect to the Shire of Narrogin Public Health Plan, Council adopt the following:

- 1. The Shire of Narrogin Public Health Plan 2021 2026;
- 2. The Healthy Eating Policy;
- 3. The Active Narrogin Policy; and
- 4. The Alcohol and Drug Policy.



Public Health Plan 2021 - 2026

Table of Contents

Table of Co	ntents	2
Message fro	om the Shire President & Chief Executive Officer	4
Executive S	ummary	5
1.0 INTR	ODUCTION	6
2.0 ABO	UT THIS PLAN	7
2.1 Co	rporate Planning Framework	7
2.2 Co	mmunity Engagement	8
3.0 BAC	KGROUND	9
3.1 De	finition	9
3.2 Inte	ernational Context	9
3.2.1 W	/orld Health Organisation (WHO)	9
3.2.2 TI	he Ottawa Charter for Health Promotion	. 10
3.3 Na	tional Context	. 10
3.3.1 D	epartment of Health (Australia)	. 10
3.3.2 A	ustralian Sports Commission	. 11
3.4 We	estern Australia – State Context	. 11
3.4.1 D	epartment of Health (WA)	. 12
3.4.2 H	ealthway	. 16
3.4.3 A	ct-Belong-Commit – Mentally Healthy WA	. 16
3.4.4 D	epartment of Sport and Recreation	. 17
4.0 SHIR	E OF NARROGIN HEALTH PROFILE	. 20
4.1 Sh	ire Profile	. 20
4.2 He	alth and Wellbeing	. 20
4.3 Co	mmunity Profile	. 20
4.4 Po	pulation Overview	. 21
4.5 So	cio-Economic Status – Measure of Disadvantage	. 21
4.6 Ch	ronic Diseases	. 21
4.7 Life	estyle and Physiological Risk Factors	. 21
4.8 Ob	jectives and Policies	. 23
5.0 IMPL	EMENTATION, EVALUATION OF THE PLAN, REVIEW AND REPORTING	. 24
6.0 ACKI	NOWLEDGEMENTS	. 25

Our Vision:

To be a leading regional economic driver and a socially interactive and inclusive community.

Our Mission:

To provide leadership, direction and opportunities for the community.

Key Principles:

In achieving the Vision and Mission, we will set achievable goals and work with the community to maintain a reputation of openness, honesty and accountability. In doing so, we will:

- · respect the points of view of individuals and groups;
- build on existing community involvement;
- encourage community leadership;
- · promote self-reliance and initiative;
- · recognise and celebrate achievement;
- · support the principles of social justice; and
- acknowledge the value of staff and volunteers.

Message from the Shire President & Chief Executive Officer

The Shire of Narrogin is proud to present the Public Health 2021-2025. The plan has been developed to protect, promote, and improve public health and wellbeing in our community and we are committed to ensuring that the residents of the Shire have an acceptable level of health today and into the future. Health is important to each of us as individuals, to our families and to our communities and we hope to ensure that we all have the opportunity to enjoy our health to the fullest extent.

The development of the Public Health Plan has been a process of research and community consultation which has resulted in a roadmap for the people of Narrogin and their families to enjoy the benefits of a healthy community, lifestyle and environment. Traditional health protection initiatives will continue to occur while adopting a new focus on assisting the Local Health service providers and the State in preventing long term disease caused by poor lifestyle choices. Residents of the Shire will be encouraged to live healthy and fulfilling lives. The Shire is working towards having more opportunities for residents to engage in a healthy lifestyle and to make the choices that will lead them to greater physical, social, and mental health wellbeing while being a part of a growing and thriving community.

This Public Health Plan will assist Narrogin in being and continuing to be a place where social, cultural, and economic benefits promote the quality of life necessary to maintain a healthy lifestyle and environment. The Shire is committed to working with its stakeholders, including the State Government, to make the goals of this plan a reality and to fully realise the benefits of a healthy lifestyle, through the right choices in exercise, diet and community interaction to our community today and into the future. This Public Health Plan will guide our community along a path of health and wellbeing, which will be enjoyed by all residents now and into the future.

Leigh Ballard

Shire President

Dale Stewart

Chief Executive Officer

Executive Summary

The purpose of the Shire of Narrogin Public Health Plan (the Plan) is to protect, improve and promote public health and wellbeing for all residents and ratepayers in the Shire of Narrogin. The Plan's intent is to support all members of the community, through various life stages to enable good health and wellbeing to be enjoyed across a range of identified health issues.

The Plan focuses on what the Shire can do directly within its functions and capacity, and through partnerships, to enhance public health, and recognises that many factors influence health and wellbeing, including those which occur within the social, built, economic and natural environments.

In partnership with key health, community, education and government organisations and private industry, the Shire of Narrogin is committed to implementing a range of initiatives across Council functions that contribute to the health and wellbeing of individuals and families, particularly those most vulnerable and in need of support.

The development of this Plan has used an evidenced-based framework, supported by a sound understanding and acknowledgement of the many factors in our environments and residential areas that affect health and wellbeing.

The methodology used to develop this Plan included a policy alignment process to identify existing public health priorities within the Shire, the identification of community needs and aspirations, involvement of Shire of Narrogin staff to identify local public health risks, advice from key stakeholders on the issues affecting their clients and communities and the integration of local health data.

Through this process a list of five priority health issues were identified and include:

- Environmental health protection;
- Alcohol and Drugs;
- Access to fresh food and nutrition;
- · Mental health; and
- A more active lifestyle.

For those five identified priorities, set strategies and actions have been identified and fit under the broad priority areas of; Environmental Health Protection, Chronic Disease Prevention and Promoting Positive Community Lifestyle.

It is expected that implementation of the Public Health Plan will occur through:

- the implementation of actions directly identified in this document; and
- the development and subsequent implementation of a range of action plans or existing Plans that are called up, which reflect the policy directions and community issues identified in the Public Health Plan.

The Shire will measure and report against an agreed range of community health indicators to track outcomes over time. This will focus on improvements to health and wellbeing, partnerships and communication within the Shire of Narrogin.

Central to the development of this Plan is an acknowledgement of the need and value of integrated health planning and strong partnerships in the Shire of Narrogin. The nature of the Plan is dynamic, reflecting a commitment to work with partner organisations to progressively address priority health and wellbeing issues and to develop and implement a number of strategies under this Plan.

1.0 INTRODUCTION


The Shire of Narrogin Public Health Plan (the Plan) compliments the State Government's Public Health Plan.

The Shire of Narrogin recognises that good health is the cornerstone of a happy and connected community and is committed to creating an environment where it is easy for people to lead safe, happy and healthy lives.

This Plan is a five-year strategic document that meets the Shire's legislative obligations for the development of a local Public Health Plan under the WA Public Health Act 2016. This plan is intended to integrate with and 'value-add' to the Shire's core functions rather than duplicate existing plans and strategies across the organisation.

The approach adopted in developing this Plan has been guided by the 'Pathway to a Healthy Community', Department of Health 2017, Pathway to a Healthy community: a guide for councillors and local government, South Metropolitan Health Service, Perth, and recognises local government as the tier of government closest to the community in supporting and influencing the health and wellbeing outcomes. It promotes the range of services delivered by the Shire which help to establish many of the necessary conditions upon which good health and wellbeing is determined, see Figure 1 below

Figure 1: How local government can make a difference in health and wellbeing



Source: Improvement and Development Agency. The social determinants of health and the role of local government, UK 2010.

2.0 ABOUT THIS PLAN

This Plan meets the Shire's legislative obligations under the Western Australia's *Public Health Act 2016*, which aims to establish an integrated health and wellbeing planning process that fits into existing planning frameworks and strategies within local government and can support a wider local vision for a healthier community.

The Plan aims to identify the health and wellbeing needs of the community and establish priorities and strategies for a five-year period with a focus on the following key areas:

Key Areas:

1. HEALTHY PEOPLE AND COMMUNITY:

To guide and encourage our community to lead healthier lifestyles through the provision of lifestyle and educational opportunities.

2. HEALTHY PLACES AND SPACES:

To provide healthy places and spaces to encourage and support healthy lifestyle opportunities.

3. HEALTHY PARTNERSHIPS:

To develop collaborative partnerships with community, business, government, non-government and key stakeholders to improve health and wellbeing.

2.1 Corporate Planning Framework

The Plan aligns with and builds on the foundations of the **Integrated Planning and Reporting Framework**, as shown in the image below, and will operate as an informing strategy to the Shire's **Strategic Community Plan 2017-27**. This plan is intended to integrate with and 'value-add' to the Shire's core functions rather than duplicate existing plans and strategies across the organisation. (See Figure 2 below)

Figure 2: Integrated Planning



2.2 Community Engagement

This draft Plan will be advertised for community consultation and formed by the ideas and feedback gathered from the community, service providers, local organisations, businesses and government agencies, through various engagement processes.

The draft Plan has been developed through research, and consultation with the Wheatbelt Health Services and Shire staff including Planning ,Building Services and Community Development. It is intended to advertise the draft plan and seek community, Government and non-Government Organisations (NGO) feedback. Where appropriate that feedback will be fed into this Plan to identify opportunities to optimise the health and wellbeing of the community.

The Plan provides a framework for an integrated and collaborative approach that will support and enhance the community's ability to lead healthy, active and rewarding lives. It is designed to complement rather than duplicate Council's existing planning frameworks and strategies.

The following documents have been used to inform and/or complement this plan:

- SoN Strategic Community Plan 2017-2027
- SoN Corporate Business Plan 2020-2024
- Recreation and Community Facilities Strategy 2020
- Disability Access and Inclusion Plan 2018-2023
- SoN Public Art Strategy & Masterplan 2019.

3.0 BACKGROUND

3.1 Definition

The World Health Organisation (WHO) in 2016, defined health as "a state of complete physical, mental and social well-being and not merely the absence of disease or infirmity." In functional terms, health is a resource which permits people to lead an individually, socially and economically productive life.

Social commentator, researcher and writer on health and wellbeing, Richard Eckersley, describes community wellbeing in his book "Measuring Progress: Is Life Getting Better?" as the condition or state of being well, contented and satisfied with life. He describes wellbeing as having several components, including physical, mental, social and spiritual. Wellbeing can be used in a collective sense, to describe how well a society satisfies people's wants and needs.

For the purpose of this Plan, health and wellbeing refers to a state of physical, mental and social wellbeing, where individuals feel connected to their community and satisfied with their overall quality of life. Quality of life refers to the general wellbeing of a person or society, defined in terms of health and happiness rather than wealth.

An individual's health and wellbeing is impacted by a number of factors often outside of their control which fall into the social, economic, built and natural environments in which people live, work and play.

From a community perspective, positive levels of health and wellbeing can contribute to the level of social interaction and the vitality of a community. For example, it enables participation in sports, volunteering, arts, culture and other activities that connect the community. Of course, these activities also contribute to positive health and wellbeing. By contrast, poor health and wellbeing reduces this participation and brings with it the high costs of medical care and other community services.

A healthy community can be defined as one where people living within it come together to make life better for themselves and one another. One which connects people and resources, encourages communication, embraces diversity, fosters a sense of community, and shapes its future.

3.2 International Context

3.2.1 World Health Organisation (WHO)

The goal of the WHO, which was established in 1948, is to build a better and healthier future for people all over the world.

WHO has identified ten social determinants of health and wellbeing which should be addressed through policy at all levels – in government, public and private institutions to help create a healthy society:

- socio-economic status
- unemployment
- stress
- social support
- early life
- addiction
- social exclusions

- food
- work
- transport.

3.2.2 The Ottawa Charter for Health Promotion

The Ottawa Charter for Health Promotion (Charter) is an international agreement signed at WHO's First International Conference on Health Promotion in Ottawa, Canada, in November 1986. It launched a series of actions to improve world health by the year 2000 and beyond through better health promotion.

The Charter seeks action in five key areas:

- 1. Build healthy public policy;
- Create supportive environments for health;
- Strengthen community action for health;
- 4. Develop personal skills; and
- 5. Re-orient health services.

3.3 National Context

Australia's health system is considered world class, supporting affordable access to high quality medical, pharmaceutical and hospital services, while helping people to stay healthy through health promotion and disease prevention activities. The Australian Federal Department of Health is charged with the responsibility of overseeing Australia's health system.

3.3.1 Department of Health (Australia)

The Australian Government Department of Health (Department) has a diverse set of responsibilities, but all with a common purpose that is reflected in their vision statement:

"Better health and wellbeing for all Australians, now and for future generations."

The Department is committed to achieving its vision through working towards three strategic priorities:

- Better health and ageing outcomes and reduced inequality
- Affordable, accessible, efficient, and high-quality health and aged care system
- Better sport outcomes.

The Department has released a set of National Guidelines for *Physical Activity and Sedentary Behaviour* which includes recommendations for people of different ages.

Table 1 summarises these daily recommendations.

	Physical Activity	Sedentary Behaviour
0-5 Years	Move and play every day 1-3 Years – Physically active every day – 3 hours	Younger than 2 years – minimal time watching television or using electronic media. 2-5 years – less than 1 hour of electronic media.

6-12 Years	At least 60 minutes of physical activity (moderate and vigorous activities) 3 days a week – muscle/bone strengthening activities.	Less than 2 hours of electronic media.
13-17 Years	60 minutes moderate to vigorous activities every day. Include muscle/bone strengthening activities.	Limited to less than 2 hours of electronic media for entertainment.
18-64 Years	Be active on most days of every week. 150-300 minutes (moderate) or 75-150 minutes (vigorous) physical activity a week. Muscle strengthening activities at least twice a week.	

Table 1: National Guidelines for Physical Activity, Sedentary Behaviour and Nutrition

3.3.2 Australian Sports Commission

The Australian Sports Commission (ASC), established in 1985, plays a central leadership role in the development and operation of the Australian sports system, administering and funding innovative sport programs and providing leadership, coordination and support for the sport sector.

In December 2016, ASC funded the launch of a national population tracking survey called AusPlay. Data collected within the survey reveals that:

- participation in sport-related activity (i.e. team sports) tends to decline in children from the age of nine, and continues to decline until adulthood;
- participation in sport-related activity remains fairly constant in adults until around 35 years,
 when most adults retire from their chosen sport; and
- participation in non-sport related activities (i.e. walking, running, gym training) begins to increase from the age of 15, and then remains fairly constant throughout the life course.

This data shows that while sport remains an important form of physical activity throughout life, non-sport related activities become more important as we age.

3.4 Western Australia – State Context

WA Health manages the state's public health system and consists of the Department of Health (DoH), as well as a number of Health Service Providers and Health Support Services.

On 1 July 2017, the State Government introduced major changes to the public sector including a 40% reduction in government departments and a major service review in order to create efficiencies and deliver better services for the community. In line with these changes, the Department of Local Government Sport and Cultural Industries (DLGSC) was amalgamated with several other state government departments to form the Department of Local Government, Sport and Cultural Industries (DLGSCI). This department has a strong emphasis on enlivening

our communities and economy, as well as offering outstanding sporting and cultural experiences to local, interstate and international visitors.

These changes have created a lot of uncertainty in regards to various funding models, programs and professional networks. The Shire works closely with existing partners to try and maintain funding to support the implementation of this strategy over the next five years. In the event that existing funding agreements are impacted by this service review, the Shire will ensure that appropriate funds are still committed to improving community health and wellbeing.

3.4.1 Department of Health (WA)

Public Health Act 2016

The Public Health Act 2016 (PHA), together with the supporting Public Health (Consequential Provisions) Act 2016, is now law in Western Australia.

Key features of the PHA include:

- promoting public health and wellbeing in the community
- help prevent disease, injury, disability and premature death
- inform individuals and communities about public health risks
- encourage individuals and their communities to plan for, create and maintain a healthy environment
- support programs and campaigns intended to improve public health
- collect information about the incidence and prevalence of diseases and other public health risks for research purposes
- reduce the health inequalities in public health of disadvantaged communities.

To assist in meeting these key features, DoH has developed a State Public Health Plan (SPHP). The SPHP has 3 objectives:

- Objective 1 Empowering and enabling people to live healthy lives
- Objective 2 Providing health protection for the community
- Objective 3 improving Aboriginal health and wellbeing.

Objective 1

1.1 Healthy Eating	Foster environments that promote and support healthy eating patterns.
	Increase availability and accessibility of quality, affordable, nutritious food.
	Increase the knowledge and skills necessary to choose a healthy diet.
1.2 A More Active WA	Promote environments that support physical activity and reduced sedentary behaviour.
	Reduce barriers and increase opportunities for physical activity across all populations.
	 Increase understanding of the benefits of physical activity and encourage increased activity at all stages of life.
	4. Motivate lifestyle changes to reduce sedentary behaviour.

1.3 Curbing the rise in overweight and	Promote environments that support people to achieve and maintain a healthy weight.
obesity.	2. Prevent and reverse childhood overweight and obesity.
	Motivate behaviour to achieve and maintain a healthy weight among adults.
1.4 Making smoking	Continue efforts to lower smoking rates.
history.	Eliminate exposure to second-hand smoke in places where the health of others can be affected.
	3. Reduce smoking in groups with higher smoking rates.
	Improve regulation of contents, product disclosure and supply.
	5. Monitor emerging products and trends.
1.5 Reducing harmful	Change community attitudes towards alcohol use.
alcohol use.	Influence the supply of alcohol in accordance with the Liquor Control Act 1998.
	3. Reduce demand for alcohol.
	4. Promote environments that support people not to drink or to drink at low-risk levels.
1.6 Reduce use of illicit drugs,	Increase help seeking behaviour and reduce stigma around illicit drugs and emerging drugs of concern.
misuse of pharmaceuticals	Support state-wide evidence-based strategies to prevent and reduce illicit drug use and related harms.
and other drugs of concern.	Increase awareness of the harms associated with illicit drug use, while not being stigmatising.
	 Continue to mobilise communities and other stakeholders to work in partnership on evidence based prevention activities addressing drug use and related harm.
	 Develop personal skills, targeted public awareness and engagement regarding misuse of pharmaceuticals and other drugs of concern.
1.7 Optimise mental health and	Increase public awareness about mental health and wellbeing, and suicide prevention.
wellbeing.	Build community capacity to reduce stigma, increase awareness of where to go for help, and promote strategies to optimise mental health and wellbeing.
	 Create and maintain supportive environments that increase social connectedness and inclusion, community participation and networks.

1.8 Preventing injuries	Protect children from injury
and promoting	Prevent falls in older people
safer communities.	3. Reduce road crashes and road trauma
Communities.	4. Improve safety in, on and around water
	5. Reduce interpersonal violence
	6. Develop the injury prevention and safe communities sector
	7. Monitor emerging issues in injury prevention
	8. Promote sun protection in the community
	9. Prevent and reduce alcohol intoxication

Table 2: WA SPHP – objective 1 – Empowering and enabling people to live healthy lives

Objective 2

Policy Priorities Priority activities Maintain safe food and water. 2.1 Reduce exposure to environmental 2. Maintain healthy built environments. health risks Manage environmental hazards to protect community health. 4. Improve the environmental health conditions in remote Aboriginal communities. 1. Continue to administer, enhance and provide policy support 2.2 Administer public for public health legislative instruments, including: health legislation a) Public Health Act 2016 b) Health (Miscellaneous Provisions) Act 1911 and subsidiary legislation c) Food Act 2008 d) Medicines and Poisons Act 2014 e) Tobacco Products Control Act 2006 f) Liquor Control Act 1988. 1. Ensure public health emergencies are included in emergency 2.3 Mitigate the and disaster planning. impacts of public health 2. Maintain continuous improvement in the response to public emergencies health emergencies. 3. Strengthen the preparedness and resilience of communities against extreme weather events, with a focus on the most vulnerable in the community. 4. Establish a climate change adaptation plan to protect public health from the harmful health impacts of climate change.

2.4 Support immunisation	 Continue efforts to increase vaccination coverage for young children, adolescents and adults. Improve immunisation education and consent processes. Sustain mechanisms for the surveillance and follow-up of suspected adverse events following immunisation.
2.5 Prevention and control communicable diseases	 Coordinate state-wide surveillance of notifiable communicable diseases. Conduct and coordinate outbreak investigations of communicable diseases. Continue to support and enhance disease control prevention and education programs delivered by stakeholders, including access to hardware and equipment to prevent communicable diseases. Eliminate stigma and discrimination around sexually transmitted infections and blood-borne viruses. Maintain and improve partnerships with stakeholders engaged in communicable disease control activities.
2.6 Promote oral health improvement	Support activities that promote oral health

Table 3: SHPH – Objective 2 – Providing health protection for the community.

Objective 3

Policy priorities	Priority activities		
3.1 Promote culturally-secure initiatives and services	 Complement population-wide approaches with targeted programs that are culturally-secure and meet the needs of Aboriginal people. Ensure services, programs, and initiatives work within a holistic framework that recognises the importance of connection to country, culture, spirituality, family and community. 		
3.2 Enhance partnership with the Aboriginal community	 Ensure ongoing collaboration with the Aboriginal community to create a two-way transfer of skills and ensure that Aboriginal people's cultural rights, beliefs and values are respected in the development of health and wellbeing responses. Ensure a coordinated and collaborative approach to service delivery through knowledge exchange, information sharing and the pooling of resources, where possible. 		

	4 14/ 1 1 1 1 1 1 1 1 1 1 1 1 1 1 1 1 1
3.3 Continue to develop and promote	 Work closely and collaboratively with Aboriginal controlled organisations in the development and delivery of culturally secure responses.
Aboriginal controlled services	Ensure ongoing participation by Aboriginal controlled organisations in decision-making to take back care, control and responsibility of their health and wellbeing.
3.4 Ensure programs and services are accessible and equitable	 Ensure programs and services are physically and culturally accessible to Aboriginal people. Develop programs and services that are inclusive of the needs of Aboriginal people.
	Incorporate Aboriginal ways of working that facilitate the engagement of Aboriginal people.
3.5 Promote Aboriginal health and wellbeing as core business for all stakeholders	Ensure all relevant stakeholders consider and respond to the needs of Aboriginal people as part of their core business and not only through specific funded programs.
	Ensure services work together to acknowledge and address the impact of the cultural and social determinants of health.
	3. Enhance the capacity of the Aboriginal workforces.

Table 4: SPHP - Objective 3 - Improving Aboriginal health and wellbeing

The PHA will be progressively introduced and will eventually require all Local Government Authorities to develop a Local Public Health Plan. The local plan will be consistent with a new State Public Health Plan that is projected for development and release during Stage 5 of DoH's implementation of the PHA in three to five years.

In 2019, DoH released State 'Public Health Plan for Western Australia' following the 2017 release of the "First Interim State Public Health Plan for Western Australia" (Interim Plan), to provide Local Governments and agencies wanting to begin their local public health planning with a guiding document. The Interim Plan was followed in March 2018 by the Public Health Planning Guide for Local Government. This document provides guidance to local government on the evidence required to support the need for public health programs across the three public health objectives and their policy priorities (see Tables 2, 3 and 4 above).

3.4.2 Healthway

Healthway is an independent authority that reports to the Minister for Health and is considered the health promotion funding arm of the State Government. Healthway provides funding to a range of organisations across WA to support programs which encourage healthy lifestyles. This includes various health promotion initiative grants and sponsorships to promote health campaign messages, create healthy environments and increase participation in healthy activities.

3.4.3 Act-Belong-Commit – Mentally Healthy WA

Act-Belong-Commit (A-B-C) is a comprehensive community-based health promotion campaign by Mentally Healthy WA that encourages individuals to take action to protect and promote their own mental wellbeing. It also encourages community participation in mentally healthy activities delivered by community organisations. This evidence-based campaign was developed primarily

from research undertaken by Curtin University into people's perceptions of mental health and behaviours they believed protected and promoted good mental health.

The A-B-C guidelines for positive mental health provide a simple approach that individuals can adopt to become more mentally healthy:

- Act Keep mentally, physically and socially active: take a walk, read a book, stop to chat
- Belong Join a book club, take a cooking class, go along to a community event
- Commit learn something new, take on a challenge, volunteer.

3.4.4 Department of Sport and Recreation

Prior to the state government amalgamations in 2017, the former DLGSC published a document titled: "Sport and Recreation and Public Health: A Resource for community sector professionals working in local government", which describes how local government can contribute to improving community health and wellbeing. The priority issues and how local government can contribute are listed in Table 5:

Priority Issues	Local Government Contribution
Physical activity	Provision of sport and leisure facilities, programs and services including: gyms, swimming pools, indoor and outdoor courts and sport fields. Provision of parks and public open spaces, walk paths, cycle ways and nature trails. Maintenance of open space and council facilities to enhance safety and
	enjoyment.
Healthy eating	Regulation of foods available in council-managed facilities.
	Facilitation and development of community gardens.
Tobacco and alcohol control	Compliance with existing tobacco and alcohol policy Managing smoke-free facilities.
Compliance with existing tobacco and alcohol policy Managing smoke-free facilities	Provision of sport and leisure facilities, programs and services including sport fields and clubrooms, leisure centres, community centres, libraries, youth facilities, art centres, parks and community meeting places.
Social interaction	Community
Community education and events	Provision of health-related materials at council venues including community centres, leisure and aquatic centres and community events. Provision of club development officers / recreation officers to enhance club capacity and increase community participation Community engagement in event planning and management.
Urban planning Planning	Planning of quality parks and public open space integrated with urban form Community engagement in public space planning.

Environmental	Ensuring public open spaces and community facilities meet environmental
health	health guidelines and regulations.

Table 5: Priority issues and local government contributions

State Initiatives

The West Australian government funds a number of sport, recreation and well-being initiatives, which provide significant health outcomes for people of all ages. This is ongoing through National Sporting Organisations (NSO's) and State Sporting Associations (SSA's).

Sport and recreation funding

Opportunities for regional people to participate in sporting and active recreational activities.

Active Regional Communities (ARC) aims to increase the opportunities for regional people to participate in sporting and active recreational activities in regional Western Australia and is tailored to meet the ever-changing demands and challenges of sport and active-recreation groups within the nine diverse regions of Western Australia.

Available for:

- Community organisations
- Regional organisations
- Local governments
- State Sporting Associations
- Active recreation organisations
- Sport or active recreation clubs

<u>Funding through the DLGSCI is available through the following grant and subsidy schemes for all West Australians:</u>

- Active Regional Communities Grants
- Coach and Official Education Subsidy
- Community Sporting and Recreation Facilities Fund
- Country Sport Enrichment Scheme
- Every Club Grant Scheme
- Innovation Challenge Program
- KidSport
- North West Travel Subsidy
- Regional Athlete Travel Subsidy Scheme
- Regional Organisation Grants
- Sport Development Funding Program
- Targeted Participation Program
- WA Hiking Participation Grants.

Categories and amounts vary with each program.

Your Move

The previous DLGSC partnered with the Department of Transport (DoT) to introduce an innovative community-based behaviour change program aiming to help people find simple ways to get active. The program has been built on some of the elements of the DoT's previous TravelSmart and Living Smart programs, encouraging workplaces, schools and community to choose more active ways of getting around, increasing their level of physical activity.

Club Development Officer Scheme

The Club Development Officer (CDO) Scheme is a funding partnership between DLGSCI and WA local governments. The aim, through the Club Development Framework is to create a collaborative approach to club development by connecting State Sporting Associations, Regional Sport Associations, local government and community organisations to support sport and recreation clubs to become sustainable and deliver diverse opportunities to participate in physical activity in their local community.

Locally, this program was a partnership between the Shires of Narrogin, Wickepin, Cuballing, Wagin, Pingelly and Brookton to support and enhance the sustainability and capacity of sporting and recreation organisations. The program has in the past been delivered by the Shire's in conjunction with Community Resource Centres and assists local sport and recreation clubs in becoming sustainable organisations that continue to provide opportunities for locals of all ages to participate in a variety of sport and recreation.

The program was operated through the Shire's Community Development Officer.

KidSport

KidSport was launched by the previous DLGSC in 2011, as part of Sport 4 All, a \$20 million project aiming to increase participation in community sport and recreation throughout WA. KidSport enables eligible children aged 5-18 years to participate in community sport and recreation by offering them financial assistance towards club fees through a voucher system. DLGSCI partners with local governments across WA to administer the program locally through the provision of funding. The Shire has been involved in KidSport since 2012 and will continue the partnership with DLGSCI in the foreseeable future if funding continues.

4.0 SHIRE OF NARROGIN HEALTH PROFILE

4.1 Shire Profile

The Shire of Narrogin is located in the southern area of the Wheatbelt region of Western Australia and has a rich indigenous history as part of the broader Gnaala Karla Booja Region.

The Shire was first settled by europeans in the 1860's and was originally part of the Williams Road Board.

The townsite of Narrogin is located in the southern Wheatbelt agricultural region, 192 km south east of Perth and 32 km east north east of Williams. It is located on the Great Southern Railway, and when this line was opened in 1889, Narrogin was one of the original stopping places. The railway line was a private line, and the Company that built the line declared a private townsite here in 1891. The railway was purchased by the Government in 1896, and in 1897 Narrogin was gazetted as a government townsite. Narrogin is an Aboriginal name, having been first recorded as "Narroging" for a pool in this area in 1869. The meaning of the name is uncertain, various sources recording it as "bat camp", "plenty of everything" or derived from "gnargagin" which means "place of water".

The Shire of Narrogin Local Government area (LGA) covers an area of 1,630.6 square kilometres and borders the Shires of Cuballing, to the north, Wickepin to the east, Wagin and West Arthur to the south and Williams to the west. The Shire includes the following localities, Narrogin Township, Narrogin Valley, Boundain, Dumberning, Highbury, Hillside, Mingin, Nomans Lake and Yilliminning

4.2 Health and Wellbeing

Health is impacted by a number of factors, often outside the control of the individual. These factors are referred to as the social determinants of health and include socio-economic status, employment, income, education, housing, social support, access to health care, drug addiction, transport, food security and community safety.

From a community perspective, the health and wellbeing of the population contributes to social interaction and the vitality of the community. For example, it enables participation in sports, volunteering, arts, culture and other activities that bring the community together. By contrast, poor health and wellbeing reduces this participation and brings with it the high costs of medical care and other community services.

The Rural Health West publication – Outreach in the Outback – Wheatbelt – population and health snapshot, has identified specific areas of public health, including Population forecasts, Measure of disadvantage, Major Health Services, Maternal Health, Child and adolescent health, Adult health, eye health, ear health, mental health, hospitalisations and mortality.

4.3 Community Profile

The social determinants of health demonstrates that public health is closely linked with many other components of a community's profile. The following Population overview provides a snapshot of the Shire's demographic and social profile (from the 2016 Census Data).

4.4 Population Overview

The Shires population is currently 5162, according to the 2016 census with males making up 48.8% and females 51.2% of the population, with a median age of 40.

The proportion of adults 65 plus years old currently make up 18.2% of the population, however this is expected to double by 2026. Children aged 0 to 14 years make up 20.8% of the population. Based on the 2016 census Aboriginal people represented 6.3% of Narrogin's population. Generally, the Wheatbelt Aboriginal population has a younger age structure, with 50% of the population aged under 20.

4.5 Socio-Economic Status – Measure of Disadvantage

The Socio-Economic Indexes for Areas (SEIFA) measures a broad range of socio-economic indices from a baseline of 1,000, which summarise a variety of social and economic variables such as income, educational attainment, employment and number of unskilled workers. SEIFA scores are based on a national average of 1000 and areas with the lowest scores are the most disadvantaged. Based on 2011 Census data, the Narrogin township had a SEIFA Index of Disadvantage score of 932. The SEIFA score for Narrogin is the third highest in the Wheatbelt. The SEIFA index for Local Governments within the Wheatbelt Health Service Region ranged from 905 to 943.

ABS, 2033.0.55.001 - Socio-economic Indexes for Areas (SEIFA) 2016

4.6 Chronic Diseases

Many of the health conditions included in the HWSS are chronic diseases which usually have a number of contributing factors, develop gradually and have long lasting effects. Diseases such as cardiovascular disease, type 2 diabetes, respiratory diseases and some cancers contribute significantly to the burden of illness and injury in the community. Considerable potential exists to reduce the burden of disease. It is estimated that in WA in 2011, 435,000 years of healthy life were lost to premature death or living with a disability due to a chronic disease or injury. Injuries are also an important cause of death and disability and strategies to prevent chronic disease are often linked with injury prevention.

4.7 Lifestyle and Physiological Risk Factors

There are many factors that can influence a person's health, including genetics, lifestyle, age, environmental and social factors. Many chronic diseases and injuries are associated with a common set of modifiable lifestyle risk factors which can have either a positive effect on health, such as a high consumption of fruit and vegetables, or a negative effect, such as smoking, alcohol use and physical inactivity. These lifestyle risk factors also impact on the physiological risk factors such as high cholesterol, high blood pressure, and being overweight which are also related to chronic disease and are potentially modifiable.

General Population						
The Shire encompasses a number of localities, including Narrogin Townsite, Narrogin Valley, Boundain, Dumberning, Highbury, Hillside, Minigin, Nomans Lake and Yilliminning. The Shire covers an area of 1,630.6 square Kilometres.	Population of 5,162 people.	27.2% of residents were born overseas (England 4.3%, Philippines 2.1%, New Zealand 2.1%, South Africa 0.9% and India 0.7% the most common countries of birth outside Australia).	Median age of residents is 40 years.			
Employment and incom	e					
Labour force participation is 94.3%	5.7% were unemployed and looking for work compared to the Wheatbelt region of 6.2%.	The median weekly income of people is \$615.00 for Narrogin compared to the state average of \$724.00.				
Education and voluntee	ring	<u> </u>				
Of people aged 15 and over 12.8% had completed year 12 or equivalent.	23.6% of people have completed a tertiary qualification	26.9% people were involved in voluntary work for an organisation or group				
Housing						
61.3% of household own their own home.	33.2% of households rent, including from the government housing authority.	5.5% other tenure type.				
Transport	<u>I</u>	<u> </u>	1			
74.8% of people travelled to work by car as driver or passenger.	7.3% of people walked to work.	2.7% of residents worked at home.	1.2% travelled to work by public transport.			

4.8 Objectives and Policies

Objective 1 – Healthy Eating Policy – Attachment 1

Objective 2 – Active Narrogin Policy – Attachment 2

Objective 3 - Alcohol and Drug Policy - Attachment 3

Objective 4 – Environmental Health Policy – to be developed

Objective 5 – Mental Health – to be developed

Objective 6 – Local Food Action Plan – to be developed

5.0 IMPLEMENTATION, EVALUATION OF THE PLAN REVIEW AND REPORTING

Ongoing programs will continue to be implemented throughout the term of the Plan.

High priority new programs will be initiated by the financial year 2022/2023. An interim evaluation of the programs, outcomes and performance measures for each priority areas will be held in the financial year 2023/2024. Low priority new programs will be initiated between 2023 and 2026.

The Shire's staff will review the Plan at least annually or as required in accordance with the WA *Public Health Act 2016* to ensure it continues to respond to the needs of the community, and that it remains current.

The Senior Environmental Health Officer will coordinate the annual review in partnership with the Rural Health West - Wheatbelt Health Service.

An evaluation will occur at the end of the Plan cycle, in 2024, consisting of:

- Assessment of progress against outcomes for each goal within the Plan;
- Assessment of performance measures for each priority area;
- Review of key data for the Shire including the social profile, health status, health risk factors, health behaviours and population risk groups; and
- Review of implementation mechanisms for the Plan including partnership terms and arrangements with key stakeholders.

The Senior Environmental Health Officer will prepare and submit an annual report on progress and evaluation findings to the Chief Health Officer of the Western Australian Department of Health, if required.

6.0 ACKNOWLEDGEMENTS

The Shire of Narrogin would like to thank the following organisations for their assistance.

City of Rockingham – Community Plan Strategy – Health and Wellbeing Strategy 2018-2022

Shire of Collie – Public Health and Wellbeing Plan 2015 – 2018

State Public Health Plan for Western Australia - Objectives and Policy Priorities for 2019 - 2024

Useful Links used to develop this plan

Pathway to a Healthy Community', Department of Health 2017: https://ww2.health.wa.gov.au/-/media/Files/Corporate/general-documents/SMHS/Reports-and-Publications/SMPHU/Pathway-to-healthy-community-2017.pdf

Pathway to a Healthy community: a guide for councillors and local government, South Metropolitan Health Service, Perth: https://www.fsh.health.wa.gov.au/About-us/News/New-quide-for-local-government-offers-pathway-to-better-health

State Public Health Plan: https://ww2.health.wa.gov.au/-/media/Files/Corporate/general-documents/Public-Health-Act/State-public-health-plan/State-PH-Plan-2019-2024/State-Public-Health-Plan-WA.pdf

Public Health Planning for Local Government: https://ww2.health.wa.gov.au/-/media/Files/Corporate/general-documents/Public-Health-Act/State-public-health-plan/State-PH-Plan-2019-2024/State-Public-Health-Plan-WA.pdf

Public Health Planning Guide for Local Government: https://ww2.health.wa.gov.au/-/media/Files/Corporate/general-documents/Public-Health-Act/public-health-planning/Public-Health-Planning-Guide.pdf

Australian Bureau of Statistics:

https://quickstats.censusdata.abs.gov.au/census_services/getproduct/census/2016/quickstat/LGA56460

Wikipedia: https://en.wikipedia.org/wiki/Narrogin, Western Australia

1.1 Healthy Eating Policy

Statutory context Public Health Act 2016, Section 16

Corporate context Local Public Health Plan 2021-2026

History Adopted dd mmmm yyyy

Policy Statement

The Healthy Eating Policy will guide the Shire in advocating and or providing opportunities for the local community to access healthy and fresh foods, for the community to embrace healthy eating and nutritious food and to support local produce and businesses. This is consistent with the Council's vision of providing prosperity and growth as a regional centre.

The Shire of Narrogin recognises the impact healthy fresh food and good nutrition can have on residents' lives and the community in that it contributes positively to physical and mental health. In addition a focus on food in a wider context such as food security, food systems and an awareness of the culinary aspects of food can strengthen the local economy and foster cultural and social connection.

The Shire of Narrogin is committed to improving the health and wellbeing of its community through promoting a food system that is secure, healthy, sustainable, thriving and socially inclusive.

This Policy provides a vision and framework to guide coordinated action and decision making to ensure sufficient access to good food, now and into the future which meets the identified needs of the community.

A whole of Council collaborative approach will be applied to all aspects of delivering the Healthy Eating Policy - in researching, planning, designing, establishing, maintaining, operating and promoting opportunities for healthy eating, food security and support for local businesses. This Policy should be read in partnership with the Active Narrogin Policy.

The Healthy Eating Policy will drive the development of strong partnerships with various levels of government, external agencies and the private sector, so that the Shire's investment in the food sector and healthy eating can be leveraged and maximised by the community.

Policy Principles

The following guiding principles underpin this Policy. They are statements that articulate Council's shared values and serve as a basis for integrated decision making. The areas covered in the Policy are local food production and promotion and the need to create a demand for healthy food through awareness and education. The Policy also aims to ensure opportunities are available for all residents to access affordable healthy food options in order to achieve and sustain better health outcomes and a higher quality of life.

Advocacy

Council and the Shire continues to lead by example through the food that it purchases and makes available at functions and community events and by advocating for healthy food to be integrated in policies at all levels of government.

Health and Wellbeing for All

Opportunities will be explored to be engaged in the promotion of local food production and learning new skills to prepare healthy foods in the Shire are available to all people, regardless of age, cultural background, socio economic status or ability. In some instances this may result in programs and initiatives which target specific population groups, to support all members of the community increasing their potential for good health and wellbeing.

Working with Partners

Council and the Shire forges workable and negotiable partnerships with other levels of government, agencies and local community groups to ensure a range of opportunities are available for people to increase their awareness and levels of healthy eating and to support local produce.

An Informed and Educated Community

Council and the Shire communicates via a range of mediums to reach a broad cross section of the community and to ensure that people are fully aware of what options are available to choose, grow, prepare and serve nutritious and healthy food.

The Shire acknowledges that pursuing a healthy lifestyle starts with having an understanding of the short and long term health and wellbeing benefits of healthy eating.

Policy Objectives

The Shire of Narrogin will encourage and promote healthy eating through:

- Continuing to support the Gnarojin Community Garden and expanding community garden programs, utilising a range of management models.
- Supporting the development of farmers markets.
- Developing community partnerships to provide low-cost or no-cost cooking supplies, cooking classes and nutrition education and information.
- Investigating the development of publicised awards for corner stores/cafes/food premises that offer healthy foods in conjunction with Environmental Health and other external agencies.
- Developing healthy catering options for the Shire which applies to all Shire managed facilities and meetings.
- Encouraging sporting and community organisations to provide healthy options at canteens through the use of social marketing and local recognition strategies.
- Encouraging community events and festivals to have healthy food options available.
- Developing a localised healthy eating campaign focused on a specific local food product.
- Continuing to ensure the provision of safe food by regulation.
- Increasing the opportunities for residents, visitors and tourists to purchase local and regionally-produced food.
- Investigating the need to transport vulnerable groups to shops to enable them to purchase weekly groceries.
- Developing and maintaining annual and ongoing calendars to residents indicating key activities, services and information to support health and wellbeing initiatives.

Review

Council's strategies on increasing healthy food will be reviewed from time to time to ensure changing trends and needs are considered and the response to excess weight, especially obesity, as a major risk factor for cardiovascular disease and other chronic health conditions, engages appropriate and relevant stakeholders and the wider community.

- End of Policy

Notes

1.1 Active Narrogin Policy

Statutory context Public Health Act 2016, Section 16

Corporate context Local Public Health Plan 2021-2026

History Adopted dd mmmm yyyy

Policy Statement

The Active Narrogin Policy will guide Council's provision of opportunities for the community to be active, improve and maintain their health, and participate in structured and unstructured recreation and community sports activities, consistent with Council's vision of providing prosperity and growth as a regional centre.

The Shire of Narrogin recognises the importance of providing and facilitating opportunities for the community to engage in physical activities by offering accessible, safe and affordable facilities and services which meet the community-identified needs.

This Policy will inform the provision of recreation and sport facilities, delivery of programs and events and the creation of new open public spaces within the Shire, enabling community engagement in an active and healthy lifestyle.

A whole-of-Council approach will be applied to all aspects of delivering the Active Narrogin Policy - in researching, planning, designing, establishing, maintaining, operating and promoting recreation and sport opportunities.

The Active Narrogin Policy will drive development of strong partnerships with various levels of government, external agencies and the private sector, so that Council's investment in physical activity can be leveraged and maximised by the community.

Policy Principles

The following guiding principles underpin this Policy. They are statements expressing Council's shared values to inform shared decision-making with partner agencies, for delivering physical activity opportunities and promoting an active lifestyle in the community.

Maximum Participation

Council continues to provide the Narrogin Regional Leisure Centre as a multi-purpose facility that achieves multiple outcomes and aims to achieve maximum participation by the community.

Council prioritises the provision of community recreation and sport facilities catering for the general community, despite gender, age and physical capabilities.

Health and Wellbeing for All

Opportunities to be engaged in physical activity in the Shire are available to all people, regardless of gender, age, cultural background, socioeconomic status or ability. In some instances, this results in programs and initiatives being targeted at specific population groups, to ensure that all members of the community can reach their potential for good health and wellbeing.

Diverse recreation and sport opportunities are provided to meet the community's needs and interests. The Shire understands that not all residents wish to participate in organised sports and will continue to promote recreational opportunities appealing to a wide range of residents.

Working with Partners

Council and the Shire forges strong and sustainable partnerships with other levels of government, agencies, local community groups and sporting clubs to ensure a comprehensive range of opportunities are available for people to increase their levels, and improve their health and wellbeing.

An Informed and Educated Community

Council and the Shire communicates via a range of mediums to reach a broad cross-section of the community, and to ensure that people are fully aware of available recreation and sporting opportunities in the Shire.

The Shire is aware that pursuing an active and healthy lifestyle starts with an understanding of the short and long term health and wellbeing benefits of being physically active.

Policy Objectives

The Shire of Narrogin will encourage and promote physical activity through:

- Identifying and monitoring the current and future physical activity needs of the community in partnership with relevant stakeholders.
- Ensuring a safe environment, facilities and services to encourage physical activity.
- Providing unstructured recreation facilities and associated facilities, and security lighting for those facilities around the Shire.
- Providing reserves and facilities for structured community sport and recreation.
- Supporting sporting clubs and club development.
- Promoting shared and multi-use of community facilities.
- Offer a range of programs, activities and services from the Narrogin Regional Leisure Centre.
- Linking community structured sport and recreation activities with existing and new Leisure Centre-based programs and services. Increasing the community's knowledge and understanding of the health and social benefits of physical activity.
- Encouraging increased physical activity through active forms of transport, such as bicycle riding.
- Building partnerships with internal/external agencies to promote the use of existing and future community assets.
- Developing and maintaining an annual calendar to residents indicating key activities, services and information to support health and wellbeing initiatives.

Review

Council's strategies in relation to this Policy will be reviewed from time to time to ensure changing trends and needs are considered and appropriate and relevant responses to the needs of the community to encourage physical activity continue to be developed in consultation with the stakeholders and the wider community.

– End	of	Pol	icy
-------	----	-----	-----

Notes

1.1 Alcohol and Drug Policy

Statutory context Public Health Act 2016, Section 16

Corporate context Local Public Health Plan 2021-2026

History Adopted dd mmmm yyyy

Policy Statement

The Alcohol and Drug Policy will guide Council's provision of advocacy and services to minimise harm from alcohol and drugs. This Policy identifies the Shire's role in minimising the negative impacts of alcohol and drug use on the local community. It formalises Council's agreement to a harm minimisation approach, and demonstrates Council's commitment to create partnerships with other agencies to address community concerns.

Whilst the Shire of Narrogin has an important role to play in addressing the harm associated with drug and alcohol use, effective efforts need to be community wide.

Other than having an advocacy role, the Shire of Narrogin will facilitate and coordinate key stakeholders within the local government area to address alcohol management relating to legislative and planning responsibilities in areas such as development approvals for liquor licence venues, interventions and objections to licence applications, event risk management processes, provision of Section 39 and Section 40 (Liquor Control Act) certificate approvals, sport and community club alcohol policies and public building approvals and conditions.

The purpose of this Policy is to provide an overarching framework to guide thought and action in relation to alcohol and drug issues in the Shire.

Policy Principles

The following guiding principles underpin this Policy. They are statements expressing Council's shared values and serve to inform decision-making with partner agencies to address alcohol and drug use, and related issues.

Reducing Supply

When assessing new applications for alcohol premises within the Shire, the effects of alcohol supply and the link to increased alcohol-related harm or ill-health are considered in discussion with partner agencies.

Council also endeavours to support strategies designed to disrupt the production and supply of illicit drugs, or restrict access to legal drugs for those under legal age.

Reducing Demand

The Shire commits to strategies designed to prevent the uptake of harmful alcohol and drug use, including prevention and early intervention, in discussion with partner agencies.

Health and Wellbeing for All

The Shire understands that drug and alcohol use are not just health issues but also impact on social and mental health. The Shire uses evidence-based information to provide a whole-of-community and population health approach to these important issues. Alcohol and drug strategies will target all residents, including cultural and linguistically diverse and Indigenous populations.

An Informed and Educated Community

Council communicates via a range of mediums to reach a broad cross section of the community to ensure that people are fully aware of the negative effects of excessive alcohol and drug use.

The Shire is aware that pursuing a healthy lifestyle includes having an understanding of the short and long-term harm associated with alcohol consumption and drug use.

Working with Partners

The Shire forges strong and sustainable partnerships with other levels of government, agencies and local Alcohol and Drug support agencies to ensure a comprehensive range of opportunities and services are available for people to minimise harm from alcohol and drug use.

Policy Objectives

The Shire of Narrogin will encourage and promote alcohol and drug harm minimisation through:

- Accepting Council's role in providing leadership and coordination in ensuring comprehensive and balanced responses to alcohol and drug issues.
- Acknowledging that Council is not a direct provider of alcohol and drug support programs/initiatives, but is a strong advocate for the provision of appropriate services in the Shire.
- Stimulating and progressing community discussion of issues related to alcohol and drugs, through Council and Shire representation on relevant committees and forums.
- Committing to the Shire providing public health and safety services (e.g. sharps containers) to minimise the impacts of syringe use in the Shire.
- Planning community events from time to time that are alcohol free.
- Collaborating with all levels of government and community agencies to ensure effective, co-ordinated responses to alcohol and drug issues.
- Maintaining a commitment to addressing urban design and development assessment processes, which impact on alcohol and drug availability, supply and use.
- Providing a range of activities which foster skills through information, education, health promotion
 programs, community action and supportive environments, as well as diversionary activities for young
 and vulnerable populations.
- Building organisational capacity to incorporate harm minimisation principles in workplace systems, including a staff alcohol and drug policy.
- Developing and maintaining an annual and ongoing calendars to residents indicating key activities, services and information to support health and wellbeing initiatives.

Review

Council's strategies relating to its drug and alcohol response will be reviewed from time to time to ensure changing trends and needs are considered, and its response to alcohol and drug issues engages appropriate and relevant stakeholders and the wider community.

End of Policy

Notes

10.1.2 FINAL APPROVAL - BOUNDARY ENCROACHMENTS, LOT 1 (NO. 34) PARRY COURT, NARROGIN

File Reference	A334400
Disclosure of Interest	Neither the Author nor Authorising Officer have any Impartiality, Financial or Proximity Interests that requires disclosure.
Applicant	Chris and Lisa Fleay
Previous Item Numbers	Item 10.1.3, 24 July 2019 Res. 0719.005
	Item 10.1.5, 25 August 2021 Res. 0821.007
Date	9 November 2021
Author	Azhar Awang – Executive Manger Development and Regulatory Services
Authorising Officer	Dale Stewart – Chief Executive Officer

Attachments

- 1. Locality Plan
- 2. Plan of Property Encroachments

Summary

Council's consideration is requested after the closing date of public advertising for public comments in regard to the property encroachment of Lot 1 (No. 34) Parry Court, Narrogin over Reserve 20605 vested in the former Town of Narrogin for the purposes of "Recreation and Parkland", Reserve 37119 also vested in the former Town of Narrogin as Pedestrian Access Way (PAW) and portion of Parry Court road reserve.

Background

The proposal was previously considered by Council at its Ordinary Meeting held on 25 August 2021, whereby it resolved as follow:

"That, with respect to the property encroachments of Lot 1 Parry Court (no. 9), Narrogin over Reserve 20605 (Crown Land – Class A Reserve), Reserve 37119 (Pedestrian Access Way) and part of Parry Court road reserve. Council:

- 1. Advise the Department of Planning Land and Heritage, it supports the excision of Reserve 20605 and Reserve 37119 per the attached amended plan and amalgamated to Lot 1 Parry Court, Narrogin so as to formalise the property encroachments;
- 2. Support the public advertising of the proposed partial closure of Parry Court road reserve for the encroachment of the front property boundary fence to be amalgamated to Lot 1 Parry Court, in accordance with section 58 of the Land Administration Act 1997 and regulation 9 of the Land Administration Regulations 1998;
- 3. Support the public advertising of the proposed partial or full closure of the Public Access Way (Reserve 37119) pending the outcome of the public notifications period to the relevant state

- agencies and adjoining property owners, in accordance with section 58 of the Land Administration Act 1997 and regulation 9 of the Land Administration Regulations 1998;
- 4. Require the applicant to indemnify the Minister for Lands and/or the Shire of Narrogin, against all associated costs; and
- Advise the applicant that all costs associated with the above proposal will be at the cost to the applicant.
- 6. Note that at the conclusion of the advertising period, all submissions received will be presented for its further consideration."

At the conclusion of the advertising period for comments, two submissions were received, one from the Department of Water and Environmental Regulation, stating that it has no comment to provide and the other submission from the Department of Planning, Lands and Heritage (DPLH) stating that for the State to grant land tenure, it needs to comply with the provisions of the Native Titles Act 1993 and other legislative requirements. The DPLH also mentioned that the applicant will be responsible for the payment of all costs and disbursements associated with the grant.

Consultation

- A site meeting was held with the property owner, Planning Officer and the EMDRS.
- Discussion with officers from the Department of Planning, Lands and Heritage.
- Public advertising in the local paper, Shire's website, Facebook, Adjoining properties, Department
 of Planning, Lands and Heritage, Water Corporation, Telstra, Department of Communities, and
 Department of Water and Environmental Regulation.

Statutory Environment

Sections of the Acts, Regulations and/or Local Laws that apply to this item include:

- Planning and Development Act 2005 section 152 deals with reserve purpose.
- Land Administration Act 1997
 - Section 87 deals with the closure of the Pedestrian Access Way (PAW) and amalgamation of Crown Land.
 - Section 42 deals with Class A reserves.
 - Section 58 deals with closure of roads and PAW.
- Land Administration Regulations 1998 Regulation 9.
- Former Town of Narrogin Town Planning Scheme No. 2.

Policy Implications

Nil

Financial Implications

There may be costs incurred associated with the proposal such as officers' time in administering the process including advertising and notification to the relevant agencies. From the Shire's perspectives this include advertising for the closure of the portion of the laneway and the Parry Court Road reserve where the encroachments are. It is estimated that this would cost less than \$500.

From the State's perspective, the cost to the property owner includes, but is not limited to:

- Costs of negotiating and compensating native title parties and other existing land holders if applicable. The status of Native Title gets assessed for each Crown land parcel by the Department of Planning, Lands and Heritage, Land Management Team upon a formal application being assessed and handed over by the Acceptance Team;
- Applying for and approval of other statutory requirements, may include local government costs if the Shire has them in place and also planning/zoning amendments;
- Purchase price is determined by way of an independent valuation from Landgate that is made upon a formal submission. This is again made when the case is with the Land Management Team.
- Survey and plan preparation costs can only be determined at that point in time;
- Advertising and gazettal costs can also only be determined at that point in time;
- Registration and document preparation fees is dependent on what is required at the end of the process; and
- GST on any of the above.

Strategic Implications

Shire of Narrogin Community Strategic Community Plan 2017-2027		
Objective:	3.	Environment Objective (Conserve, protect and enhance our natural and built environment)
Outcome:	3.1	A preserved natural environment
Strategy:	3.1.1	Conserve, enhance, promote and rehabilitate the natural environment

Comment/Conclusion

The encroachments involved three areas, the Recreation and Parkland Reserve (Reserve 20605), the Pedestrian Access way (Reserve 37119) and Parry Court road reserve.

1. Recreation and Parkland Reserve (Reserve 20605)

The area of encroachment over Reserve 20605 is approximately 135m² of land, which includes the existing water tank, gazebo, landscaped area and fencing.

Reserve 20605 is a 'Class A Reserve' and therefore any amendment to it can be a long and complex process. Section 42 of the Land Administration Act 1997, covers Class A reserves, creating, changing etc. section 42(4) and (5) apply, whereby the Minister must cause that proposal to be laid before each House of Parliament and section 43(1) then applies. The Minister must also, not less than 30 days before acting under subsection (4) in relation to a class A reserve, advertise his intention so to act in a newspaper circulating throughout the State.

The Department of Planning, Lands and Heritage, Land Management Team after its initial assessment has proposed that the excision for encroachment from Reserve 20605, to be squared off for practical application. This has been conveyed to the property owner of Lot 1 Parry Court and is in agreement with the recommended proposal.

It is therefore recommended that Council supports the proposed excision of Reserve 20605 to be amalgamated to Lot 1 Parry Court, as per Attachment 2.

2. Pedestrian Access Way (Reserve 37119)

Reserve 37119 is a Pedestrian Access Way (PAW) and will be required to be closed or partially closed by the Shire. This land serves a connectivity function for the benefit of the community and may also contain utility/services infrastructure. The proposed PAW closure is treated the same way as a road closure, in accordance with section 58 of the Land Administration Act 1997, and regulation 9 of the Land Administration Regulations 1998. The total area of encroachment is approximately 25m².

The discussion with the property owner of Lot 1 (No. 34) Parry Court, was for a partial closure so as to allow the public access into the recreation reserve. The Shire in its initial enquiry through correspondence to the adjoining owner Lot 1611 (No. 9) Parry Court abutting the PAW, did not received any response after follow up letters in early January and February of this year.

After the close of the advertising period no objection was received for the proposed closure of the laneway and no interest was received from the property owner abutting the laneway to purchase the remaining portion of the laneway.

It is therefore recommended that the Shire supports the partial closure of the PAW for the encroachment of the laneway and to amalgamate to Lot 1 Parry Court.

3. Parry Court Road Reserve.

As identified on the aerial photograph, there also appears to be an encroachment from 34 Parry Court into the road reserve of Parry Court. In order to close a portion of this road and to include the encroachment into the adjoining freehold (Lot 1 Parry Court), the Shire must comply with its statutory requirements under both section 58 of the Land Administration Act 1997 and regulation 9 of the Land Administration Regulations 1998.

The total area of encroachment over the road reserve is approximately 14m².

In view of the above encroachments and the advice received from the Department of Planning, Land and Heritage, and that there were no objections received for the proposal, it is recommended that Council supports the partial closure of Parry Court road reserve, partial closure of the PAW and the proposed excision of Reserve 20605 to be amalgamated to Lot 1 Parry Court.

Voting Requirements

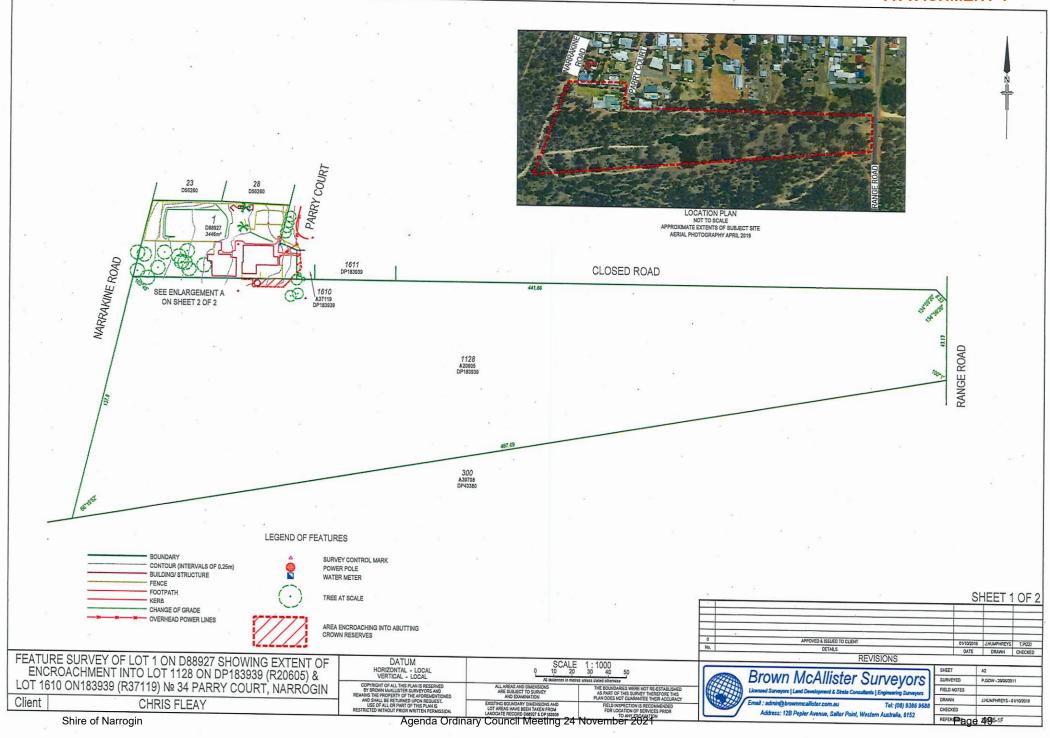
Simple Majority

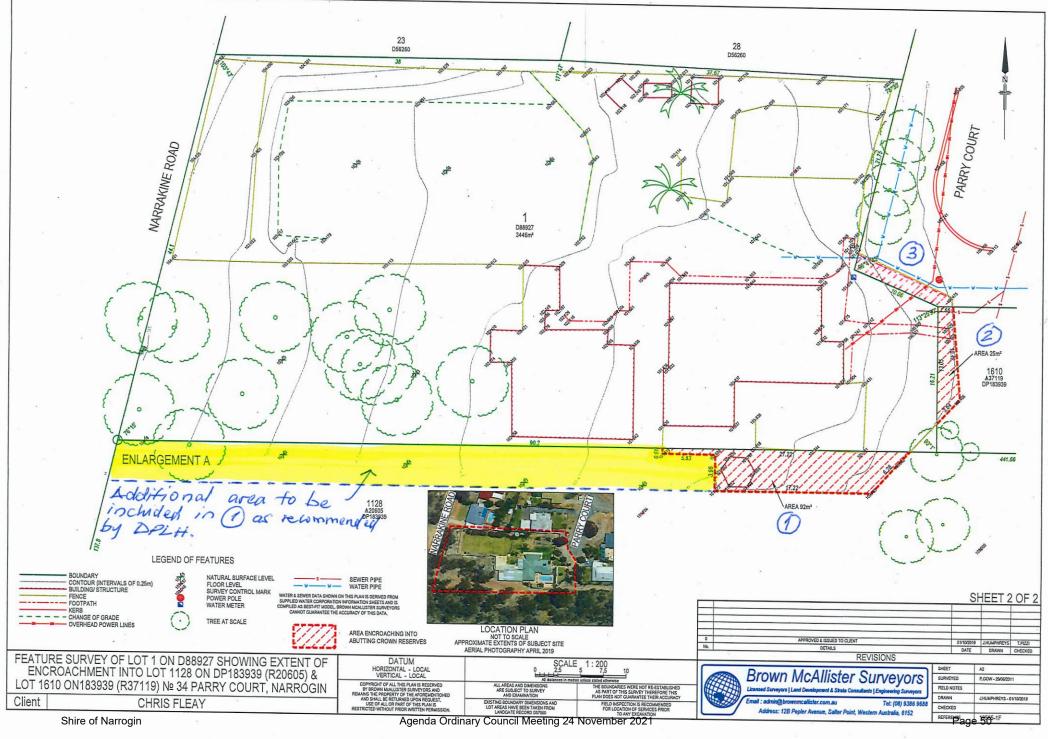
OFFICERS' RECOMMENDATION

That, with respect to the property encroachments of Lot 1 Parry Court (No. 34), Narrogin over Reserve 20605 (Crown Land – Class A Reserve), Reserve 37119 (Pedestrian Access Way) and part of Parry Court road reserve, Council:

- 1. Advise the Department of Planning Land and Heritage, it supports the excision of Reserve 20605 and Reserve 37119 per the attached amended plan and amalgamated to Lot 1 Parry Court, Narrogin so as to formalise the property encroachments;
- 2. Support the proposed partial closure of Parry Court road reserve for the encroachment of the front property boundary fence to be amalgamated to Lot 1 Parry Court, in accordance with

- section 58 of the Land Administration Act 1997 and regulation 9 of the Land Administration Regulations 1998;
- 3. Support the proposed partial closure of the Public Access Way (Reserve 37119) for the encroachment of the property boundary fence to be amalgamated to Lot 1 Parry Court, in accordance with section 58 of the Land Administration Act 1997 and regulation 9 of the Land Administration Regulations 1998;
- 4. Require the applicant to indemnify the Minister for Lands and the Shire of Narrogin, against all associated costs; and
- 5. Advise the applicant that all costs associated with the above proposal will be at the cost to the applicant.





10.1.3 MOTOR VEHICLE SALES PREMISES AT NO. 4 KIPLING STREET, NARROGIN

File Reference	A261300
Disclosure of Interest	Neither the Author nor Authorising Officer have any Impartiality, Financial or Proximity Interests that requires disclosure.
Applicant	Wagin Motors Group
Previous Item Numbers	Nil
Date	15 November 2021
Author	David Johnston – Planning Officer
Authorising Officer	Azhar Awang – Executive Manager Development and Regulatory Services

Attachments

- 1. Cover Letter
- 2. Site Plan
- 3. Response Letter
- 4. Wagin and Katanning Signage

Summary

Council is requested to consider an Application for Planning Consent for the establishment of a Motor Vehicle Sales Premise at Lot 40 (No. 4) Kipling Street, Narrogin.

Background

On 12 October 2021, the Shire of Narrogin received a letter from Wagin Motors Group informing the Shire of their intent to open a Motor Vehicle Sales premise at No. 4 Kipling Street. A subsequent Application for Planning Consent was received on 10 November 2021.

The proposal is to sell second hand vehicles with a sale value of below \$10,000. It is anticipated that there will be no more than 14 vehicles displayed on the premises. There will be a total of three (3) staff at any one time.

Although a permitted use in the scheme, the application is presented to Council to consider variations to the provisions of the Scheme.

Consultation

A site visit was undertaken on 10 November 2021 by:

- Planning Officer; and
- Executive Manager Development and Regulatory Services.

Kipling Street is under the jurisdiction of Main Roads and may require comments from Main Roads WA. However, based on the previous use of the land as a tyre shop, it is considered unlikely that there will be a significant increase in the volume of traffic egressing and ingressing the property.

Further consultation to surrounding lot owners is not required by the Scheme as the use is permitted, there are no variations to setbacks and there is limited noise increases.

Statutory Environment

Sections of the Acts, Regulations and/or Local Laws that apply to this item include:

- Former Town of Narrogin Town Planning Scheme No. 2 (FTPS2)
 - o Other Commercial Zoning Table; and
 - o Clause 3.2.

Policy Implications

Nil

Financial Implications

An Application for Planning Consent Fee of \$147 has been paid to the Shire of Narrogin.

Strategic Implications

Shire of Narrogin Strategic Community Plan 2017-2027		
Objective:	1.	Economic Objective (Support growth and progress, locally and regionally)
Outcome:	1.1	Growth in revenue opportunities
Strategy:	1.1.1	Attract new industry, business, investment and encourage diversity whilst encouraging growth of local business
Strategy:	1.1.2	Promote Narrogin and the Region
Objective:	3.	Environment Objective (Conserve, protect and enhance our natural and built environment)
Outcome:	3.4	A well maintained built environment
Strategy:	3.4.1	Improve and maintain built environment

Comment/Conclusion

Zoning

Lot 40 (No. 4) Kipling Street, Narrogin is zoned "Other Commercial" under the FTPS2. The Policy Statement for the zoning is as follows:

"Primarily for showroom and warehouse uses. Where such uses do not involve direct sales to the public, e.g., uses other than motor vehicles and marine sales premises, carparks, storage of bulky furniture and the like, the parking standard may be reduced at the discretion of the Council."

The proposed Motor Vehicle Sales premise falls under the definition of 'Motor Vehicle & Marine Sales Premises', which:

"means land and buildings used for the display and sale of new or second-hand motorcycles, cars, trucks, caravans and boats or any one or more of them and may include the servicing of motor vehicles sold from the site."

Such use is listed as a 'P' use under the 'Other Commercial' zone, which means:

"Use permitted subject to compliance with Development Standards."

Ordinarily, such an application would not require Council's discretion, but the proposal does include variations that warrant Council's discretion.

Noise

It is expected that noise levels will only increase slightly over the current vacant use. The exclusion of any car servicing will keep levels at a minimum and the new noise is expected to come from car deliveries and from customers parking. The most recent use of the premises was as a car tyre service centre which would have been noisier than the proposed use.

Parking

Given the policy statement as quoted earlier in the Zoning section of the report, because the premises is to provide direct sales to the public, any variation to the parking requirements is subject to Council's discretion.

The required minimum car parking as per FTPS2 is 1 bay per 45m² of gross floor area or display area. The approximate display area is 415m² and so the visitor bays required is 9 bays.

The site is smaller than other Motor vehicle sale premises in town. This has resulted in parking constraints on site. There are two areas that have been earmarked for customer parking. The rear of the building and two bays at the eastern entrance off Kipling Street. The area at the rear would be able to fit three cars in tandem. Because of this, it is recommended that this area not be used for customer parking. Additionally, the applicant has claimed that it has been a rare occurrence for there to be more than two customers on site at any one time.

It is recommended that Council include a condition for a carparking plan to show the location of parking bays, required turning circles.

Right of Way

There is an existing rear laneway that currently provides rear access to the surrounding properties. The applicant is proposing to use the rear laneway to provide access to the rear parking for their staff.

Landscaping

FTPS2 requires that developments in the Other Commercial zoning provide landscaping to 20% of the lot size. Clause 3.4.2 of FTPS2 is as follows:

3.4.2 "LANDSCAPING

- a) The landscaping requirement shown in the Development Table or referred to in the Scheme means an open area designed, developed and maintained as garden planting and areas for pedestrian use and at the discretion of the Council, it may include natural bushland, swimming pools and areas under covered ways, but garbage collection and handling spaces, playing fields and other open storage areas and recreational buildings and amenity buildings shall not be included.
- b) The Council may in a landscaped area encourage the use of gravel, pebble and similar hard materials and the planting of trees, shrubs or ground cover that require little maintenance.

- c) Where a proposed development utilises less than fifty per cent of the allowable plot ratio, the Council may reduce the landscaping requirement, provided that the landscaping requirement shall be required proportionately as subsequent development occurs.
- d) A requirement of the landscaping is that one tree capable of growing to a height of three metres or more shall be planted for every ten square metres of landscape area, but the Council may relax this requirement in the case of residential land use.
- e) No person shall, unless the Council otherwise approves, occupy any buildings forming part of an approved development until the required landscaping has been constructed and planted."

Due to the small amount of space available on the lot, the applicant has requested that this requirement be reduced. The applicant plans to upgrade existing landscaping on the western side of the lot with new trees and gravel.

It is recommended that Council include a condition for a landscaping plan to show the location and name of new trees, plants, other landscaping features and their locations.

Signage

In terms of signage, the applicant proposed the following:

- Usage of the existing freestanding sign pole for company logo; and
- Signage along the top of the showroom of a similar standard to the ones in Wagin and Katanning for consistent branding. See attachment 4.

The signage will not be illuminated.

Works

The existing building is not heritage listed. Proposed interior works to the building include new ceilings to convert former workshop areas into showrooms and installing large glass windows and doors to replace the boarded-up windows, small doors and metal roller doors. The proposed works will encourage natural lighting and will be an improvement to the interior and streetscape.

Voting Requirements

Simple Majority

OFFICERS' RECOMMENDATION

That with respect to the Application for Planning Consent for a Motor Vehicle Sales Premise at Lot 40 (No. 4) Kipling Street, Narrogin, Council grant planning consent, subject to the following conditions:

- 1. The approval shall expire if the development permitted is not completed within two years of approval, or within any extension of that time which, upon written application (made before or within 21 days after the expiry of the approval) to the Shire is granted by it in writing.
- The development approved shall be in accordance with the plans and specifications submitted with the application and these shall not be altered or modified without the prior written approval of the Chief Executive Officer.

- 3. Any use, additions to and further intensification of any part of the development or land which is not in accordance with the original application or conditions of approval shall be subject to a further development application and consent for that use.
- 4. All drainage run-off associated with the development shall be contained on site or connected to the Shire's storm water drainage system to the satisfaction of the Chief Executive Officer.
- 5. The applicant to submit a Landscaping plan, detailing the species selection, materials and location, and implemented within three months of occupancy, to be maintained for the duration of the development, to the satisfaction of the Chief Executive Officer.
- 6. The applicant to submit a car parking plan to show the location of parking bays and required turning circles, to the satisfaction of the Chief Executive Officer.
- 7. The use permitted shall not cause injury to or prejudicially affect the amenity of the locality by reason or appearance or the emission of noise, vibration, odour, vapour, dust, waste water, waste products or otherwise.
- 8. Washdown area and the potential risk of hydrocarbon and chemical spills/leaks are separated from stormwater and contaminants are to be disposed of to the satisfaction of the Department of Water Environmental Regulation, in accordance with DWER's Water Quality Protection Note 28 'Mechanical Servicing and Workshops' (September 2013) (WQPN 28).
- 9. The proposed signage shall be in accordance with the approved plans.
- 10. Any outside lighting to comply with Australian Standard AS4282-1997 for the control of obstructive effects of outdoor lighting and not spill into any residential premises.

Advice Note:

- Any additional signage, not approved in the conditions above, are subject to a separate sign application in accordance with the Shire of Narrogin's Public Places and Local Government Property Local Law 2016.
- 2. Should any waste water be discharged to sewer, the applicant be advised that they may require a Trade Water permit from the Water Corporation.

Michael Catherwood

T/As Wagin Motors and Katanning Motors

25 Tavistock Street Wagin WA 6315

PO Box 151 Wagin WA 6315

171 Clive Street, Katanning WA 6317

e-mail: michaelc1wagin@gmail.com

Mobile: 0409 688 014

ABN: 36 685 569 353

e-mail: michaelc1katanning@gmail.com Lic: MD27818

11th October 2021

Ph: (08) 9861 2303

Chief Executive Officer Town of Narrogin 89 Earl Street NARROGIN WA 6312

Shire of Narrogin RECEIVED Directed to DAVID DALE 12 OCT 2021 212519 Ref No. Property File A 26 Subject File

Dear Sir,

RE:

PROPOSED NEW BUSINESS:

NARROGIN MOTORS

PROPOSED ADDRESS:

4 KIPLING STREET, NARROGIN 6312

It is our intention to open a vehicle sales outlet at the above address subject to planning consent and statutory licensing approvals from the Department of Mines Industry Regulation and Safety.

The owner is currently addressing issues of overdue maintenance on the property. Our intention would be to generally improve the visible aspects of the property internally and externally having regard to the local by-laws regarding commercial premises. Should you wish to have a site meeting to discuss our intentions to meet your requirements we would happily make ourselves available at a suitable time.

This property has previously been used as a vehicle sales outlet, service station and tyre fitting shop amongst many other uses. We strongly feel that we offer a new business to town that is both beneficial for consumers and the town alike.

As part of a privately owned highly regarded local group of businesses that values its reputation above all else specializes in low cost, well prepared good quality vehicles, we feel that we will provide a service that is not currently available in Narrogin. Our core market will be used vehicles under \$10,000. Through affiliation with several new vehicle franchises we also access to a large range of affordable new vehicles.

We see as has happened in both Wagin and Katanning our presence creates new job opportunities, improves street frontage presentation and support to local businesses by utilizing their specialties. We are noted as good corporate citizens and importantly we contribute to the town from which we earn our living.

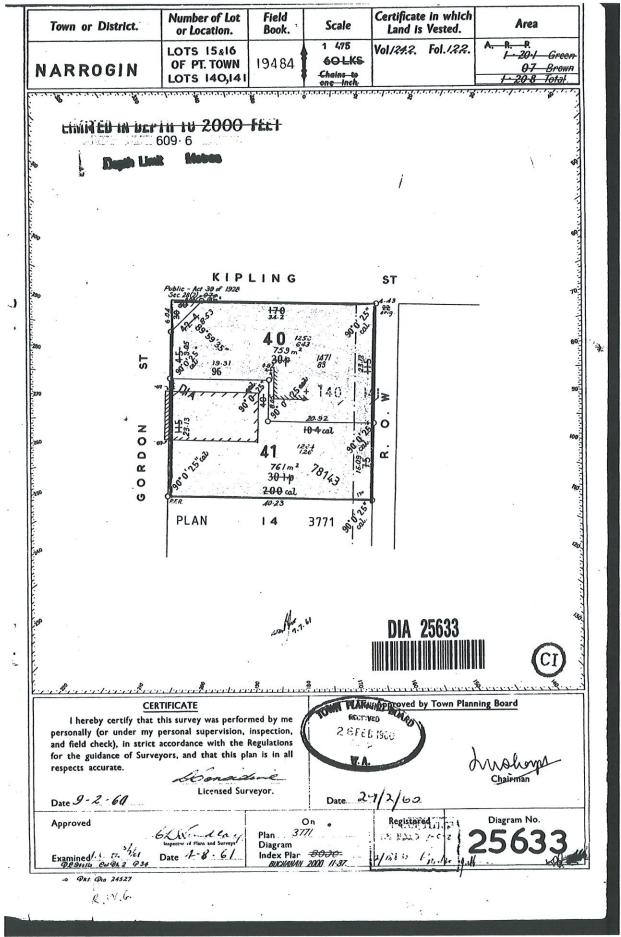
It is our intention to commence trading on the 2^{nd of} January 2022 should you approve our application.

If you require any further information, please feel free to contact Karen Agnew on 0439 950 785 anytime.

Yours sincerely,

General Manager.

ATTACHMENT 2



LANDGATE COPY OF ORIGINAL NOT TO SCALE 09/11/2021 03:28 PM Request number: 62797522

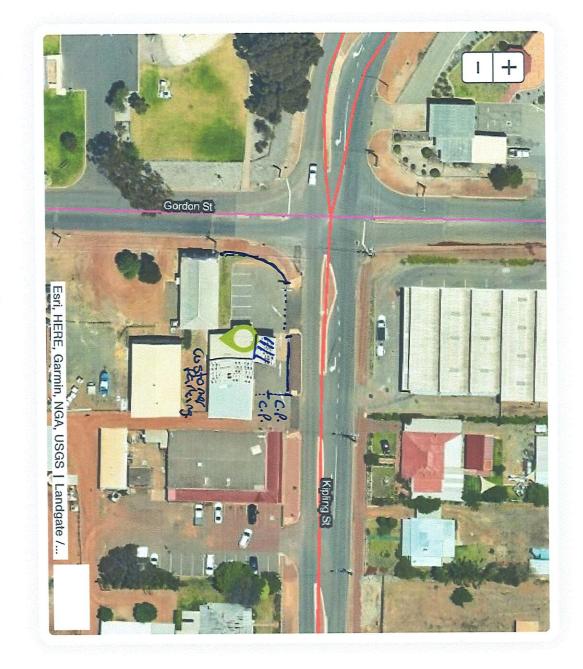
Landgate
www.landgate.wa.gov.au

11 = No longer there

= Rost + wire fence

... = chain

C.P. = Customer Parking



David Johnston

From:

David Johnston

Sent:

Tuesday, 9 November 2021 9:59 AM

To:

michaelc1wagin@gmail.com

Cc:

Azhar Awang

Subject:

Narrogin Motors - Lot 40 (No. 4) Kipling Street

Attachments:

Application for Planning Consent (FDRS005).pdf

Hi Karen and Michael

I have read your letter and undertaken a preliminary assessment against our town planning scheme. The proposal does require a Planning Application to be submitted.

In order for us to assess and determine your application, you will need to submit the attached application form and provide details on the following:

- Provide a site plan showing how you will use the lot (this includes any works, carparking, demolition, construction.
 - o If there are major works and construction, please provide elevations and floor plans too.
 - o Site plan needs to show customer parking, staff parking and parking of vehicles for sale.
- Details on what type of signage will be installed (where, sign sizes, will they be illuminated, what will they look like?
- Do you plan on painting the building? What colours?
- How many employees will work at the dealership? Total amount and how many at any one time.
- Will there be any vehicle servicing on site?
- There is an additional use available on this lot for a petrol station, will cars be fuelled on site or is your proposal purely for sales and/or service?
- Are you proposing any fencing in the front of the lot?

Please ensure your application complies with the following:

- All car parking to be provided on site and shown on the site plan, including ingress and egress from the property. The Planning Scheme requires one bay per 45m² of gross floor area or display area.
- Landscaping minimum of 20% of lot area. Council can vary this down when there are space constraints. Likely the case considering the smaller size of this lot.
- Compliance with Clause 3.2 of the Scheme General Provisions for Business and Industrial Zones:
 - 3.2.1 "ACCESS FOR LOADING AND UNLOADING VEHICLES
 - a) No land or buildings shall be developed unless provision is made for an area clear of the street for the purpose of loading or unloading goods or materials.
 - b) The Council will seek to ensure that the majority of servicing vehicles will be able to leave and enter the street in a forward direction.
 - c) It is expected that any access way shall be not less than 4.5 metres wide but in exceptional circumstances the Council may permit an access way of lesser width but not less than 3.0 metres and then only when a one-way system can be established.
 - 3.2.2 PROVISIONS OF PARKING AND LOADING AND UNLOADING
 - In all zones, parking, loading and unloading and access, complete with necessary drainage, signs and marking as required by the Council, shall be provided prior to any occupation of the development or at such time as may be agreed in writing between the Council and the developer. Such areas shall be maintained to the satisfaction of the Council.
 - 3.2.3 HEIGHT OF BUILDINGS
 - a) Within the Scheme Area no building shall be constructed in excess of two storeys or 8.0 metres overall, whichever is the greater, above natural ground level.

- b) For the purpose of this Clause, the height of a wall shall be defined as that contained in the Residential Planning Codes.
- c) Notwithstanding the provisions of the above paragraph the Council may, after following the procedures set out in Part 6.3 relating to special approval, grant approval for the construction of a building higher than the maximum specified.

3.2.4 BUILDING MATERIALS

No person shall in any Other Commercial or Industrial Zone erect any building or part of a building which is used as an office unless it is constructed of a material approved by the Council.

3.2.5 SCREENING OF STORAGE AREAS

No person shall in any Other Commercial or Industrial Zone use any land for open storage purposes unless it is screened from public view by a fence, wall or planting; the siting and height of which to be approved by the Council.

3.2.6 MOTOR VEHICLE WRECKING

A person shall not in any Industrial Zone, store, or permit to be stored or to remain on any land, any disused motor vehicles, old motor vehicles, or old machinery or any parts thereof:

- a) over an area of land exceeding one hectare;
- b) in any number exceeding 1,500 per hectare where the vehicles have been reduced by pressure or other process to a volume of two cubic metres or less or exceeding two hundred per hectare where they have not been so reduced; or
- c) unless they are placed in neat rows not exceeding two metres in height."

Given the variations required to make this proposal work on what is a smaller site than most vehicle sale and service premises, it is likely that the proposal will need to go to Council for their determination.

If you have any questions about this advice or any other questions, please don't hesitate to contact me.

Kind regards

David

MICHAEL CATHERWOOD T/AS-WAGIN MOTORS/KATANNING MOTORS

MD 27818

LIC:

PO BOX 151 WAGIN WA 6315

25 TAVISTOCK STREET

WAGIN WA 6315

ABN: 36 685 569 353

171 CLIVE STREET

KATANNING WA 6317

PH: 0409 688 014

Town of Narrogin David Johnston

Planning Officer 89 Earl Street

NARROGIN WA 6312

10th November 2021

Dear David,

As per your email regarding our application.

- 1. Attached are documents supporting our site plan.
- 2. Attached are photographs of proposed signage in keeping with our other premises.
- 3. We plan on painting the exterior of the building white and removing the paint from the existing windows to facilitate natural light.
- 4. There will be no servicing of vehicles on site. We intend to sub-let all mechanical work to existing business in the locale.
- 5. We shall not use the site as a petrol station, nor will we be fueling any vehicles on site.
- 6. Fencing will be done, please see attached documentation for imagery. Fencing shall be completed to a height not exceeding 1m and steel wire shall be 300mm apart held onto 2" galvanized posts.
- 7. We have allocated 2 parking sites as per attached aerial photograph.
- 8. There is an area of current landscaping which shall be maintained and enhanced.

As for Compliance with Clause 3.2 of the Scheme – General Provisions for Business and Industrial Zones: we shall comply with all regulations related to parking and loading. There is no construction planned other than the proposed fencing.

We are a small boutique vehicle sales outlet and do not require a large space from which to operate. Much of our business is completed off site.

Yours kindly,

Karen Agnew.

General Manager.

ATTACHMENT 4





10.2 TECHNICAL AND RURAL SERVICES

10.2.1 PLANT & FLEET REPLACEMENT ASSET MANAGEMENT PLAN 2021 - 2031

File Reference	23.13.1	
Disclosure of Interest	Neither the Author nor Authorising Officer have any Impartiality, Financial or Proximity Interests that requires disclosure	
Applicant	Nil	
Previous Item Numbers	Item 10.1.063, Ordinary Council Meeting 24 June 2017, Resolution 0617.075	
Date	19 October 2021	
Author	Torre Evans – Executive Manager Technical & Rural Services	
Authorising Officer	Dale Stewart – Chief Executive Officer	
Attachments 1. Plant & Fleet Replacement Asset Management Plan 2021 – 2031		

Summary

Council is requested to receive the Plant & Fleet Replacement Asset Management Plan 2021-2031 (PFRAMP), adopt the Ten Year Plant Replacement Program 2021-2031 and consider amending several fees and charges for plant identified in Appendix 2 of Attachment 1.

The proposed PFRAMP is presented to Council to demonstrate a planned and sustainable approach to the Shire's plant and fleet replacement taking into consideration optimum time of replacements, realistic funding required to sustain such a program and to inform future budgeting process including the Shire's Long Term Financial Plan.

Background

At Councils Ordinary Meeting held 24 June 2017, Council resolved to adopt a Ten Year Plant Replacement Program.

The presented PFRAMP is an updated revision of the current Ten Year Plant Replacement Program, and is a detailed study into one of the Shire's most valuable assets that allows the Shire to provide services to the community in maintaining current assets i.e. roads, foot paths, drainage, earth works, buildings and transport in general, across multiple departments.

Consultation

With respect to Attachment 1 – PFRAMP, consultation occurred with the following:

- Chief Executive Officer
- Executive Manager Technical & Rural Services
- Executive Manager Corporate & Community Services
- Manager Operations
- Manager Corporate & Community Services

Statutory Environment

Local Governments are required to have Asset Management Plans in place pursuant to the Local Government Act 1995.

The Local Government Act, Section 6.16, also requires a Local Government to advertise any changes to fees and charges in a local newspaper prior to taking effect.

Policy Implications

Policy 12.10 Plant Replacement Policy Relates.

Financial Implications

Financial Implications related to Plant and Fleet replacement are contained within Appendix 1 of Attachment 1. This shows an annual contribution to the Shire's Plant, Vehicle & Equipment Reserve, of \$425,000 for the 2021/2022 financial year and \$450,000 annually each financial year from 2022/2023 to 2031 and will need to be considered in the context of the Shire's Long Term Financial Plan and Annual Budgeting processes.

Plant and Fleet running costs can be seen at Appendix 2 of Attachment 1.

Strategic Implications

The Shire of Narrogin Strategic Community Plan 2017-2027 identifies the following Objectives, Outcomes and Strategies that relate to this asset management plan:

Shire of Narrogin Strategic Community Plan 2017-2027		
Objective	1.	Economic Objective (Support growth and progress, locally and regionally)
Outcome:	1.3	An effective well maintained transport network
Strategy:	1.3.1	Maintain and improve road network in line with resource capacity
Objective	3.	Environment Objective (Conserve, protect and enhance our natural and built environment)
Outcome:	3.3	Efficient use of resources
Strategy:	3.3.1	Increase resource usage efficiency
Objective	4.	Civic Leadership Objective (Continually enhance the Shire's organisational capacity to service the needs of a growing community)
Outcome:	4.1	An efficient and effective organisation

Comment/Conclusion

Council is presented with a detailed analysis of the Shire's Plant and Fleet assets, which informs Council and administration on the sustainable management of this class of asset, for the next ten years to continue to provide current service levels to the Narrogin community and other stake holders.

The Chief Executive Officer was the key driver of this initiative with senior staff and the Manager Operation spending considerable time analysing this valuable asset class and facilitating the attached

asset management plan to demonstrate an audit process on costings so as to advise future Annual and Long-Term Budget processes and provide the organisation and Council with a strategic direction for this asset class.

The PFRAMP details information about optimal timing for the replacement of plant and fleet assets for the provision of a high level of continued service in the most cost effective and efficient manner.

As a result of the detailed analysis that occurred whilst studying plant and fleet costs as part of this asset management plan, a number of private works plant rates were identified as being under charged.

Accordingly, it is the officer's recommendation, that Council adopt these amended fees and charges, so that the organisation is not operating at a loss, should these services be engaged.

Voting Requirements

Absolute Majority

OFFICERS' RECOMMENDATION

That with respect to the Plant & Fleet Replacement Asset Management Plan 2021-2031, Council:

- 1. Receives the Plan;
- 2. Adopts the 2021-2031 Ten Year Plant Replacement Program;
- 3. Amends the 2021-2022 Plant Fees and Charges Private Works (wet hire, GST Inclusive, per hour) such as they read as follows:
 - a) P8311 Vibe (Hamm) roller increase from \$125 to \$212;
 - b) P24 Road Sweeper increase from \$169 to \$185;
 - c) P35 JD Tractor increase from \$170 to \$223;
 - d) P59 Toro Ride On Mower increase from \$127 to \$138; and
 - e) P29 Flail Mower (tractor attachment) increase from \$30 to \$81.
- 4. Request the Chief Executive Officer to advertise the change to the fees and charges before they take effect.



PLANT & FLEET REPLACEMENT ASSET MANAGEMENT PLAN 2021/2031



[This page is intentionally left blank]

Contents

Introduction	4
Asset Description	
Levels of Service	
Financial Implications	
Key Stake Holders	6
Strategic Implications	6
Plant Utilisation	
Appendices	
Appendix 1 - Shire of Narrogin Ten Year Plant & Vehicle Replacement Program 2021 -2031	11
Appendix 2 - Plant Utilisation Information	12
Appendix 3 - Financial Graphs	15
Appendix 4 - Policy 12.10 Plant, Equipment and Vehicle Replacement	19

Acknowledgements:

The Initiator of this Asset Management Plan: Dale Stewart – Chief Executive Officer.

Authors:

Mr Torre Evans Executive Manager Technical & Rural Services; and Mr John Warburton Manager Operations Technical & Rural Services.

Special thanks to:

Mr Frank Ludovico Executive Manager Corporate & Community Services; Mr Alex Mulenga Manager Corporate & Community Services; and

Mrs Wendy Russell Executive Support Officer

Introduction

This Ten Year Plan forms part of a suite of asset management plans (10 Year Road, Footpath, Bridge, Parks, Treated Water Irrigation System and Other Infrastructure etc.) that identify the management requirements in the life cycle of an asset and form a strategic direction for long term financial planning to preserve these assets in an acceptable condition for use and in this case, replace the asset (plant/fleet) with new to allow the efficient continuation of the service by that asset.

The Plant and Fleet Replacement Asset Management Plan (PFRAMP) details information about optimal timing for the replacement of plant and fleet assets for the provision of a high level of continued service in the most cost effective and efficient manner.

The replacement of Plant is always to be considered in conjunction with Council Policy 12.10 Plant, Equipment and Vehicle Replacement (Appendix 4). The purpose of the replacement policy is to ensure that the plant and vehicles –

- a) Meet safe operational needs;
- b) Minimise the cost of maintenance and repairs; and
- c) Are replaced at appropriate intervals so as to minimise cost to the Shire.

This plan informs and gives financial direction to the Shire's Annual Budget and Long Term Financial Plan so that financing of the changeover of identified plant and fleet to new (where desirable), can be done so in a sustainable manner.

The purpose of this Asset Management Plan is to:

- Demonstrate an understanding of the Shires Plant and Fleet assets and its impact on associated services;
- Demonstrate prudent and accurate budgeting and forecasting of asset related management options and costs, particularly in understanding the long term investment in capital renewal of this valuable asset class;
- Demonstrate a planned level of direction and confidence in planning works programs, maintenance activities and provide support for any business cases associated with securing the necessary funding requirements; and
- Provide strategic guidance and direction for Elected Members and the organisation in the effective management of these assets.

Asset Description

The Plant & Fleet assets comprises of:

- Heavy Fleet
- Light Fleet
- Heavy & Light Plant
- Equipment (that are registered for use on roads)
- Small Plant
- Un-registered Plant.

The identified plant and fleet are shown in Appendix 1 Shire of Narrogin Plant & Fleet Replacement Program 2021-2031. These assets have an estimated current replacement value of \$5,035,513, with an estimated trade in value of \$1,420,000 and estimated current change over value of \$3,615,513.

Other minor plant and equipment such as chainsaws, whipper snippers small trailers are identified in Policy 12.10 as being replaced as required and are not included in this PFRAMP however are recorded in the Shire's Portable & Attractive (Minor) Assets Register of items less than \$5,000 in value.

The Shire's Home Care Service vehicle list, as shown in Appendix 1, are managed by the Corporate and Community Services Department. Funding for listed vehicles is by the Shires Community Home Care Package (CHCP) Cash Backed Reserve with no net draw on municipal funding, other than an annual transfer to the Plant Replacement Reserve of the annual deemed depreciation value.

Levels of Service

The Shire's present funding levels are sufficient to continue to provide existing services at current levels in the medium term and as identified in appendix 1 – Ten Year Plant Replacement Program.

The main services for the Shires plant and fleet include:

- Civil earthworks road construction, drainage;
- Transportation for various Departments personnel;
- Repairs and maintenance to other Shire assets roads, footpaths, drainage, street trees and buildings;
- Works associated with parks, gardens and Rangers;
- Homecare servicing customers and the community with age related service requirements; and
- Customer Service in general.

To both fully understand and deliver on desired levels of service, requires suitable asset and services management policies, guidelines, inspection regimes, condition assessment programs, customer inquiry systems and asset and services management practices and processes, plus the development and implementation of various audits to validate the outputs.

Levels of service represent a balance between sustainable funding of physical resources and customer needs/expectations.

Financial Implications

To maintain the current service level utilising the Shire's plant and fleet, a planned strategic long term financial approach is considered prudent and essential in managing this important class of assets.

Appendix 1 demonstrates the annual financial funding requirement over a ten year period that is recommended to be committed by the organisation to manage whole of life cycle replacement of its plant, and fleet taking into account the Shires Plant Replacement Policy 12.10 and ensuring that the most cost effective change over time is identified for plant and fleet assets.

The graphs at Appendix 3 demonstrates the ten year planned approach from 2021-2031 and informs the annual and long term Budgeting processes.

Key Stake Holders

The following table depicts the different roles and stake holders required to successfully manage local government assets for the purpose of service provision.

Key Stakeholder	ROLE IN ASSET MANAGEMENT PLAN
Councillors	Represent the needs of community,
	Consider and resolve on recommendations presented from officers.
Executive Team	To ensure that Asset Management policy and strategy is being implemented as adopted,
	To ensure that long-term financial needs to sustain the assets for the services they deliver are advised to Council for its strategic and financial planning processes,
	Allocate resources to meet the planning objectives in providing services while managing risks,
	Ensure services are sustainable.
Community User Groups	Users of services from plant & equipment assets,
	Consultation on key issues.
Council Staff	As the designated custodian of plant & Equipment, responsible for the overall management of the assets,
	To ensure provision of the required/agreed level of maintenance services for asset components,
	To ensure specifications of Plant & Fleet meet the needs of the service or task requirement when procuring for new,
	To ensure that risk management practices are conducted as per Council policy,
	To ensure that adequate financial information is provided to Council to the relevant asset managers to facilitate sound management of the assets.
Insurance Provider	Partner in insurance and risk management issues.
State and Federal Government Departments	Periodic provision of advice, instruction, grants funding to assist with the provision of community assets.

Strategic Implications

This Plant and Fleet Asset Management Plan aligns with the Shire's vision, mission, goals and objectives.

Our vision is: "We are a vibrant rural community that celebrates our past and embraces a sustainable future."

Our mission is: "Local Government and community working together to obtain the best possible social, economic and environmental outcomes for the Narrogin Shire."

The Shire of Narrogin Strategic Community Plan 2017-2027 identifies the following Objectives, Outcomes and Strategies that relate to this asset management plan:

Shire of Narrogin Stra	tegic C	ommunity Plan 2017-2027
Objective	1.	Economic Objective (Support growth and progress, locally and regionally)
Outcome:	1.3	An effective well maintained transport network
Strategy:	1.3.1	Maintain and improve road network in line with resource capacity
Objective	2.	Social Objective (To provide community facilities and promote social interaction)
Outcome:	2.2	Build a healthier and safer community
Objective	3.	Environment Objective (Conserve, protect and enhance our natural and built environment)
Outcome:	3.1	A preserved natural environment
Strategy:	3.1.1	Conserve, enhance, promote and rehabilitate the natural environment
Outcome:	3.2	Effective waste services
Strategy:	3.2.1	Support the provision of waste services
Outcome:	3.3	Efficient use of resources
Strategy:	3.3.1	Increase resource usage efficiency
Outcome:	3.4	A well maintained built environment
Strategy:	3.4.1	Improve and maintain built environment
Objective	4.	Civic Leadership Objective (Continually enhance the Shire's organisational capacity to service the needs of a growing community)
Outcome:	4.1	An efficient and effective organisation

Plant Utilisation

The plant utilisation report (Appendix 2) demonstrates a record of use for individual plant over a defined period of time.

This enables the provision of accurate hourly charge rates for plant so that the correct rate can be charged against operational, capital, private works and other accounts throughout the financial year.

This is important because Local Government accounting is based on the accrual method which means the cost for plant expenditure is charged to an account when it is incurred. For example, if a grader is used for 8 hours on a particular task, it is charged at a predetermined hourly rate to that task account as an expenditure.

Plant hourly rates are calculated by dividing the total amount of cost that the plant incurred for one financial year by the hours the plant was used in that year. Costs include mechanic's labour, parts and repairs, fuel and oil, registration, tyres and licensing.

Best practice is to do an average over three to five years so that all of the costs can be captured on average for any particular machine over this time. For instance, a grader may have a total running cost of \$15,000 for year one, \$16,000 for year two and \$20,000 for year three, and so on, because of a major repair or change of tyres etc.

To calculate an average hourly rate, add all of the annual cost figures together and divide by three or five years (which ever the length of time you are calculating on) to get the average annual cost. This would then be divided by the total hours the machine did for the three/five years to get an average hourly rate. If the cost was calculated based on only one year alone, then there would be a possibility of under recovering.

If, for example, the hourly rate is set at \$150 per hour for a grader, then the account would be charged \$1,200 for the 8 hours of use. This is acceptable if the grader is in fact costing \$150 per hour, however if the true cost is \$155 per hour, then there would be an under recovery for that expenditure. If the true hourly cost of the grader is \$145 per hour, then there would be an over recovery for the charging which would achieve an unintended profit. This illustrates why it is important to know the operating cost of any plant or fleet item, when budgeting for works and in particular grant funded works.

Differential charge rates may apply dependant on the works. Private works plant rates would be higher than that of in-house charge rates i.e., charge rates to maintenance and capital works accounts. The private work rate charges would align with the Shires adopted fees and charges of the day and include depreciation and administrational overheads.

Depreciation costs can be calculated based on a simple straight line method as follows:

(Cost of Asset – Residual Value)/Optimum point of replacement in its life cycle. A grader for example:

\$400,000 estimated purchase price subtract estimated trade in \$150,000 = \$250,000

\$250,000 over 10 years = \$25,000 per year.

This figure is then further broken down, by dividing the annual figure, by the amount of hours the machine does (on average in a year) to get an hourly depreciation rate. In this case it is \$16.66 if the grader does 1500 hours per year (\$25,000/1500 hours).

It is important to note, that depreciation may not be considered a cost to some however the author considers depreciation to be a cost to the organisation as the plant needs to be replaced at the optimum change over time in its life cycle. To cover the cost of depreciation and to be able to replace plant at the optimal time in their life cycle to continue providing a service to the community, an annual transfer of funds to a reserve account to replace plant annually is considered prudent, and the amount of funds to be transferred should at least equal the annual depreciation for all of the plant and fleet annually.

Another aspect of the plant utilisation report allows analysis to consider if a particular piece of plant is beneficial to own it or in some instances, it may be more cost effective to hire an item of plant rather than to own it due to low usage and high running costs.

Most importantly, by knowing accurate hourly plant rates through plant utilisation statistics, this can inform accurate input to the Annual and Long Term Budgeting processes as well as accurate estimates/quotes for private works, grants or for just having accurate plant costing information to demonstrate that the Shire understands the costings of this valuable list of assets.

Further, analysis of the annual hours utilised of a particular plant or fleet item also helps inform the warrant for its replacement and or indeed whether it is more effective or efficient to hire in, that plant or fleet item from time to time.

Shire of Narrogin Ten Year Plant & Vehicle Replacement Program 2021-2031

PSYST RECORD STATE CONTRIBUTION (CONTRIBUTION CONTRIBUTION CONTRIB				Shir	e of I	Narrogin 10 Y		Vehicle Replo	acement Pro	gram 2021	2031						
Part	Category		Description	Registration	P/T		21/22	22/23	23/24	24/25	25/26	26/27	27/28	28/29	29/30	30/31	Comment
997		P954	NO686 1991 CATERPILLAR 12G GRADER (WORKS)	NO686	Р	\$400,000											See Note 4
Part	S				Т	(\$25,000)		(\$25,000)									
Part	88 e	P978	NO4719 2012 JOHN DEERE 670G GRADER (WORKS) (P978)	NO4719	P	\$400,000											
Part	Θ				T	(\$135,000)											
Part	ers,	P979	NO4871 2014 JOHN DEERE 670G GRADER w/ TOP CON (WORKS)	NO4871	P	\$400,000				\$420,000							
Part	<u>a</u> d				Т	(\$135,000)				(\$135,000)							
PRODUCT PROD	פ	P977	2017 VOLVO EC220DL EXCAVATOR (WORKS)	UNREG	P	\$262,000											
PREST SUBJECT SCHOOLS (WORKS) NOST 199 T SUBJECT SCHOOLS (WORKS) NOST 19					T	(\$150,000)											
PRIST 1997		P980	1EYN610 2015 KOMATSU WA380-6 WHEEL LOADER (WORKS)	1EYN610	Р	\$350,000					\$350,000						
Page					Т	(\$150,000)					(\$150,000)						
P32 MONTAL 2005 CATEROLINA PAZZE MACHINE LOADER (MORKS) 1,09721 7 520,000		P833	2019 JCB 5CX BACKHOE LOADER (WORKS)	NO5199	Р	\$200,000						\$200,000					
Page 120					Т	(\$50,000)						(\$50,000)					
P96 10/P912 OUT-CAT 500 STEELE CADDRE (WORKS) 12/P912 P 27.000 55.000 55.000 65.000		P23	NO4141 2010 CATERPILLAR 432E BACKHOE LOADER (WORKS)	NO4141	Р	\$200,000			\$200,000							\$200,000	
P855 No.1333 1982 TOUR FROM TOUR COLOURS (NO.1035) No.1235 T 150.000 (55.000) (55.0					Т	(\$30,000)			(\$30,000)							(\$30,000)	
P855 No.1333 1982 TOUR FROM TOUR COLOURS (NO.1035) No.1235 T 150.000 (55.000) (55.0	ers	P36	1EVP731 2015 CAT SKID STEER LOADER (WORKS)	1EVP731	P	\$75,000							\$75,000				See Note 1
P855 No.1333 1982 TOUR FROM TOUR COLOURS (NO.1035) No.1235 T 150.000 (55.000) (55.0	Oac				Т	(\$15,000)							(\$5,000)				
PRINT TRACED BORGAT TRA	_1	P835	NGN339 1992 TCM FRONT END LOADER (WORKS)	NGN339	P	\$75,000											See Note 1
PRINT PRIN					Т	(\$5,000)		(\$5,000)									
TRA		P834	NO1225 KOMATSU FG25T-12 FORKLIFT (WORKS)	NO1225	Р	\$35,000											
Tab			·		Т	I I											
P897 NO-8883 2015 NEW HOLLAND TSING TRACTOR (WORKS) NO-8883		ТВА	TRACKED BOBCAT	TBA	P			\$75,000									See Note 1
Mode					lτ	1											
Page		P867	NO4883 2015 NEW HOLLAND T5060 TRACTOR (WORKS)	NO4883	P												
P35 NGN390 2004 JOHN DEERE TRACTOR (VOINES) NGN390 P \$300,000 F \$50,000 S50,000					T	1								(\$15.000)			
P29 NSH12070 2002 MOWER/CATCHER TRAILER (WORKS) P86 2017 JOHN DEERE RIDE ON MOWER (PARKS) UI-Ileneed P		P35	NGN390 2004 JOHN DEERE TRACTOR (WORKS)	NGN390	P												
P29 P29 P39	νı				T	I I											
Pec 2017 JOHN DEERE RIDE ON MOWER (PARKS)	Wer	P29	NGN12070 2002 MOWER/CATCHER TRAILER (WORKS)	NGN12070	P												
Page Page Page 2017 JOHN DEERE RIDE ON MOWER (PARKS)	δ	. 23	The real state of the state of	110.1122070	·	I I											
P39 JOHN DEERE X324 RIDE ON MOWER (CARAVAN PARK)	rs/I	P66	2017 JOHN DEERE RIDE ON MOWER (PARKS)	Un-licenced	P .			\$10,000			\$10,000						
P39 JOHN DEERE X324 RIDE ON MOWER (CARAVAN PARK) Unilicenced P 510,000 (51,000) (51,0	9	1.00	2027 JOHN DEEME MIDE ON MONEM (Trumb)	0.1.110011000	T .	I I											
P59	Ī	P39	IOHN DEERE X324 RIDE ON MOWER (CARAVAN PARK)	Unlicenced	P												
P59 1GPJS43 2018 TORO MOWER 7210 (WORKS) 1GPJS43 P \$35,000 \$35,0		. 55		000004	T												
P24 1EUF156 HIND ROAD SWEEPER 2004 (WORKS) 1EUF156 P S350,000 (\$10,000) (\$10		P59	1GPI543 2018 TORO MOWER 7210 (WORKS)	1GPI543	P .		\$35,000	(71,000)		\$35,000	(\$1,000)		\$35,000	(71,000)		\$35,000	
P24 1EUF156 HINO ROAD SWEEPER 2004 (WORKS) 1EUF156 P S350,000 (\$50,000) S100,000 (\$50,000) S100,000 (\$50,000) S100,000 (\$20,000) S220,000 (\$35,000) S220,000 (\$35,000) S220,000 (\$35,000) S100,000 (\$20,000) S100,000 (\$35,000) S100,000 (\$35,000) S220,000 (\$35,000) S320,000 (\$35,000) S320,000 (\$30,000) S320,000 (\$30,000		1 33	1013343 2010 TORO MOWER 7210 (WORKS)	1013545	1 '												
P25 NGN830 2017 FUSO FIGHTER 8T TIP TRUCK (WORKS) P8213 NO3 2020 NISSAN UD TIP TRUCK (WORKS) P8212 NO1 2018 NISSAN UD TIP TRUCK (WORKS) P8217 NO4 2010 NISSAN UD TIP TRUCK (WORKS) P8217 NO4 2010 NISSAN UD TIP TRUCK (WORKS) P8218 NO2 P9 5220,000 P8219 NO4834 2014 HINO 300 SERIES 3T TIPPER (WORKS) NO4846 PP 5100,000 (\$50,000) T (\$20,000) T (\$20,000) S100,000 (\$20,000) P8218 1EEF863 2006 ISUZU FVZ1400 TRUCK 1 EEF863 P S350,000 S350,000 S100,000 (\$50,000)		D24	1FIJE156 HINO BOAD SWEEDER 2004 (WORKS)	1FHF156	D		(\$10,000)	\$350,000		(\$10,000)			(\$10,000)			(\$10,000)	
P25 NGN830 2017 FUSO FIGHTER 8T TIP TRUCK (WORKS) P8213 NO3 2020 NISSAN UD TIP TRUCK (WORKS) P8212 NO1 2018 NISSAN UD TIP TRUCK (WORKS) P8212 NO1 2018 NISSAN UD TIP TRUCK (WORKS) P8217 NO4 2010 NISSAN UD TIP TRUCK AUTO (WORKS) P8218 NO4834 2014 HINO 300 SERIES 3T TIPPER (WORKS) P8210 NO4846 2014 HINO 300 SERIES 3T TIPPER (WORKS) NO4846 P S100,000 P8210 NO4846 2014 HINO 300 SERIES 3T TIPPER (WORKS) NO4846 P S100,000 P8210 NO4846 2014 HINO 300 SERIES 3T TIPPER (WORKS) NO4846 P S100,000 P8210 NO4846 2014 HINO 300 SERIES 3T TIPPER (WORKS) NO4846 P S100,000 P8210 NO4846 2014 HINO 300 SERIES 3T TIPPER (WORKS) NO4846 P S100,000 P8210 NO4846 2014 HINO 300 SERIES 3T TIPPER (WORKS) NO4866 P S100,000 P8210 NO4866 2014 HINO 300 SERIES 3T TIPPER (WORKS) NO4866 P S350,000 P82118 1EEF863 2006 ISUZU FVZ1400 TRUCK 1EEF863 P S350,000 P8218 1EEF863 2006 ISUZU FVZ1400 TRUCK 1EEF863 P S350,000 P8210 NO401 1992 MITSUBISHI FLO CON UNIT (WORKS) P S350,000 P8210 NO401 1992 MITSUBISHI FLO CON UNIT (WORKS) NO401 P S350,000 P8210 NO401 1992 MITSUBISHI FLO CON UNIT (WORKS) NO401 P S350,000 P8218 1EEF863 2006 ISUZU FVZ1400 TRUCK 1EEF863 P S350,000		124	TEOLISCHING ROAD SWEET EN 2004 (WORKS)	120/130	'	I I											
P8213 NO3 2020 NISSAN UD TIP TRUCK (WORKS) P8214 NO1 2018 NISSAN UD TIP TRUCK (WORKS) P8215 NO4 2010 NISSAN UD TIP TRUCK (WORKS) P8216 NO2 2009 NISSAN UD TIP TRUCK (WORKS) P8219 NO4834 2014 HINO 300 SERIES CREW CAB (WORKS) P8220 NO4846 2014 HINO 300 SERIES 3T TIPPER (WORKS) P8215 NO401 1992 MITSUBISHI FLO CON UNIT (WORKS) P8216 NO401 1992 MITSUBISHI FLO CON UNIT (WORKS) P8217 NO401 1992 MITSUBISHI FLO CON UNIT (WORKS) P8218 1EEF863 2006 ISUZU FYZ1400 TRUCK		D25	NIGN830 2017 FLISO FIGHTER 8T TIR TRLICK (WORKS)	NGN830				(\$30,000)		\$100,000							
P8213 NO3 2020 NISSAN UD TIP TRUCK (WORKS) P8212 NO1 2018 NISSAN UD TIP TRUCK (WORKS) NO1 P		F23	INGNOSO 2017 FOSO FIGHTER 81 HF TROCK (WORKS)	NGINOSO	-	I I											
P8212 NO1 2018 NISSAN UD TIP TRUCK (WORKS) NO1 P8217 NO4 2010 NISSAN UD TIP TRUCK AUTO (WORKS) P8217 NO2 2009 NISSAN UD TIP TRUCK (WORKS) NO2 P S220,000 T (335,000) T (335,000) T (335,000) T (335,000) T (335,000) T (335,000) T (320,000)		D0212	NOS SOSO MISSAN LID TIB TRLICK (MORKS)	NOS						(\$20,000)				ćn			
P8212 NO1 2018 NISSAN UD TIP TRUCK (WORKS) NO1		F6213	INOS 2020 NISSAN OD TIF TROCK (WORKS)	INO3	-	I I											
P8217 NO4 2010 NISSAN UD TIP TRUCK AUTO (WORKS) P8216 NO2 2009 NISSAN UD TIP TRUCK (WORKS) NO2 P S220,000 T (\$35,000) T (\$20,000)		00212	NOT 2019 NICCAN LID TID TRLICK (MODRE)	NO1								ėn.		ŞU			See Note 2
P8217 NO4 2010 NISSAN UD TIP TRUCK (WORKS) NO4 P \$220,000 T \$35,000 \$220,000 \$35,000 \$350,000 \$3100,000 \$220,000 \$3100,000		P8212	INOT 2018 NISSAN OD TIP TROCK (WORKS)	NOI	Ι.	I I											
P8216 NO2 2009 NISSAN UD TIP TRUCK (WORKS) NO2 P \$220,000 T (\$35,000) T (\$35,000) T (\$35,000) T (\$35,000) T (\$35,000) T (\$20,000) T (\$20		00247	NOA 2010 NUCCAN LID TID TRUCK AUTO (MORKS)	NO4	1 '							\$0					
P8219 NO4834 2014 HINO 300 SERIES CREW CAB (WORKS) NO4834 P \$100,000	, i	P8217	INO4 2010 NISSAN OD TIP TROCK AUTO (WORKS)	NO4	-	I I											
P8219 NO4834 2014 HINO 300 SERIES CREW CAB (WORKS) NO4834 P \$100,000	형	D0246	NOS SOOS NICCAN LIB TIR TRUCK (MOSKS)		'						6220.000		(\$35,000)				
P8219 NO4834 2014 HINO 300 SERIES CREW CAB (WORKS) P8220 NO4846 2014 HINO 300 SERIES 3T TIPPER (WORKS) NO4846 P \$100,000 (\$20,000) P8215 NO401 1992 MITSUBISHI FLO CON UNIT (WORKS) NO401 P \$350,000 (\$5,000) P8218 1EEF863 2006 ISUZU FVZ1400 TRUCK P \$100,000 (\$20,000) T (\$5,000) T (\$5,000) S100,000 (\$20,000) \$100,000 (\$20,000) \$100,000 (\$20,000) \$100,000 (\$20,000) \$100,000 (\$20,000) \$100,000 (\$20,000)	H	L851P	INOT SOOR MISSAN ON THE TRACK (MOKK?)	NO2	+	I I											
P8220 NO4846 2014 HINO 300 SERIES 3T TIPPER (WORKS) NO4846 P \$100,000 T (\$20,000) P8215 NO401 1992 MITSUBISHI FLO CON UNIT (WORKS) NO401 P \$350,000 T (\$5,000) P8218 1EEF863 2006 ISUZU FVZ1400 TRUCK 1EEF863 P \$350,000		D0240	NO 4024 2044 LUNO 200 CERVES CREIV CAR (LUCEVE)	10400	'			6400.000			(\$35,000)				6400.000		
P8220 NO4846 2014 HINO 300 SERIES 3T TIPPER (WORKS) NO4846 P \$100,000 \$100,000 \$100,000 \$20,000) P8215 NO401 1992 MITSUBISHI FLO CON UNIT (WORKS) NO401 P \$350,000 \$350,000 \$350,000 \$5,000) P8218 1EEF863 2006 ISUZU FVZ1400 TRUCK 1EEF863 P \$350,000 \$3		P8219	INO4834 2014 HINO 300 SERIES CREW CAB (WORKS)	NO4834	P	I I											
P8215 NO401 1992 MITSUBISHI FLO CON UNIT (WORKS) NO401 P \$350,000					^T			(\$20,000)	****		1				(\$20,000)	440	
P8215 NO401 1992 MITSUBISHI FLO CON UNIT (WORKS) NO401 P \$350,000		P8220	INO4846 2014 HINO 300 SERIES 3T TIPPER (WORKS)	NO4846	P	I I											
P8218 1EEF863 2006 ISUZU FVZ1400 TRUCK 1EEF863 P \$350,000 (\$5,000)					T				(\$20,000)							(\$20,000)	
P8218 1EEF863 2006 ISUZU FVZ1400 TRUCK 1EEF863 P \$350,000		P8215	NO401 1992 MITSUBISHI FLO CON UNIT (WORKS)	NO401	P	I I											
					T		(\$5,000)										
		P8218	1EEF863 2006 ISUZU FVZ1400 TRUCK	1EEF863	P	1											See Note 5
, (450)000) (450)000)					T	(\$20,000)	(\$20,000)										

			Shir	e of N	larrogin 10 Y	ear Plant &	Vehicle Repla	cement Pro	gram 2021	2031						
Category	Plant Numbe	·	Registration	P/T	Purchase/Trade	21/22	22/23	23/24	24/25	25/26	26/27	27/28	28/29	29/30	30/31	Comment
	P8514	NO4792 2012 DYNAPAC PAD FOOT ROLLER (WORKS) (P8514)	NO4792	Р	\$250,000											
	20546	NOSSE SOSSE CATERDALLAR CARSANIA RUPPER TYRER ROLLER (MORYCL/POEAC)	N0227	T	(\$40,000)		(\$40,000)								4405.000	See Note 3
	P8516	NO237 2020 CATERPILLAR CW34NN RUBBER TYRED ROLLER (WORKS) (P8516)	NO237	P	\$195,000 (\$95,000)										\$195,000 (\$95,000)	
	P8517	NO4516 2013 CATERPILLAR CW34NN RUBBER TYRED ROLLER (WORKS) (P8517)	NO4516	' P	\$195,000	\$195,000									(555,000)	
v)	1 332	,,,,,,,,,,,,,,,,,,,,,,,,,,,,,,,,,,,,,,,		Т	(\$95,000)	(\$95,000)										
mo	P8518	NO4929 2015 HAMM 3520HT STEEL VIBE ROLLER (WORKS)	NO4929	Р	\$250,000						\$250,000					
s/Brooms				Т	(\$65,000)						(\$65,000)					
lers	P8311	3 PT LINKAGE BROOM (HYDRAULIC) (WORKS) (P8311)	Un-licenced	P	\$15,000											
Rol	P8312	NO2768 2013 SEWELL TB2000E ROAD SWEEPER (WORKS)	NO2768	l l	(\$5,000) \$35,000											
	10312	NOZZOG ZOIS SEWELE I BZOODE NOAB SWELFEN (WONKS)	1402708	l 'T	(\$5,000)											
	P67	2018 BOMAG TWIN DRUM TURF ROLLER (PARKS)	Un-licenced	Р	\$35,000											
				Т	(\$8,000)											
	P22	NO764 2021 BOMAG TWIN VIBRATING ROLLER (WORKS)	NO764	P	\$35,000										\$35,000	
	DOC0	NO3724 2042 FOUR AVIE CIDE TIRRER TRAILER (MORVE)	NO2724	T	(\$8,000)								Ć100.000		(\$8,000)	
ers	P968	NO2731 2013 FOUR AXLE SIDE TIPPER TRAILER (WORKS)	NO2731	T	\$100,000 (\$20,000)								\$100,000 (\$20,000)			
railt	P969	NO2706 2013 FOUR AXLE SIDE TIPPER TRAILER (WORKS)	NO2706	P	\$100,000								(\$20,000)	\$100,000		
eavy Tre				Т	(\$20,000)									(\$20,000)		
Hea	P970	NO2260 1994 THREE AXLE DOG TRAILER (WORKS)	NO2260	P	\$100,000								\$100,000			
	P067	NOON 2010 HOLDEN COLODADO (MO)	NGC4	T	(\$20,000)	ĆEE 000			¢55 000	-	-	ĆEE 222	(\$20,000)		ĆEE 000	
	P967	NO01 2019 HOLDEN COLORADO (MO)	NO01	P	\$55,000 (\$35,000)	\$55,000 (\$35,000)			\$55,000 (\$35,000)			\$55,000 (\$35,000)			\$55,000 (\$35,000)	
	P8164	1NO 2018 NISSAN NAVARA (CONSTRUCTION FOREMAN)	1NO	P '	\$45,000	\$45,000			\$45,000			\$45,000			\$45,000	
				Т	(\$30,000)	(\$30,000)			(\$30,000)			(\$30,000)			(\$30,000)	
	P26	00NGN 2018 NISSAN NAVARA (WORKS FOREMAN)	00NGN	P	\$45,000	\$45,000			\$45,000			\$45,000			\$45,000	
es				Т	(\$30,000)	(\$30,000)			(\$30,000)			(\$30,000)			(\$30,000)	
	P8144	NO591 2003 TOYOTA HILUX (WORKS) (MECHANIC)	NO591	P	\$35,000			\$35,000			\$35,000			\$35,000		
Crew Utilities	P8165	NO03 2015 TOYOTA HILUX (WORKS)	NO03	l l	(\$20,000) \$35,000			(\$20,000)	\$35,000		(\$20,000)	\$35,000		(\$20,000)	\$35,000	
Cre	10103	NOUS 2013 TOTOTA TILEON (WORKS)	14003	Т.	(\$20,000)				(\$20,000)			(\$20,000)			(\$20,000)	
Works	P63	NO0 2020 MITSUBISHI TRITON (WORKS) (GRADER UTE)	NO0	Р	\$35,000			\$35,000			\$35,000			\$35,000		
Š				Т	(\$20,000)			(\$20,000)			(\$20,000)			(\$20,000)		
оор	P21	NO592 MITSUBISHI TRITON (LH PARKS & GARDENS)	NO592	P	\$35,000			\$35,000			\$35,000			\$35,000		
Out	P18	NGN93 2020 ISUZU D-MAX SINGLE CAB (TURF CURATOR PARKS)	NGN93	T	(\$20,000) \$35,000		\$35,000	(\$20,000)		\$35,000	(\$20,000)		\$35,000	(\$20,000)		
	P10	INGINES 2020 ISO20 D-IMAX SINGLE CAB (TORF CORATOR PARKS)	INGINES	r	(\$20,000)		(\$20,000)			(\$20,000)			(\$20,000)			
	P17	NGN802 2018 MITSUBISHI TRITON (GARDENER)	NGN802	P	\$35,000		(+==,===,	\$35,000		(+==,===,	\$35,000		(+==,===,	\$35,000		
				Т	(\$20,000)			(\$20,000)			(\$20,000)			(\$20,000)		
	P62	NGN15581 MAZDA BT50 UTE 2017 (OVALS)	NGN15581	P	\$35,000			\$35,000			\$35,000			\$35,000		
	P1	ANCN 2010 TOYOTA DRADO (CCO)	1NGN	T	(\$20,000)	\$70,000		(\$20,000) \$70,000		\$70,000	(\$20,000)	\$70,000		(\$20,000) \$70,000		
	LI	1NGN 2019 TOYOTA PRADO (CEO)	TINGIN	T	\$70,000 (\$40,000)	\$70,000 (\$40,000)		\$70,000 (\$40,000)		\$70,000 (\$40,000)		\$70,000 (\$40,000)		\$70,000 (\$40,000)		
	P2	NGN00 2019 HOLDEN ACADIA LTZ (EMDRS)	NGN00	P	\$55,000	\$55,000		\$55,000		\$55,000		\$55,000		\$55,000		
		. ,		Т	(\$35,000)	(\$35,000)		(\$35,000)		(\$35,000)		(\$35,000)		(\$35,000)		
ral	P4	NGN0 2018 MITSUBISHI ASX (MCLC)	NGN0	P	\$30,000		\$30,000		\$30,000		\$30,000		\$30,000		\$30,000	
Administration Vehicles/Rangers	DE.	ONCON 2010 FORD FECARE (France)	anar:	T	(\$15,000)	Á55 000	(\$15,000)	ć== 000	(\$15,000)	655.000	(\$15,000)	AFF 000	(\$15,000)	ć== 000	(\$15,000)	
Ran	P5	ONGN 2018 FORD ESCAPE (EMCCS)	ONGN	Р т	\$55,000 (\$25,000)	\$55,000 (\$25,000)		\$55,000 (\$25,000)		\$55,000 (\$25,000)		\$55,000 (\$25,000)		\$55,000 (\$25,000)		
les/	P6	NGN2 MY20 HOLDEN TRAX LS 1.4L TURBO (BS)	NGN2	' P	\$30,000	\$30,000		\$30,000		\$30,000		\$30,000		\$30,000		
ehic				т .	(\$15,000)	(\$15,000)		(\$15,000)		(\$15,000)		(\$15,000)		(\$15,000)		
V nc	P7	NGN417 2020 Mazda BT-50 4x4 (RANGER)	NGN417	P	\$35,000			\$35,000			\$35,000			\$35,000		
ratic				T	(\$20,000)			(\$20,000)			(\$20,000)			(\$20,000)		
nist	P47	002NGN 2018 MITSUBISHI ASX (MF)	002NGN	P	\$30,000		\$30,000		\$30,000		\$30,000		\$30,000		\$30,000	
dmi	P65	032NGN 2018 HOLDEN LS TRAY (FHO)	032NGN	l l	(\$15,000) \$30,000		(\$15,000) \$30,000		(\$15,000) \$30,000		(\$15,000) \$30,000		(\$15,000) \$30,000		(\$15,000) \$30,000	
٩	F03	032NGN 2018 HOLDEN LS TRAX (EHO)	USZINGIN	T	\$30,000 (\$15,000)		(\$15,000)		(\$15,000)		(\$15,000)		\$30,000 (\$15,000)		\$30,000 (\$15,000)	
	P700	ONO 2020 HOLDEN TRAILBLAZER LTZ (EMTRS)	ONO	P	\$55,000	\$55,000	(+25,550)	\$55,000	(+25,500)	\$55,000	(+25,555)	\$55,000	(+25,550)	\$55,000	(+ 25,000)	
				Т	(\$35,000)	(\$35,000)		(\$35,000)		(\$35,000)		(\$35,000)		(\$35,000)		
	P8163	NO05 2020 Isuzu DMax (SENIOR RANGER)	NO05	P	\$45,000		\$45,000			\$45,000			\$45,000			
				T	(\$25,000)		(\$30,000)		L	(\$30,000)	<u> </u>		(\$30,000)			

			Shii	re of I	Narrogin 10 Y	ear Plant & V	ehicle Repla	cement Prog	ram 2021 - 2	2031						
Category			Registration	P/T	Purchase/Trade	21/22	22/23	23/24	24/25	25/26	26/27	27/28	28/29	29/30	30/31	Comment
	P8823	NO2830 2013 BARTCO TRAFFIC LIGHTS (WORKS)	NO2830	P	\$15,000											
	P8823A	NO2021 2012 DARTO TRAEFIC LIGHTS (MORKS)	NO2831	T P	(\$3,000) \$15,000											
lers	P0025A	NO2831 2013 BARTCO TRAFFIC LIGHTS (WORKS)	NO2831	T	(\$3,000)											<u>RD</u>
Trai	P60	1TQY201 EMEERGENCY TRAILER w/ GENERATOR	1TQY201	P	\$20,000											튛
ose				Т	(\$5,000)											S RE
l din	P70	MOBILE (TRAILER MOUNTED) VISUAL DISPLAY UNIT	NO2959	Р	\$30,000											E A
Single F	P8814	NO3240 FUEL TRAILER (MORKS)	NO2318	T P	(\$2,500)											REPLACE AS REQUIRED
Sin	P0014	NO2318 FUEL TRAILER (WORKS)	NO2516	r	\$6,000 (\$500)											REF
	P8	NGN13292 GRAFFITI RESPONSE TRAILER (WORKS)	NGN13292	P	\$2,500											
				Т	(\$500)											
	P971	NO2309 FIRE TRAILER (HIGHBURY)	NO2309	Р	\$2,500											
	D0016	1TDCC40 1000 TDAILED MOLINITED TDANSEED DLIMD (OCKLEY)	1TDC640	T P	(\$500)											
	P8816	1TBG649 1999 TRAILER MOUNTED TRANSFER PUMP (OCKLEY)	1TBG649	r	\$2,500 (\$500)											
cks	P8817	1TGO032 2006 TRAILER MOUNTED TRANSFER PUMP (MINGIN)	1TG0032	P	\$2,500											
Į		, ,		Т	(\$500)											
lers/	P8819	1TLI873 2010 TRAILER MOUNTED TRANSFER PUMP (HIGHBURY)	1TLI873	Р	\$2,500											
Tai	D0010	ATINGOG TRAILER MOLINITER CTANIDRIDE (CLIDE)	4TINI000	T P	(\$500)											
ged	P8818	1TJN888 TRAILER MOUNTED STANDPIPE (SHIRE)	1TJN888	r	\$2,500 (\$500)											
I I	P8821	NO2737 1998 FIRE UNIT TANDEM AXLE TRAILER (NGN VALLEY)	NO2737	P	\$2,500											
ESL				Т	(\$500)											
	P958	NO209 2018 ISUZU FTS139/260 FIRE UNIT VFB	1GNZ817	Р	\$350,000											
	DOLO	NOTO20 2017 ICLIZITETCO00 FIRE LINIT VER	NOT020	T P	(\$100,000)											
	P959	NO5020 2017 ISUZU FTS800 FIRE UNIT VFB	NO5020	F	\$350,000 (\$100,000)											
	P8822	NO2749 UTILITY TRAILER (FURNITURE)	NO2749	P	\$2,500										\$2,500	
				Т	\$0											
	P31	NGN13182 1968 GARDENER EQUIPMENT TRAILER (WORKS)	NGN13182	P	\$2,500											51
	P42	KN2189 2004 EMULSION TRAILER (WORK)	KN2189	l l	\$0 \$2,500		\$2,500									PER COUNCIL POLICY
	1 42	NV2103 2004 EMOLSION THAILER (WORK)	KIV2103	' _T	\$0		\$2,300									븳
ν _ι	P46	NGN3146 1985 TORO MOWER TRAILER (WORKS)	NGN3146	Р	\$2,500			\$2,500								Ĭ
aile				Т	\$0											2
e Tr	P48	1TNA405 2012 LOADSTAR BOXTOP TRAILER (WORKS)	1TNA405	P	\$2,500				\$2,500							
sod	P52	1TNA692 2012 LOADSTAR TRAILER 6x4 (WORKS)	1TNA692	l l	\$0 \$2,500					\$2,500						D AS
- Bur	132	THAOSE 2012 EOADSTAN THAILEN OAT (WOMO)	1114/1032	Т.	\$0					\$2,500						핒
Multi P	P53	1TNR029 2012 LOADSTAR BOXTOP TRAILER 7x4 (WORKS)	1TNR029	Р	\$2,500						\$2,500					<u>6</u>
2				Т	\$0											AS R
	P57	1TOQ338 2013 TIPPER TRAILER (GARDENER)	1TOQ338	P	\$6,500							\$6,500				Œ.
	P8813	1TAS567 LOADSTAR TRAILER SIGNS (WORKS)	1TAS567	P	(\$500) \$2,500							(\$500)	\$2,500			REPLACE AS REQUIR
			211.0301	т .	\$0								72,300			~ ≧
	P8820	NO2785 UTILITY BOXTOP TRAILER (WORKS)	NO2785	Р	\$2,500									\$2,500		
				Т	\$0											
		Purchase Va		P		\$990,000	\$717,500	\$777,500	\$827,500	\$937,500	\$752,500	\$781,500	\$542,500	\$677,500	\$837,500	
		Trade In Va Change Over Cost To Cou		ı		(\$375,000)	(\$237,000)	(\$320,000)	(\$325,000)	(\$387,000)	(\$280,000)	(\$315,500)	(\$177,000)	(\$310,000)	(\$323,000)	
		Reserve Fund Opening Balai				\$615,000 \$472,420	\$480,500 \$287,144	\$457,500 \$259,516	\$502,500 \$254,611	\$550,500 \$204,657	\$472,500 \$106,203	\$466,000 \$84,766	\$365,500 \$69,613	\$367,500 \$154,809	\$514,500 \$238,857	
		Reserve Fund Opening Balai Reserve Interest Accrued				\$4,724.20 \$4,724.20	\$287,144	\$259,516	\$2,546.11	\$204,657 \$2,046.57	\$106,203	\$84,766 \$847.66	\$696.13	\$154,809 \$1,548.09	\$238,857 \$2,388.57	
		Reserve Contribut				\$425,000	\$450,000	\$450,000	\$450,000	\$450,000	\$450,000	\$450,000	\$450,000	\$450,000	\$450,000	
		Reserve Closing Balar	nce			\$287,144	\$259,516	\$254,611	\$204,657	\$106,203	\$84,766	\$69,613	\$154,809	\$238,857	\$176,746	

Note 1 Due to the age of the TCM (P835) and the lack of available parts, it is proposed that the current bobcat (P36) is retained for depot yard work/loading and the TCM is disposed of, and P36 is replaced with a Tracked Bob Cat.

Note 2 It is proposed that the newer UD Nissans (P8213, P8212) are converted to water trucks instead of trading. The older UD trucks which are currently water trucks will be traded for new.

Note 3 It is proposed that the Padfoot Roller (P8514) is disposed of due to it not being needed or utilised.

It is proposed that the Cat Grader (P954) is disposed of due to a combination of the low hours used per annum, combined with the high running costs and age of the machine.

Note 5 The Jet Patcher (P8218) is being disposed due to its high running costs. The new Flocon (P8215) will be able to perform the majority of the tasks that the Jetpatcher did.

Shire of Narrogin 10 Year Plant Replacement Program (Homecare Fleet)

Category	Plant Number	Description	Registration	P/T	Purchase/Trade \$	21/22	22/23	23/24	24/25	25/26	26/27	27/28	28/29	29/30	30/31
	P10	NGN847 2019 MITSUBISHI OUTLANDER (HACC) (P10)	NGN847	Р	\$32,000	\$32,000		\$32,000		\$32,000		\$32,000		\$32,000	
				Т	(\$12,500)	(\$12,500)		(\$12,500)		(\$12,500)		(\$12,500)		(\$12,500)	
	P11	NGN10179 2018 TOYOTA HIACE (NHC) (P11)	NGN10179	P	\$80,000				\$80,000						
				Т	(\$25,000)				(\$25,000)						
	P13	NGN15333 2014 MAZDA BT-50 (HACC) (P13)	NGN15333	P	\$30,000	\$30,000		\$30,000		\$30,000		\$30,000		\$30,000	
				T	(\$12,500)	(\$12,500)		(\$12,500)		(\$12,500)		(\$12,500)		(\$12,500)	
	P14	NGN219 2019 NISSAN X-TRAIL (CATS) (P14)	NGN219	P	\$30,000	\$30,000		\$30,000		\$30,000		\$30,000		\$30,000	
				T	(\$12,500)	(\$12,500)		(\$12,500)		(\$12,500)		(\$12,500)		(\$12,500)	
	P15	NGN11555 2016 VOLKSWAGEN CADDY (NHC) (P15)	NGN11555	P	\$55,000			\$55,000							\$55,000
<u>R</u>				Т	(\$20,000)			(\$20,000)							(\$20,000)
HOMECARE	P56	990NGN 2015 MITSUBISHI FUSO ROSA (HOMECARE) (P56)	990NGN	P	\$190,000		\$190,000							\$190,000	
W				T	(\$50,000)		(\$50,000)							(\$50,000)	
푀	P43	009NGN 2020 Toyota Corolla (CACP) (P43)	009NGN	P	\$25,000		\$25,000		\$25,000		\$25,000		\$25,000		\$25,000
				T	(\$10,000)		(\$10,000)		(\$10,000)		(\$10,000)		(\$10,000)		(\$10,000)
	P44	NGN839 2019 Toyota Corrola CVT Ascent (CHCP)	NGN839	P	\$25,000	\$25,000		\$25,000		\$25,000		\$25,000		\$25,000	
				T	(\$10,000)	(\$10,000)		(\$10,000)		(\$10,000)		(\$10,000)		(\$10,000)	
	P40	NGN13077 2008 LOADSTAR TRAILER (HACC) (P40)	NGN13077	P	\$2,500										
				T	(\$500)										
	P55	1TOU115 LOADSTAR TRAILER (NCP) (P55)	1TOU115	P	\$2,500										
				T	(\$500)										
	P12	NGN13362 2016 TRAILER (HACC) (P12)	NGN13362	P	\$2,500										
				Т	(\$5,000)										
						*			***		40	4	40-0	400-0	400.0
			Purchase Value	P		\$117,000	\$215,000	\$172,000	\$105,000	\$117,000	\$25,000	\$117,000	\$25,000	\$307,000	\$80,000
			Trade Value	T		(\$47,500)	(\$60,000)	(\$67,500)	(\$35,000)	(\$47,500)	(\$10,000)	(\$47,500)	(\$10,000)	(\$97,500)	(\$30,000)
			Total Changeover	+		\$69,500	\$155,000	\$104,500	\$70,000	\$69,500	\$15,000	\$69,500	\$15,000	\$209,500	\$50,000

APPENDIX 2

Plant Utilisation Information

SHIRE PLANT UTILISATION		

				PLANT OF	PERATING COSTS I	N SYNERGY			PLANT REF	ACEMENT COSTS	USAGE 2020/2	1	HOURLY RA	TES			HISTORICAL DATA IN SYN	ERGY					PRIVATE W	ORKS CALCULATIONS			PROJECTED	POC INCLUDING DEP BAS 2020/21 Hrs	ED ON
PLANT NUMBER	PLANT DESCRIPTION	REGO PLANT REPAIR WAGES		PARTS & INSUR REPAIRS & LICE		Depreciation IN SYNERGY 2020/21	Total Annual POC 2020/21 Ex Dep DEPRECI 2020	IATION Pure	hase Estimate ost Trade Val	l Change Over Usefu e Total Life				Hourly Rate Hourly R in 2020/21 Inc De	ate Plant I Operating Op	Dil9/20 Total POC E Plant Depreciatio erating 2018/19,2019 Costs 0,2020/21	n Plant Hours Plant Hou	Total Plant / Hours Plant urs 18/19, Rate 19/20, Av 20/21	t Hourly Final Hou 2 3 Year Rate In erage Deprecial	Using 3 Yr	Labour	Overhead	Base Wet A	dmin Charge @ 10%	Final Wet Hire Rate Ex GST	2021/22 Budgeted Wet Hire Rate Ex GST	Rate In	Total Cost Using Synergy Recovery Rates	est Using. Notes 8 Rates
P954	NO686 1991 CATERPILLAR 12G GRADER (WORKS)	NO686 \$6,314.49	\$0.00	\$1,446.57 \$837	7.68 \$5,167.5	52 \$6,499.94	\$13,766 \$20,2	266 \$200	,000 (\$25,000	\$175,000 40	22000 223	70 \$4,375	370 \$11	82 \$37.21 \$	49 \$6,038	\$10,940 \$30,7	45 176 3	11 857	\$36	48 \$13,273.69	\$31.25	\$35.31	\$114.26	\$11.43 \$15.0	08 \$141	\$172	\$13.55	\$5,014	\$17,649
P978	NO4719 2012 JOHN DEERE 670G GRADER (WORKS)	NO4719 \$6,417.75	\$1,477.27	\$9,700.88 \$1,73	\$1.89 \$14,338.	16 \$6,999.98	\$33,666 \$40,6	666 \$362	,000 (\$135,00	\$227,000 15	0 84	\$15,133	840 \$	18 \$40.08 \$	\$33,664	\$42,769 \$110,0	1205 8	28 2873	<u>\$38</u>	56 \$32,190.38	\$31.25	\$35.31	\$122.90	\$12.29 \$16.2	22 \$151	\$172	\$32.88	\$27,619	\$47,324
P979	NO4871 2014 JOHN DEERE 670G GRADER w/TOP CON (WORKS)	NO4871 \$7,153.99	\$140.00 \$	\$11,102.23 \$1,97	4.77 \$14,569.	35 \$12,499.94	\$34,940 \$47,4	440 \$400	,000 (\$135,00	\$265,000 15	6511 774	\$17,667	1237 \$	14 \$28.25 \$	43 \$35,690	\$54,245 \$124,8	76 1447 10	35 3719	<u>\$34</u>	48 \$41,535.69	\$31.25	\$35.31	\$114.42	\$11.44 \$15.	10 \$141	\$172	\$40.00	\$49,480	\$59,202
Ø P977	2017 VOLVO EC220DL EXCAVATOR (WORKS) 1EYNG10 2015 KOMATSU WA380-6 WHEEL LOADER (WORKS)	UNLICENCED \$2,631.29			88.15 \$1,713.8		\$8,898 \$17,8	898 \$262	,000 (\$180,00	\$82,000 15	298 44	\$5,467	145 \$37	70 \$61.37 \$	99 \$33,664	\$18,056 \$60,6	18 80 2	20 445	\$136 \$1	74 \$19,752.04	\$31.25	\$35.31	\$240.48	\$24.05 \$31.	74 <u>\$296</u>	\$161	\$50.82	. ,	\$25,219 Under utilised
P980	2019 JCB 5CX BACKHOE LOADER (WORKS)	1EYN610 \$4,424.01 NO5199 \$4,210.05			10.06 \$11,922.		\$23,786 \$31,5	536 \$350	,000 (\$150,00	\$200,000 15	3573 445	\$13,333	878 \$	15 \$27.09 \$	\$25,141	\$28,139 \$77,0	166 1000 8	30 2708	<u>\$28</u>	\$24,986.61	\$31.25	\$35.31	\$110.21	\$11.02 \$14.5	55 \$136	\$161	\$38.78	\$34,049	\$38,320
P23	NO4141 2010 CATERPILLAR 432E BACKHOE LOADER (WORKS)	NO5199 \$4,210.05 NO4141 \$1,919.96			4.22 \$5,015.5		\$11,302 \$30,0	802 \$194	,400 (\$50,000	\$144,400 15	343 104 3176 348	\$9,027	706 \$	14 \$16.09 \$	410,121	\$12,792 \$40,8	81 368 5	94 1668	\$25	\$17,303.20	\$31.25	\$35.31	\$104.71	\$10.47 \$13.8		\$122	\$34.84	\$24,597	\$26,930 \$15,291
P36	1EVP731 2015 CAT SKID STEER LOADER (WORKS)	1EVP731 \$2,997.06			5.10 \$1,837.6 9.85 \$2,396.7		\$8,905 \$14,5		,000 (\$30,000	\$80,000 15	3176 348 2142 270	\$5,533	304 \$	18 \$29.29 \$	\$14,397	\$11,159 \$34,4		33 1052	\$33	50 \$9,958.02	\$31.25	\$35.31	\$116.86	\$11.69 \$15.4		\$122	\$13.07		\$17,256
P835	NGN339 1992 TCM FRONT END LOADER (WORKS)	NGN339 \$648.95		\$12.85 \$208	_	_	\$20,527 \$24,5 \$1,257 \$1,6		544 (\$15,000	\$50,544 8	9104 922	70,320	560 \$	11 \$36.66 \$	40 310,103	\$7,392 \$38,1		43 1951	\$20	31 \$10,938.25 63 \$5.169.12	\$31.25	\$35.31	\$97.38	\$9.74 \$12.8	85 \$120	\$115	\$8.08	\$4,157	\$7,336 Auto Recover To Road Maintenance
P834	NO1225 KOMATSU FG25T-12 FORKLIFT (WORKS)	NO1225 \$57.23		\$24.34 \$155			\$1,257 \$1,6		(40)000	\$65,000 30	12852 129	92,207	- 110 y	19 \$10.84 \$	\$2,510	\$1,752 \$5,5	-	0 75.5	\$45	77 \$4.120.89							\$35.84	\$0	\$5,441 Auto Recover To Depot
P867	NO4883 2015 NEW HOLLAND T5060 TRACTOR (WORKS)	NO4883 \$1,347.61	\$0.00	\$111.60 \$770	0.09 \$714.2	0 \$4,199.96	\$2.944 \$7.1	100	(4-)	\$60,000 20	744 88	7 \$3,000		21 \$20.58 \$	42 \$2,472	\$3.632 \$9.0		95 487	\$19	40 \$2,656.74		\$35.31	\$106.12	\$10.61 \$14.0	01 \$131	\$154	\$55.88	\$7,991	\$5,657
P35	NGN390 2004 JOHN DEERE TRACTOR (WORKS)	NGN390 \$1,400.30	\$4,675.00	\$2,607.57 \$466	5.74 \$1,916.3	\$2,899.96	\$11,066 \$13,5	966 \$80	000 (\$20,000	\$60,000 20	3890 406	6 \$3,000	176 \$	17 \$62.87 \$	\$19,284	\$4,215 \$34,5	65 120 1	33 429	\$81	98 \$14,180.35	\$31.25	\$35.31	\$164.18	\$16.42 \$21.6	67 \$202	\$154	\$40.41	\$7,112	\$17,180 Consider Increase In Fees - 2022/23
P29	NGN12070 2002 MOWER/CATCHER TRAILER (WORKS)	NGN12070 \$1,394.23	\$0.00	\$1,070.24 \$43	.19 \$0.00	\$0.00	\$2,508 \$2,5	508 \$50	.000 (\$5,000	\$45,000 30	0 11	7 \$1,500	117 \$	13 \$21.43 \$	\$8,365	\$2,313 \$13,1	86 64 1	02 283	<u>\$47</u>	59 \$5,451.29	\$0.00	\$0.00	\$59.41	\$5.94 \$7.8	84 <u>\$73</u>	\$27	\$43.15	\$5,049	\$6,951 Consider Increase In Fees - 2022/23
P66	2017 JOHN DEERE RIDE ON MOWER (PARKS)	UNLICENSED \$1,468.25	\$0.00	\$849.13 \$88	.84 \$0.00	\$0.00	\$2,406 \$2,4	106 \$10	.000 (\$1,000	\$9,000 3	565 79	93,000	225 \$	13 \$10.69 \$	24 \$866	\$2,345 \$5,6	18 282 2	82 789	<u>\$7</u>	20 \$1,601.96	\$31.25	\$35.31	\$87.02	\$8.70 \$11.4	49 \$107	n/a	\$15.00	\$3,375	\$4,602
P39	JOHN DEERE X324 RIDE ON MOWER (CARAVAN PARK)	UNLICENSED \$165.84	\$0.00	\$0.00 \$19	.07 \$0.00	\$509.93	\$185 \$69	95 \$10	000 (\$1,000	\$9,000 3	0 10	\$3,000	100 \$	30 \$1.85 \$	\$533	\$19 \$7	37 3	0 103	\$7	37 \$715.97	\$31.25	\$35.31	\$103.72	\$10.37 \$13.6	69 \$128	n/a	\$2.83	\$283	\$3,716 Auto Recover To Caravan Park
P38	1GPJ543 2018 TORO MOWER 7210 (WORKS) SMALL PLANT	1GPJ543 \$7,932.27			5.86 \$2,317.8		\$19,124 \$20,8		.000 (\$10,000	\$23,000 7	945 145	\$3,286	512	\$6 \$37.35 \$	\$9,366	\$18,274 \$46,7	63 531 5	88 1631	\$29	35 \$14,679.75	\$31.25	\$35.31	\$101.65	\$10.17 \$13.4	42 \$125	\$115	\$13.16		\$17,965 Consider Increase In Fees - 2022/23 To be aportioned 60% RMGEN and 40% PG
F36		\$32,327.96	\$0.00 \$	\$12,849.81 \$200	0.70 \$6,631.9	97 \$0.00	\$52,010 \$52,0	010												\$52,010								\$52,010	\$52,010 To be aportioned 60% RMGEN and 40% PG at 30 June .
P24	1EUF156 HINO ROAD SWEEPER (WORKS)	1EUF156 \$9,516.10			3.09 \$7,209.1		\$29,210 \$36,7	710 \$110	,000 (\$20,000	\$90,000 15	15620 161	\$6,000	564 \$	11 \$51.79 \$	\$37,949	\$31,950 \$99,1	09 517 5	94 1675	\$59	70 \$33,371.79	\$31.25	\$35.31	\$136.37	\$13.64 \$18.0	00 \$168	\$153	\$33.72		\$39,372 Consider Increase In Fees - 2022/23
P25	NGN830 2017 FUSO FIGHTER 8T TIP TRUCK (WORKS) NO3 2020 NISSAN UD TIP TRUCK (WORKS)	NGN830 \$851.28			4.44 \$4,044.7		\$6,578 \$13,5	578 \$90	190 (\$20,000	\$70,190 15	2630 350	54,075	871	\$5 \$7.55 \$	13 \$8,843	\$10,927 \$26,3	48 958 7	27 2556	\$10	16 \$8,978.55	\$31.25	\$35.31	\$82.24	\$8.22 \$10.8	86 \$101	\$160	\$12.28		\$13,658
P8212	NO1 2018 NISSAN UD TIP TRUCK (WORKS)	NO3 \$1,919.96 NO1 \$4,602.97	\$1,520.00	.,,	5.10 \$1,837.6 85.06 \$19,527.	,.,	\$8,905 \$14,5	505 \$21:	,521 (\$35,000	\$176,521 15	703 171	\$11,768	994 \$	12 \$8.96 \$	21 \$14,705	\$2,248 \$25,8	58 508	61 1563	\$17	\$16,444.64	\$31.25	\$35.31	\$94.95	\$9.49 \$12.5		\$160	\$1.87	\$1,859 \$34,439	\$28,213 \$45,764
P8217	NO4 2010 NISSAN UD TIP TRUCK AUTO (WORKS)	NO4 \$4,306.00			15.05 \$7,347.3		\$33,700 \$55,2	200 \$218	,462 (\$35,000	\$183,462 15	384 120	\$12,231	1015 \$	12 \$33.20 \$	45 \$8,769	\$21,822 \$64,2	91 474 4	57 1946	\$33	45 \$33,533.26	\$31.25	\$35.31	\$111.65	\$11.17 \$14.		\$160	\$33.93	\$47,573	\$43,707
P8216	NO2 2009 NISSAN UD TIP TRUCK (WORKS)	NO2 \$4,088.80			12.69 \$5,313.6	_	\$22,277 \$30,4	402 \$200	,000 (\$35,000	\$165,000 20 \$165,000 20	463 92	30,230	816 \$	10 \$27.30 \$	37 \$60,644 50 \$64,614	\$30,838 \$113,7	59 1184 6	18 2618	\$43	\$35,457.34	\$31.25	\$35.31	\$120.13	\$12.01 \$15.8	86 <u>\$148</u>	\$146	\$58.30 \$61.55	\$28,375	\$26,105
P8219	NO4834 2014 HINO 300 SERIES CREW CAB (WORKS)	NO4834 \$4,715.36			5.83 \$3,944.0		\$14,839 \$19,8	781 \$100	1000 (\$35,000	\$80.000 20	528 82	11/211	461 5 300 \$	18 \$32.19 \$	\$64,614	\$28,062 \$107,5	59 326 5	17 1143	\$39	48 \$8 965 73	331.25	\$35.31	\$123.19	\$12.32 \$16.	26 <u>\$152</u>	\$146	\$54.55	\$16,365	\$14,299 Consider Increase In Fees - 2022/23
P8220	NO4846 2014 HINO 300 SERIES 3T TIPPER (WORKS)	NO4846 \$1,294.75	\$464.00	\$215.22 \$703	3.45 \$2,854.9	98 \$4,499.97	\$5,532 \$10,0		(420)55	\$80,000 15	488 118	18 \$5,333	700	58 57.90 \$	16 \$9,213	\$6,941 \$21,6	87 765 6	89 2154	\$10	18 \$7,047.72	\$31.25	\$35.31	\$84.25	\$8.42 \$11.3		\$121	\$13.55	\$9,485	\$12,381
P8215	NO401 1992 MITSUBISHI FLO CON UNIT (WORKS)	NO401 \$1,019.84	\$0.00	\$830.07 \$412	2.39 \$1,144.7	76 \$2,749.95	\$3,407 \$6,1	157 \$100	,000 (\$5,000	\$95,000 15	2761 305	\$6,333	297 \$	21 \$11.47 \$	\$3,729	\$15,954 \$23,0	90 273 1	71 741	\$31	52 \$9,254.72	\$31.25	\$35.31	\$119.05	\$11.90 \$15.	71 \$147	\$132	\$26.34	\$7,823	\$15,588 Being Traded 2021/22
P8218	1EEF863 2006 ISUZU FVZ1400 TRUCK	1EEF863 \$1,145.17	\$0.00	\$1,275.28 \$893	3.05 \$1,624.5	50 \$7,658.96	\$4,938 \$12,5	597 \$150	,000 (\$20,000	\$130,000 15	1716 192	\$8,667	208 \$	12 \$23.74 \$	55 \$16,894	\$13,114 \$34,9	146 341 3	40 889	\$39	<u>81</u> \$8,176.42	\$31.25	\$35.31	\$147.54	\$14.75 \$19.4	48 \$182	\$153	\$56.82	\$11,819	\$16,843 Being Sold 2021/22
P8514	NO4792 2012 DYNAPAC PAD FOOT ROLLER (WORKS)	NO4792 \$1,353.52	\$0.00	\$621.40 \$1,16	50.06 \$3,775.0	3 \$3,995.92	\$6,910 \$10,9	906 \$200	,000 (\$40,000	\$160,000 15	1899 215	\$10,667	255 \$	12 \$27.10 \$	59 \$4,239	\$7,523 \$18,6	72 23	95 373	<u>\$50</u>	92 \$12,765.14	\$31.25	\$35.31	\$158.45	\$15.85 \$20.5	92 \$195	\$102	\$80.30	\$20,477	\$23,432 Sell At End Of Life, Concider Increase In Fees 2022/23
P8516	NO237 2020 CATERPILLAR CW34NN RUBBER TYRED ROLLER (WORKS) (08516)	NO237 \$2,546.88	\$53.59	\$1,242.88 \$1,93	9.34 \$6,103.0	07 \$0.00	\$11,886 \$11,8	886 \$164	,480 (\$95,000	\$69,480 15	206 79	2 \$4,632	586	\$8 \$20.28 \$	28 \$29,079	\$13,838 \$54,8	02 624 6	08 1818	<u>\$30</u>	38 \$17,664.60	\$31.25	\$35.31	\$104.61	\$10.46 \$13.8	81 \$129	\$139	\$31.83	\$18,652	\$22,297
P8517	NO4516 2013 CATERPILLAR CW34NN RUBBER TYRED ROLLER (WORKS) 1085171	NO4516 \$4,811.20			96.53 \$4,631.6		\$16,466 \$20,3	129 \$160	,000 (\$95,000	\$65,000 15	4157 463	\$4,333	479	§9 \$34.38 \$	\$21,707	\$21,034 \$59,2	107 396 6	69 1544	\$38	47 \$18,367.98	\$31.25	\$35.31	\$113.96	\$11.40 \$15.0	04 \$140	\$139	\$138.70	\$66,437	\$22,701
P8518 P8311	NO4929 2015 HAMM 3520HT STEEL VIBE ROLLER (WORKS) 3 PT LINKAGE BROOM (HYDRAULIC) (WORKS)	NO4929 \$1,800.40 Unlicensed \$0.00			01.33 \$6,139.5		\$35,962 \$39,2	292 \$200	,000 (\$65,000	\$135,000 15	2793 305	\$9,000	258 \$	35 \$139.39 \$1	74 \$39,607	\$21,771 \$97,3	40 986 5	45 1789	\$54	89 \$14,037.82	\$31.25	\$35.31	\$155.86	\$15.59 \$20.5	57 \$192	\$102	\$54.38		\$23,038 Consider Increase In Fees - 2022/23
P8312	NO2768 2013 SEWELL TB2000E ROAD SWEEPER (WORKS)	NO2768 \$2.117.45	,	\$0.00 \$45	.16 \$0.00 3.59 \$215.5	_	\$45 \$4	15 \$10	***	\$5,000 40	0 1	3125	1 \$1			\$45 \$1	35 0	0 1	<u>\$135</u>	<u>60</u> \$135.46	5					n/a		\$45 \$5,360	\$45 Sell Item. Currently At Golf Club
P67	2018 BOMAG TWIN DRUM TURF ROLLER (PARKS)	32,117.43 Unlicensed \$214		\$341 \$6			\$4,714 \$7,5		(45)555	\$30,000 20	93 14	\$1,500	82 \$		76 \$220	\$3,781 \$8,7		26 212	\$41	\$3,371.07	7 \$0.00	\$0.00	\$59.40	\$5.94 \$7.8	84 <u>\$73</u>	\$106		\$1,250	62 220
P22	NO764 2021 BOMAG TWIN VIBRATING ROLLER (WORKS)	NO764 \$72	\$0	\$0 \$26			\$585 \$58	85 \$35 137 \$47	17-7	\$27,000 15	0 24	\$1,800	50 \$	36 \$11.71 \$ 97 \$1.82 \$12.	48 \$891 79 \$8.443	\$37 \$1,5 \$5,796 \$14.6		0 143	511 5	47 \$529.24 31 \$4.785.62	\$31.25	\$35.31	\$97.47	\$9.75 \$12.5	07 6120	n/a	\$25.00	\$6,322	\$7,419 Auto Recover To Clayton Oval
원 P968	NO2731 2013 FOUR AXLE SIDE TIPPER TRAILER (WORKS)	NO2731 \$2,812	\$6,927	\$7,111 \$50	_		\$17,358 \$19,8			\$80.000 20	0 79	32,033	708 \$5	01 \$21.75 \$26.	40,110	\$9,014 \$36.5		13 2500	\$15	20 \$11.654.45	\$0.00	\$0.00	\$19.62	\$1.96 \$2.5	, , , , , , , , , , , , , , , , , , , ,	\$121	\$18.78	\$14,986	\$15,654
P P P P P P P P P P P P P P P P P P P	NO2706 2013 FOUR AXLE SIDE TIPPER TRAILER (WORKS)	NO2706 \$4,859	\$0	\$4,517 \$47	75 \$0	\$2,499.90	\$9,850 \$12,3		,	\$80,000 20	0 91		913 \$4.	38 \$10.79 \$15.		\$8,106 \$26,7		99 2452	\$11	15 \$9,974.17	7 \$0.00	\$0.00	\$15.31	\$1.53 \$2.0		\$41	\$13.64	\$12,453	\$13,974
P970	NO2260 1994 THREE AXLE DOG TRAILER (WORKS)	NO2260 \$1,074	\$1,347	\$85 \$14	10 \$0	\$374.92	\$2,647 \$3,0	022 \$80	.000 (\$10,000	\$70,000 30	0 10	9 \$2,333	109 \$21.			\$5,912 \$11,6		98 405	\$29	50 \$3,126.80	\$0.00	\$0.00	\$50.09	\$5.01 \$6.0	61 \$62	\$41	\$63.94	\$6,969	\$5,460
P8823	NO2830 2013 BARTCO TRAFFIC LIGHTS (WORKS)	NO2830 \$0.00		\$0.00 \$91		_	\$91 \$76	61 \$15	.000 (\$3,000	\$12,000 20	0 10	\$600	100 \$6.	00 \$0.91 \$6.	91 \$97	\$110 \$2	97 100 1	00 300	<u>\$1</u>	<u>\$7</u> \$798	\$0.00	\$0.00	\$6.99	\$0.70 \$0.9	92 \$9	n/a		\$691	\$691
P8823A	NO2831 2013 BARTCO TRAFFIC LIGHTS (WORKS)	NO2831 \$0.00			.03 \$0.00		\$91 \$76	61 \$15	000 (\$3,000	\$12,000 25	0 10	\$480	100 \$4	80 \$0.91 \$5.	71 \$97	\$91 \$2	78 100 1	00 300	\$1	\$6 \$779	\$0.00	\$0.00	\$5.73	\$0.57 \$0.	76 \$7	n/a		\$571	\$571
P70	1TQY201 EMEERGENCY TRAILER W/ GENERATOR MOBILE (TRAILER MOUNTED) VISUAL DISPLAY UNIT	1TQY201 \$187.48 NO2959 \$0.00			7.89 \$420.5		\$889 \$1,9		000 (\$5,000	\$15,000 25	0 10	3000	100 \$6.	72.02		\$240 \$1,8	18 100 1	00 300	\$6	12 \$2,324		\$0.00	\$12.06	\$1.21 \$1.5		n/a		\$1,489	\$1,489
P8814	NO2318 FUEL TRAILER (WORKS)	NO2959 \$0.00 NO2318 \$148.08		\$0.00 \$23 \$12.85 \$110	0.10 \$0.00	_	\$23 \$2,1	165 \$21	416 (\$2,500	\$18,916 25	0 10	\$/5/	100 \$7.	57 \$0.23 \$7.	80 \$0	\$155 \$1	78 0 1	00 200	\$1	\$8 \$479	\$0.00	\$0.00	\$8.46	\$0.85 \$1.3	12 \$10	n/a		\$780	\$780
F8 P8	NGN13292 GRAFFITI RESPONSE TRAILER (WORKS)	NGN13292 \$592.37	,		.24 \$0.00		\$271 \$33	33 \$6,	000 (\$500)	\$5,500 25	0 25	3220	250 \$0.	88 \$1.08 \$1.	96 \$1,000	\$121 \$1,3	91 250 2	50 750	<u>\$2</u>	\$3 \$2,643	\$0.00	\$0.00	\$2.74	\$0.27 \$0.3	36 <u>\$3</u>	n/a		\$491	\$491
P8822	NO2749 UTILITY TRAILER (FURNITURE)	NO2749 \$0.00			.21 \$0.00		\$984 \$98	32,	(5500)	\$2,000 25 \$4,500 25	0 50	200	250 \$0.: 50 \$3.	33.54	3033	\$221 \$1,8	250 2	50 750	\$3	\$3 \$3,151 \$5 \$395	\$0.00	\$0.00	\$2.85	\$0.29 \$0.3 \$0.46 \$0.6	30 24	n/a		\$1,064	\$1,064
P31	NGN13182 1968 GARDENER EQUIPMENT TRAILER (WORKS)	NGN13182 \$0.00			.12 \$0.00		\$48 \$4	, ,,,	(4000)	\$2,000 25	0 50	7200	50 \$3.			\$73 61	99 50	50 150	\$1	\$5 \$395 \$3 \$451	\$0.00	\$0.00	\$4.56	\$0.46 \$0.6	_	n/a		\$228	\$228
P42	KN2189 2004 EMULSION TRAILER (WORK)	KN2189 \$0.00			.12 \$0.00	_	\$23 \$2		500 (\$500)	\$2,000 25	0 50	\$80	50 \$1			\$23	69 50	50 150	\$0	<u>52</u> \$319	72.22	\$0.00	\$2.95	\$0.29 \$0.3	_	n/a		\$103	\$103
P46	NGN3146 1985 TORO MOWER TRAILER (WORKS)	NGN3146 \$114.23	\$0.00	\$52.40 \$63	.26 \$0.00	\$0.00	\$230 \$23			\$2,000 25	0 50	\$80	50 \$1			\$23 \$8	101 50	50 150	<u>\$5</u>	\$7 \$1,056	\$0.00	\$0.00	\$6.94	\$0.69 \$0.5		n/a		\$310	\$310
P48	1TNA405 2012 LOADSTAR BOXTOP TRAILER (WORKS)	1TNA405 \$0.00	\$415.09	\$0.00 \$38	.17 \$0.00	\$0.00	\$453 \$45	53 \$2,	500 (\$500)	\$2,000 25	0 50	\$80	50 \$1.	50 \$9.07 \$10.	57 \$38	\$38 \$5	29 50	50 150	\$4	<u>\$5</u> \$782	\$0.00	\$0.00	\$5.13	\$0.51 \$0.6	68 \$6	n/a		\$533	\$533
P52	1TNA692 2012 LOADSTAR TRAILER 6x4 (WORKS)	1TNA692 \$415.54		\$91.32 \$23	_		\$530 \$53	30 \$2,	500 (\$500)	\$2,000 25	0 50	500	50 \$1.	50 \$10.60 \$12.	20 \$418	\$23 \$9	71 50	50 150	\$6	\$8 \$1,227	\$0.00	\$0.00	\$8.07	\$0.81 \$1.0	07 \$10	n/a		\$610	\$610
P53	1TNR029 2012 LOADSTAR BOXTOP TRAILER 7x4 (WORKS)	1TNR029 \$0.00		\$0.00 \$33			\$33 \$3	3 \$2,	500 (\$500)	\$2,000 25	0 50	300	50 \$1			\$33 \$1	11 50	50 150	<u>\$1</u>	\$2 \$361	\$0.00	\$0.00	\$2.34	\$0.23 \$0.3		n/a		\$113	\$113
P57 P8813	1TOQ338 2013 TIPPER TRAILER (PARKS) 1TASS67 LOADSTAR TRAILER SIGNS (WORKS)	1TOQ338 \$565.58			.18 \$0.00	_	\$1,034 \$1,0	34 \$6,	500 (\$1,000	\$5,500 25	0 50	3220	50 \$4.	72		\$44 \$1,2	15 50	50 150	\$8	13 \$1,474	\$0.00	\$0.00	\$12.50	\$1.25 \$1.6		n/a		\$1,254	\$1,254
P8820	NO2785 UTILITY BOXTOP TRAILER (WORKS)	1TAS567 \$0.00 NO2785 \$0.00		\$0.00 \$53 \$0.00 \$23	.12 \$0.00	_	\$53 \$5	3 \$2,	(4000)	\$2,000 25	0 50	380	50 \$1			\$218 \$3	24 50	50 150	\$2	\$4 \$576	\$0.00	\$0.00	\$3.76	\$0.38 \$0.5		n/a		\$133	\$133
		30.00	20.00	, vv 323	30.00	30.00	\$23 \$2	13 \$2,	500 (\$500)	\$2,000 25	, , s	\$80	50 \$1	50 \$0.46 \$2.	06 \$23	\$171 \$2	17 50	50 150	<u>\$1</u>	<u>\$3</u> \$469	\$0.00	\$0.00	\$3.05	\$0.30 \$0.4	40 <u>\$4</u>	n/a		\$103	\$103
																												\$606,352 \$773	,//8

Annual Depreciation is based on the (Cost of Plant - Trade)/Life of Plant (Years)

	Summar	y roi 2020/21	
	Actuals	Synergy Recovery Rates	Worksheet Recovery Rates
otal POC Ex Depreciation	\$609,520		\$673,171
epreciation	\$239,257		\$313,964
otal POC Inc Depreciation	\$848,777	\$774,007	\$987,134

\$138,357 (\$74,770) \$223,171

SHIRE LIGHT FLEET AUTO RECOVERY

	PLANT			PLANT OPERATING COSTS SYNERGY 2020/21 PLANT REPLACEM										EMENT COS	STS	ESTIMATED DEPRECIATION	
	NUMBER	PLANT DESCRIPTION	REGO	PLANT REPAIR WAGES	TYRES & TUBES	PARTS & REPAIRS	INSURANCE & LICENCES	FUEL & OIL	SYNERGY DEPRECIATION	Total Annual POC Ex	TOTAL POC INC DEP	Purchase Cost	Estimated Trade Value	Change Over Total	Change Over Rate	ANNUAL DEPRECIATION	
	P967	NO01 2019 HOLDEN COLORADO (MO)	NO01	\$0.00	\$1,012.37	\$840.73	\$725.90	\$3,548.60	\$3,672.13	\$6,128	\$9,800	\$40,393	(\$35,000)	\$5,393	3	\$1,798	
	P8164	1NO 2018 NISSAN NAVARA (CF)	1NO	\$1,145.16	\$1,060.00	\$783.36	\$710.50	\$4,851.76	\$3,499.99	\$8,551	\$12,051	\$36,498	(\$30,000)	\$6,498	3	\$2,166	
TIES	P26	00NGN 2018 NISSAN NAVARA (MAINT FOREMAN)	00NGN	\$1,350.48	\$508.45	\$494.26	\$699.99	\$2,685.47	\$2,699.93	\$5,739	\$8,439	\$36,498	(\$30,000)	\$6,498	3	\$2,166	
UTILI	P8144	NO591 2021 Isuzu DMax (MECHANIC)	NO591	\$389.99	\$0.00		\$443.49	\$612.72		\$1,459	\$1,459	\$40,720	(\$20,000)	\$20,720	3	\$6,907	
CREW UTILITIES	P8165	NO03 2021 Isuzu Dmax (WORKS)	NO03	\$1,681.66	\$500.00		\$597.02			\$5,490	\$11,090	\$30,698	(\$20,000)	\$10,698	3	\$3,566	
WORKS	P63	NOO 2020 MITSUBISHI TRITON (WORKS GRADER UTE)	NO0	\$396.64	\$0.00		\$553.84	\$1,321.30		\$2,441	\$4,141		(\$20,000)		3	\$5,000	_
OOR W	P21	NO592 MITSUBISHI TRITON (L/H PARKS & GARDENS)	NO592	\$372.65	\$640.00	\$618.10	\$623.23	\$2,438.04	\$2,599.95	\$4,692	\$7,292	\$30,105	(\$20,000)	\$10,105	3	\$3,368	Recovered
OUTDOOR	P18	NGN93 2020 ISUZU D-MAX SINGLE CAB (GARDENER L/H)	NGN93	\$1,191.77	\$30.00	\$4,726.67	\$470.17	\$1,130.43	\$2,341.05	\$7,549	\$9,890	\$25,752	(\$20,000)	\$5,752	3	\$1,917	ecov
	P17	NGN802 2018 MITSUBISHI TRITON (GARDENER)	NGN802	\$1,058.50	\$591.45	\$1,030.24	\$588.03	\$1,623.67	\$1,799.93	\$4,892	\$6,692	\$26,045	(\$20,000)	\$6,045	3	\$2,015	to R
	P62	NGN15581 Isuzu Dmax 2021 (OVALS)	NGN1558		\$35.00					\$2,704	\$5,404	\$38,500	(\$20,000)		3	\$6,167	e Auto
	P1	1NGN 2019 TOYOTA PRADO (CEO)	1NGN	\$0.00		\$2,013.77		\$5,369.91			\$13,866	\$56,752	(\$40,000)		2	\$8,376	sare
S	P2	NGN00 2019 HOLDEN ACADIA LTZ (EMDRS)	NGN00	\$0.00	\$0.00	\$1,437.59	\$751.93	\$4,976.52	\$3,718.39	\$7,166	\$10,884	\$42,567	(\$35,000)	\$7,567	2	\$3,784	Vehicles are
HICLES/RANGERS	P4	NGNO 2018 MITSUBISHI ASX (MCLC)	NGN0	\$0.00		\$1,361.83	\$601.16			\$3,726	\$5,626	\$23,724	(\$15,000)	\$8,724	2	\$4,362	Veh
ES/RA	P5	ONGN 2018 FORD ESCAPE (EMCCS)	0NGN	\$0.00	\$0.00	\$2,680.49	\$727.87	\$1,880.79		\$5,289	\$8,089	\$38,107	(\$25,000)	\$13,107	2	\$6,554	These
	P6	NGN2 MY20 HOLDEN TRAX LS 1.4L TURBO (BS)	NGN2	\$0.00	\$421.87	\$1,180.77	\$532.50	\$3,207.48	\$1,777.07	\$5,343	\$7.120	\$30,000	(\$14,000)	\$16.000	2	\$8,000	Ė
ADMINISTRATION VE	P7	NGN417 2020 Mazda BT-50 4x4 (RANGER)	NGN417	\$0.00		\$1,784.37		\$3,016.53				\$47,456	(\$30,000)		3	\$5,819	
STRAI	P47	002NGN 2018 MITSUBISHI ASX (MF)	002NGN	\$0.00		\$1,754.95		\$2,907.93			\$7,725		(\$15,000)		2	\$5,982	
DMIN	P65	032NGN 2018 HOLDEN LS TRAX (EHO)	032NGN	\$0.00	\$122.89	\$1,918.99	\$737.83	\$2,945.37	\$6,399.88	\$5,725	\$12,125	\$20,462	(\$15,000)	\$5,462	2	\$2,731	
A	P700	ONO 2020 HOLDEN TRAILBLAZER LTZ (EMTRS)	ONO	\$0.00	\$1,208.33	\$1,022.45	\$751.93	\$3,547.36	\$3,649.76	\$6,530	\$10,180	\$40,147	(\$35,000)	\$5,147	2	\$2,574	
	P8163	NO05 2020 Isuzu DMax	NO05	\$0.00		\$2,364.95		\$3,522.06			\$9,640		(\$35,000)		3	\$7,544	

<u>\$57,792.37</u> <u>\$109,863</u> <u>\$167,656</u>

\$90,793

PROPOSED AUTO RECOVERY LIST

PLANT NUMBER	PLANT ITEM	REGISTRATION	AUTO RECOVERY COST TO GL ACCOUNT
P835	NGN339 1992 TCM FRONT END LOADER (WORKS)	NGN339	RMGEN
P834	NO1225 KOMATSU FG25T-12 FORKLIFT (WORKS)	NO1225	RMGEN
P39	JOHN DEERE X324 RIDE ON MOWER (CARAVAN PARK)	UNLICENCED	W150
P29	NGN12070 2002 MOWER/CATCHER TRAILER (WORKS)	NGN12070	W070 40%, W071 40%, W083 20%
P67	2018 BOMAG TWIN DRUM TURF ROLLER (PARKS)	UNLICENCED	W071
P29	NGN12070 2002 MOWER/CATCHER TRAILER (WORKS)	NGN12070	W070 40%, W071 40%, W083 20%
P8823	NO2830 2013 BARTCO TRAFFIC LIGHTS (WORKS)	NO2830	RMGEN
P8823A	NO2831 2013 BARTCO TRAFFIC LIGHTS (WORKS)	NO2831	RMGEN
P60	1TQY201 EMEERGENCY TRAILER w/ GENERATOR	1TQY201	B0260 20%, 2110815 80%
P70	MOBILE (TRAILER MOUNTED) VISUAL DISPLAY UNIT	NO2959	2130200
P8814	NO2318 FUEL TRAILER (WORKS)	NO2318	RMGEN
P8	NGN13292 GRAFFITI RESPONSE TRAILER (WORKS)	NGN13292	RMGEN
P8822	NO2749 UTILITY TRAILER (FURNITURE)	NO2749	RMGEN
P31	NGN13182 1968 GARDENER EQUIPMENT TRAILER (WORKS)	NGN13182	W071
P42	KN2189 2004 EMULSION TRAILER (WORK)	KN2189	RMGEN
P46	NGN3146 1985 TORO MOWER TRAILER (WORKS)	NGN3146	W080
P48	1TNA405 2012 LOADSTAR BOXTOP TRAILER (WORKS)	1TNA405	RMGEN
P52	1TNA692 2012 LOADSTAR TRAILER 6x4 (WORKS)	1TNA692	RMGEN
P53	1TNR029 2012 LOADSTAR BOXTOP TRAILER 7x4 (WORKS)	1TNR029	RMGEN
P57	1TOQ338 2013 TIPPER TRAILER (PARKS)	1TOQ338	16.66% EACH -W060, W061, W062, W063, W064, W065
P8813	1TAS567 LOADSTAR TRAILER SIGNS (WORKS)	1TAS567	RMGEN
P8820	NO2785 UTILITY BOXTOP TRAILER (WORKS)	NO2785	RMGEN
P967	NO01 2019 HOLDEN COLORADO (MO)	NO01	2140238
P8164	1NO 2018 NISSAN NAVARA (CF)	1NO	2140238
P26	00NGN 2018 NISSAN NAVARA (WORKS FOREMAN)	00NGN	2140238
P8144	NO591 2021 Isuzu DMax (MECHANIC)	NO591	2140238
P8165	NO03 2021 Isuzu Dmax (WORKS)	NO03	RMGEN
P63	NOO 2020 MITSUBISHI TRITON (WORKS GRADER UTE)	NO0	RMGEN
P21	NO592 MITSUBISHI TRITON (L/H PARKS & GARDENS)	NO592	Verge 25%, 25% EACH - W070,W071, W020
P18	NGN93 2020 ISUZU D-MAX SINGLE CAB (GARDENER L/H)	NGN93	16.66% EACH -W060, W061, W062, W063, W064, W065
P17	NGN802 2018 MITSUBISHI TRITON (GARDENER)	NGN802	25% EACH -Verge, W079, W066, W065
P62	NGN15581 Isuzu Dmax 2021 (OVALS)	NGN15581	16.66 EACH -W073, W080, W067, W068, W069, W074
P1	1NGN 2019 TOYOTA PRADO (CEO)	1NGN	121405100
P2	NGN00 2019 HOLDEN ACADIA LTZ (EMDRS)	NGN00	121006140
P4	NGNO 2018 MITSUBISHI ASX (MCLC)	NGN0	121406100
P5	ONGN 2018 FORD ESCAPE (EMCCS)	ONGN	121405100
P6	NGN2 MY20 HOLDEN TRAX LS 1.4L TURBO (BS)	NGN2	121303150
P7	NGN417 2020 Mazda BT-50 4x4 (RANGER)	NGN417	120504070
P47	002NGN 2018 MITSUBISHI ASX (MF)	002NGN	121405100
P65	032NGN 2018 HOLDEN LS TRAX (EHO)	032NGN	120703140
P700	ONO 2020 HOLDEN TRAILBLAZER LTZ (EMTRS)	0NO	121402100
P8163	NO05 2020 Isuzu DMax (SENIOR RANGER)	NO05	120504070

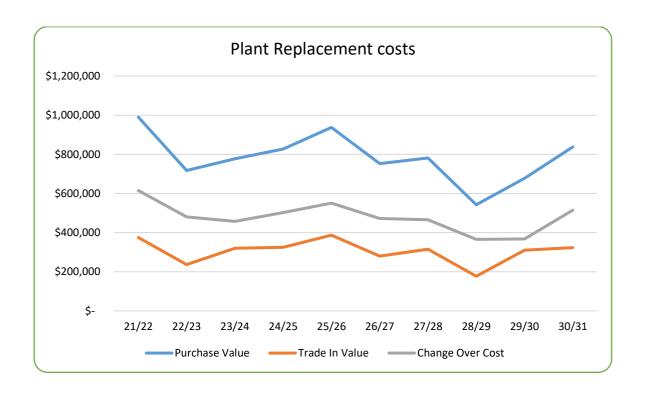
				PLANT C	OST RECOVE	RY 20/21			
		PLANT	T/2500				DEPRECIATION		51 .
Key	Plant Description	REPAIR	TYRES &	PARTS &	INSURANCE	FUEL & OIL		TOTAL	Plant
,	•	WAGES	TUBES	REPAIRS	& LICENCES				Hours
P1	1NGN 2019 TOYOTA	\$0.00	\$0.00	\$2,013.77	\$893.58	\$5,369.91	\$5,588.86	\$13,866.12	0
P10	NGN847 MITSUBISHI	\$0.00	\$527.73	\$2,700.68	\$704.40	\$2,941.46	\$1,099.96	\$7,974.23	0
P11	NGN10179 2018 TOY	\$0.00	\$0.00	\$764.28	\$492.34	\$810.01	\$5,999.93	\$8,066.56	0
P12	NGN13362 2016 TRA	\$0.00	\$0.00	\$2,680.91	\$38.56	\$0.00	\$0.00	\$2,719.47	0
P13	NGN15333 2014 MAZ	\$0.00	\$0.00	\$366.36	\$520.05	\$1,207.79	\$1,499.91	\$3,594.11	0
P14	NGN219 2019 NISSA	\$0.00	\$0.00	\$2,501.13	\$643.89	\$4,997.10	\$2,611.73	\$10,753.85	0
P15	NGN11555 2016 VOL	\$0.00	\$290.45	\$309.42	\$784.36	\$1.103.23	\$2,999.94	\$5,487.40	0
P16	NGN6121 1982 TWIN	\$0.00	\$0.00	\$0.00	\$50.18	\$0.00	\$0.00	\$50.18	0
P17	NGN802 2018 MITSU	\$1,058.50	\$591.45	\$1,030.24	\$588.03	\$1,623.67	\$1,799.93	\$6,691.82	238.5
P18	NGN93 2020 ISUZU	\$1,191.77	\$30.00	\$4,726.67	\$470.17	\$1,130.43	\$2,341.05	\$9,890.09	4
P2	NGN00 2019 HOLDEN	\$0.00	\$0.00	\$1,437.59	\$751.93	\$4,976.52	\$3,718.39	\$10,884.43	0
P20	NO4234 1999 HONDA	\$0.00	\$0.00	\$0.00	\$25.09	\$0.00	\$0.00	\$25.09	0
P21	NO592 MITSUBISHI	\$372.65	\$640.00	\$618.10	\$623.23	\$2,438.04	\$2,599.95	\$7,291.97	5
P22	NO620 2002 BOMAG	\$72.49	\$0.00	\$0.00	\$267.80	\$96.67	\$999.98	\$1,436.94	31.3
P23	NO4141 2010 CATER	\$1,919.96	\$1,520.00	\$3,030.83	\$596.10	\$1,837.68	\$5,599.93	\$14,504.50	272.3
P24	1EUF156 HINO ROAD	\$9,516.10	\$1,554.55	\$10,317.50	\$613.09	\$7,209.14	\$7,499.92	\$36,710.30	506.6
P25	NGN830 2017 FUSO	\$851.28	\$0.00	\$527.72	\$1,154.44	\$4,044.78	\$6,999.98	\$13,578.20	775.7
P26	00NGN 2018 NISSAN	\$1,350.48	\$508.45	\$494.26	\$699.99	\$2,685.47	\$2,699.93	\$8,438.58	, , <u>, , , , , , , , , , , , , , , , , </u>
P29	NGN12070 2002 MOW	\$1,394.23	\$0.00	\$1,070.24	\$43.19	\$0.00	\$0.00	\$2,507.66	128.5
P30	NGN12158 1980 TWI	\$1,394.23	\$0.00	\$1,070.24	\$48.21	\$0.00	\$2,299.97	\$2,684.06	128.3
P30	NGN12158 1980 TWI NGN13182 1968 GAR	\$199.24	\$0.00	\$136.64	\$48.21	\$0.00	\$2,299.97	\$2,684.06	0
P31	NGN390 2004 JOHN	\$1,400.30	\$4,675.00	\$2.607.57	\$466.74	\$1,916.31	\$2,899.96	\$13,965.88	167.5
P35	1EVP731 2015 CAT	\$1,400.30	\$4,675.00	\$2,607.57	\$406.74	\$1,916.31	\$3,999.92	\$13,965.88	530.2
P38	SMALL PLANT	\$32,327.96	\$0.00	\$13,193.31	\$200.70	\$6,631.97	\$0.00	\$52,010.44	0
P39	JOHN DEERE X324 R	\$165.84	\$0.00	\$12,849.81	\$200.70	\$0.00	\$509.93	\$694.84	0
P39	NGNO 2018 MITSUBI	\$0.00	\$0.00	\$1,361.83	\$601.16	\$1,762.91	\$1,899.91	\$5,625.81	0
P40	NGN13077 2008 LOA	\$0.00	\$0.00	\$4,567.00	\$60.22	\$1,762.91	\$0.00	\$4,627.22	0
P40 P42	KN2189 2004 EMULS	\$0.00	\$0.00	\$4,367.00	\$23.12	\$0.00	\$0.00	\$23.12	0
P42		+							0
	009NGN 2017 TOYOT	\$0.00	\$0.00	\$499.32	\$780.91	\$1,451.57	\$2,999.94	\$5,731.74	0
P44 P46	NGN839 2019 Toyot	\$0.00	\$0.00	\$1,203.39	\$582.06	\$1,275.13	\$2,020.79	\$5,081.37	0
P46 P47	NGN3146 1985 TORO	\$114.23 \$0.00	\$0.00 \$0.00	\$52.40 \$1,754.95	\$63.26 \$594.63	\$0.00 \$2,907.93	\$0.00 \$2,467.52	\$229.89	0
	002NGN 2018 MITSU	<u> </u>		<u> </u>				\$7,725.03	0
P48 P49	1TNA405 2012 LOAD	\$0.00	\$415.09	\$0.00	\$38.17	\$0.00	\$0.00	\$453.26	0
P49 P5	SMALL PLANT HOM	\$0.00	\$0.00 \$0.00	\$1,735.22	\$0.00 \$727.87	\$180.94 \$1,880.79	\$0.00	\$1,916.16	0
P52	0NGN 2018 FORD ES	\$0.00 \$415.54		\$2,680.49 \$91.32			\$2,799.91	\$8,089.06	0
	1TNA692 2012 LOAD		\$0.00		\$23.12	\$0.00	\$0.00	\$529.98	0
P53 P54	1TNR029 2012 LOAD	\$0.00	\$0.00	\$0.00	\$33.47 \$30.11	\$0.00	\$0.00	\$33.47	0
	JOHN DEERE RIDE O	\$0.00	\$0.00	\$1,183.67	\$23.12	\$0.00	\$0.00	\$1,213.78	0
P55	1TOU115 LOADSTAR	\$0.00	\$0.00	\$0.00		\$0.00	\$0.00	\$23.12	0
P56 P57	990NGN 2015 MITSU	\$0.00 \$565.58		\$501.40		\$1,194.84	\$7,499.92	\$10,555.34	0
	1TOQ338 2013 TIPP	+	\$252.27	\$175.37	\$41.18 \$201.02	\$0.00	\$0.00 \$739.92	\$1,034.40	0
P58	Cold Planer for 2	\$0.00	\$0.00	\$0.00	· ·	\$0.00		\$940.94	622.0
P59	1GPJ543 2018 TORO	\$7,932.27	\$86.37	\$8,400.15		\$2,317.87	\$1,699.95	\$20,823.47	622.9
P6 P60	NGN2 MY20 HOLDEN	\$0.00	\$421.87	\$1,180.77	\$532.50 \$167.89	\$3,207.48	\$1,777.07	\$7,119.69	0
P60 P62	1TQY201 EMEERGENC	\$187.48	\$0.00	\$113.59 \$232.66		\$420.53	\$1,049.93	\$1,939.42	274.0
	NGN15581 MAZDA BT	\$548.80	\$35.00	\$232.66	\$672.18 \$553.84	\$1,215.38 \$1,321.30	\$2,699.93	\$5,403.95 \$4,140.60	374.6
P63	NOO 2017 MITSUBIS	\$396.64	\$0.00				\$1,699.95		0
P65	032NGN Mazda CX3	\$0.00	\$122.89	\$1,918.99	\$737.83	\$2,945.37	\$6,399.88	\$12,124.96	0
P66	2017 JOHN DEERE R	\$1,468.25	\$0.00	\$849.13	\$88.84	\$0.00	\$0.00	\$2,406.22	0
P67	2018 BOMAG TWIN D	\$213.73	\$0.00	\$340.70		\$31.02	\$0.00	\$585.45	
P7	NGN417 2020(Range	\$0.00	\$222.73	\$1,784.37	\$941.94	\$3,016.53	\$178.35	\$6,143.92	0
P70	MOBILE (TRAILER M	\$0.00	\$0.00	\$0.00	\$23.12	\$0.00	\$2,141.48	\$2,164.60	0
P700	ONO 2020 HOLDEN T	\$0.00	\$1,208.33	\$1,022.45	\$751.93	\$3,547.36	\$3,649.76	\$10,179.83	0
P8	NGN13292 GRAFFITI	\$592.37	\$145.73	\$187.96	\$58.24	\$0.00	\$0.00	\$984.30	0
P8144	NO591 2021 Isuzu	\$389.99	\$0.00	\$12.85	\$443.49	\$612.72	\$0.00	\$1,459.05	0
P8163	NO05 Isuzu D Max	\$0.00	\$0.00	\$2,364.95	\$1,053.34	\$3,522.06	\$2,699.93	\$9,640.28	0
P8164	1NO 2018 NISSAN N	\$1,145.16	\$1,060.00	\$783.36		\$4,851.76	\$3,499.99	\$12,050.77	0
P8165	NO03 2021 Isuzu d	\$1,681.66	\$500.00	\$612.17	\$597.02	\$2,099.32	\$5,599.93	\$11,090.10	0
P8212	NO1 2018 NISSAN U	\$4,602.97	\$3,872.00	\$2,462.14	\$3,235.06	\$19,527.79	\$21,499.93	\$55,199.89	958.7
P8213	NO3 2020 NISSAN U	\$5,023.58	\$0.00	\$4,120.76		\$17,782.76	\$19,652.07	\$49,063.99	936.5
P8215	NO401 1992 MITSUB	\$1,019.84	\$0.00	\$830.07	\$412.39	\$1,144.76	\$2,749.95	\$6,157.01	287.4
P8216	NO2 2009 NISSAN U	\$4,088.80	\$0.00	\$4,003.60		\$5,313.63	\$4,999.91	\$19,838.63	401.1
P8217	NO4 2010 NISSAN U	\$4,306.00	\$0.00	\$9,078.33		\$7,347.38	\$8,124.90	\$30,401.66	661.1
P8218	1EEF863 2006 ISUZ	\$1,145.17	\$0.00	\$1,275.28		\$1,624.50	\$7,658.96	\$12,596.96	214.2
P8219	NO4834 2014 HINO	\$4,715.36	\$50.00	\$1,229.50		\$3,944.01	\$5,124.96	\$15,780.66	317.2
P8220	NO4846 2014 HINO	\$1,294.75	\$464.00	\$215.22	\$703.45	\$2,854.98	\$4,499.97	\$10,032.37	726.9
P8311	3 PT LINKAGE BROO	\$0.00	\$0.00	\$0.00	\$45.16	\$0.00	\$0.00	\$45.16	0

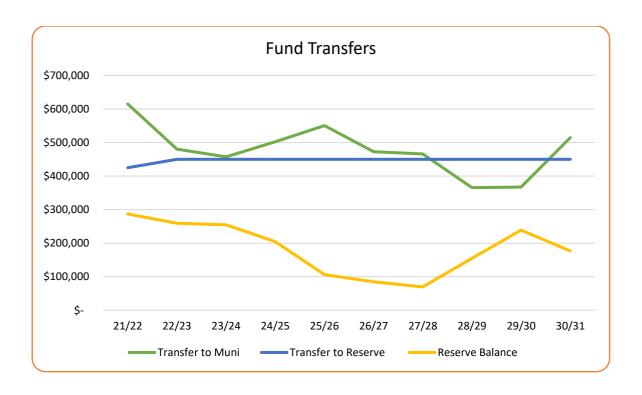
P833 2019 JCB SCX BACK					PLANT C	OST RECOVE	RY 20/21			
Rey Plant Description REPAIR TITIBLE PLICE ACT BULL 80 IL TOTAL P8312 NOZPGE 2013 SEWLE \$2,117.45 \$0.00 \$2,227.21 \$153.59 \$215.55 \$2,874.93 \$7,588.73 \$102.12 P833 2019 JCB SCX BACK \$4,210.05 \$0.00 \$24.34 \$155.23 \$366.58 \$379.99 \$30,802.31 699.1 P834 NO1225 KOMANTSU FG \$57.23 \$0.00 \$24.34 \$155.23 \$366.58 \$379.99 \$516.56.89 (699.18) P8514 NO4792 2012 DYNAP \$1,353.52 \$0.00 \$0.00 \$5,100.06 \$3,775.03 \$3,995.92 \$10,905.93 233 P8514 NO4792 2012 DYNAP \$1,353.52 \$0.00 \$0.00 \$471.76 \$0.00 \$0.00 \$471.76 \$0.00 \$0.00 \$471.76 \$0.00 \$0.00 \$471.76 \$0.00 \$0.00 \$471.76 \$0.00 \$0.00 \$471.76 \$0.00 \$471.76 \$0.00 \$0.00 \$41.76 \$0.00 \$0.00 \$13.88 \$10.00			PLANT	TYRFS &	PARTS &	INSURANCE		DEPRECIATION		Plant
P833 2019 JCB SCX BACK \$4,210.05 \$0.00 \$1,642.57 \$494.22 \$5,015.57 \$19,439.90 \$30,802.31 699.1834 NO1225 KOMATSU FG \$57.23 \$0.00 \$24.34 \$155.23 \$366.58 \$374.92 \$978.30 (98835 NO1839) \$1,656.89 (0983) \$1,656.89 (1983) \$1,000 \$1,000 \$471.76 (1983) \$1,000 \$0.00 \$60.00 \$0.00 \$471.76 (1983) \$1,000 \$1,128.76 \$1,000 \$1,0	Key	Plant Description	REPAIR		DEDAIRS		FUEL & OIL		TOTAL	Hours
P834 N01225 KOMATSU FG	P8312	NO2768 2013 SEWEL	\$2,117.45	\$0.00	\$2,227.21	\$153.59	\$215.55	\$2,874.93	\$7,588.73	102.3
PR855 NGN339 TCM FRONT	P833	2019 JCB 5CX BACK	\$4,210.05	\$0.00	\$1,642.57	\$494.22	\$5,015.57	\$19,439.90	\$30,802.31	699.5
PR514 NO4792 2012 DYNAP \$1,353.52 \$0.00 \$621.40 \$1,160.06 \$3,775.03 \$3,995.92 \$10,905.93 23 PR515 NO2776 2013 ECOMB \$0.00 \$0.00 \$0.00 \$0.00 \$0.00 \$0.00 \$0.00 \$11,885.76 \$15. PR516 NO2372 2020 CATERP \$2,546.88 \$53.59 \$1,242.88 \$1,399.34 \$6,103.07 \$0.00 \$11,885.76 \$15. PR517 NO4516 2013 CATER \$4,811.20 \$2,030.00 \$3,296.75 \$1,696.53 \$4,631.61 \$3,662.93 \$20,129.02 \$487. PR518 NO4929 2015 HAMM \$1,800.40 \$0.00 \$26,820.16 \$1,201.33 \$6,139.96 \$3,329.95 \$39,291.80 \$293. PR515 DYNAPAC LK-71 PED \$0.00 \$0.00 \$0.00 \$45.16 \$0.00 \$0.00 \$45.16 \$0.00 \$44.19 \$9.96 \$7,143.46 \$128. PR813 1745567 LOADSTAR \$0.00 \$0.00 \$50.00 \$53.22 \$0.00 \$0.00 \$0.	P834	NO1225 KOMATSU FG	\$57.23	\$0.00	\$24.34	\$155.23	\$366.58	\$374.92	\$978.30	0
P8515 NO2776 2013 ECOMB	P835	NGN339 TCM FRONT	\$648.95	\$0.00	\$12.85	\$208.08	\$387.06	\$399.95	\$1,656.89	0
P8516 NO237 2020 CATERP \$2,546.88 \$53.59 \$1,242.88 \$1,939.34 \$6,103.07 \$0.00 \$11,885.76 \$15.58515 NO4516 2013 CATER \$4,811.20 \$2,030.00 \$32,967.5 \$1,696.53 \$4,631.61 \$3,662.93 \$20,129.02 \$487.7 \$1,985.18 NO4929 2015 HAMM \$1,800.40 \$0.00 \$26,820.16 \$1,201.33 \$6,139.96 \$33,329.95 \$39,291.80 293.8 \$1855 DYNAPAC LK-71 PED \$0.00 \$0.00 \$0.00 \$45.16 \$0.00 \$0.0	P8514	NO4792 2012 DYNAP	\$1,353.52	\$0.00	\$621.40	\$1,160.06	\$3,775.03	\$3,995.92	\$10,905.93	233
P8517 NO4516 2013 CATER \$4,811.20 \$2,030.00 \$3,296.75 \$1,696.53 \$4,631.61 \$3,662.93 \$20,129.02 487. P8518 NO4929 2015 HAMM \$1,800.40 \$0.00 \$26,820.16 \$1,201.33 \$6,139.96 \$3,329.95 \$39,291.80 293. P8515 DYNAPAC LK-71 PED \$0.00 \$0.00 \$0.00 \$45.16 \$0.00 \$40.00 \$45.16 \$0.00 \$45.10 \$0.00 \$45.1	P8515	NO2776 2013 ECOMB	\$0.00	\$0.00	\$0.00	\$471.76	\$0.00	\$0.00	\$471.76	0
P8518 NO4929 2015 HAMM \$1,800.40 \$0.00 \$26,820.16 \$1,201.33 \$6,139.96 \$3,329.95 \$39,291.80 293.8855 DYNAPAC LK-71 PED \$0.00 \$0.00 \$0.00 \$45.16 \$0.00 \$0.00 \$45.16 \$0.00 \$0.00 \$45.16 \$0.00 \$0.00 \$45.16 \$0.00 \$45.10 \$0.10 \$0.00 \$45.10 \$0.10 \$0.10 \$0.10 \$0.10 \$0.10 \$0.10 \$0.10 \$0.10 \$0.10 \$0.10	P8516	NO237 2020 CATERP	\$2,546.88	\$53.59	\$1,242.88	\$1,939.34	\$6,103.07	\$0.00	\$11,885.76	515.2
P855 DYNAPAC LK-71 PED	P8517	NO4516 2013 CATER	\$4,811.20	\$2,030.00	\$3,296.75	\$1,696.53	\$4,631.61	\$3,662.93	\$20,129.02	487.7
P867 NO4883 NEW HOLLAN \$1,347.61 \$0.00 \$111.60 \$770.09 \$714.20 \$4,199.96 \$7,143.46 128.18813 17A5567 LOADSTAR \$0.00 \$0.00 \$0.00 \$53.22 \$0.00 \$0.00 \$53.22 \$0.00 \$0.00 \$53.22 \$0.00 \$0.00 \$53.22 \$0.00 \$0.00 \$53.22 \$0.00 \$0.00 \$53.22 \$0.00 \$0.00 \$53.22 \$0.00 \$0.00 \$53.22 \$0.00 \$0.00 \$53.22 \$0.00 \$0.00 \$53.22 \$0.00 \$0.00 \$53.22 \$0.00 \$0.00 \$53.22 \$0.00 \$0.00 \$53.33.44 \$0.00 \$0.00 \$0.00 \$0.00 \$0.00 \$0.00 \$0.00 \$0.00 \$0.00 \$0.00 \$58.38 \$0.00	P8518	NO4929 2015 HAMM	\$1,800.40	\$0.00	\$26,820.16	\$1,201.33	\$6,139.96	\$3,329.95	\$39,291.80	293.5
P8813 17AS567 LOADSTAR \$0.00 \$0.00 \$0.00 \$53.22 \$0.00 \$0.00 \$53.22 \$0.00 \$0.00 \$53.22 \$0.00 \$0.00 \$53.22 \$0.00 \$0.00 \$53.22 \$0.00 \$0.00 \$53.22 \$0.00 \$0.00 \$53.22 \$0.00 \$0.00 \$53.24 \$0.00 \$0.00 \$53.24 \$0.00 \$0.0	P855	DYNAPAC LK-71 PED	\$0.00	\$0.00	\$0.00	\$45.16	\$0.00	\$0.00	\$45.16	0
P8814 NO2318 FUEL TRAIL \$148.08 \$0.00 \$12.85 \$110.10 \$0.00 \$62.41 \$333.44 (0 P8816 17BG649 1999 TRAI \$185.10 \$0.00 \$359.09 \$43.19 \$0.00 \$0.00 \$587.38 (0 P8817 17G0032 2006 TRAI \$0.00 \$0.00 \$0.00 \$43.19 \$0.00 \$1,599.96 \$1,643.15 (0 P8818 17JN888 TRAILER M \$367.55 \$0.00 \$0.00 \$43.19 \$0.00 \$0.00 \$410.74 (0 P8819 17JR88 TRAILER M \$0.00 \$0.00 \$0.00 \$43.19 \$0.00 \$0.00 \$43.19 \$0.00 \$0.00 \$43.19 \$0.00 \$0.00 \$43.19 \$0.00 \$0.00 \$43.19 \$0.00 \$0.00 \$43.19 \$0.00 \$0.00 \$43.19 \$0.00 \$0.00 \$43.19 \$0.00 \$0.00 \$23.12 \$0.00 \$0.00 \$23.12 \$0.00 \$0.00 \$23.12 \$0.00 \$0.00 \$0.00 \$0.00 \$0.00 <	P867	NO4883 NEW HOLLAN	\$1,347.61	\$0.00	\$111.60	\$770.09	\$714.20	\$4,199.96	\$7,143.46	128.1
P8816 TBG649 1999 TRAI \$185.10 \$0.00 \$359.09 \$43.19 \$0.00 \$0.00 \$587.38 \$0.00 \$1599.96 \$1,643.15 \$0.00 \$0.00 \$0.00 \$0.00 \$43.19 \$0.00 \$1,599.96 \$1,643.15 \$0.00 \$1,599.96 \$1,643.15 \$0.00 \$1,599.96 \$1,643.15 \$0.00 \$1,599.96 \$1,643.15 \$0.00 \$0.00 \$1,599.96 \$1,643.15 \$0.00 \$0.00 \$1,000	P8813	1TAS567 LOADSTAR	\$0.00	\$0.00	\$0.00	\$53.22	\$0.00	\$0.00	\$53.22	0
P8817 1TGO032 2006 TRAI \$0.00 \$0.00 \$0.00 \$43.19 \$0.00 \$1,599.96 \$1,643.15 \$0.00 \$1,1599.96 \$1,643.15 \$0.00 \$1,1599.96 \$1,643.15 \$0.00 \$1,1588 TRAILER M \$367.55 \$0.00 \$0.00 \$0.00 \$43.19 \$0.00 \$0.00 \$43.19 \$0.00 \$0.00 \$43.19 \$0.00 \$0.00 \$43.19 \$0.00 \$0.00 \$43.19 \$0.00 \$43.19 \$0.00 \$0.00 \$43.19 \$0.00 \$44.21 \$0.00 \$0.00 \$44.21 \$0.00 \$0.00 \$44.21 \$0.00 \$0.00 \$44.21 \$0.00 \$0.00 \$44.21 \$0.00 \$0.00 \$44.21 \$0.00 \$0.00 \$44.21 \$0.00 \$0.00 \$44.21 \$0.00 \$0.00 \$44.21 \$0.00 \$0.00 \$44.21 \$0.00 \$0.00 \$44.21 \$0.00 \$0.00 \$44.21 \$0.00 \$0.00 \$44.21 \$0.00 \$0.00 \$44.21 \$0.00 \$0.00 \$44.21 \$0.00 \$0.00 \$44.21 \$0.00 \$0.00 \$44.21 \$0.00 \$0.00 \$44.21 \$0.00 \$0.00 \$44.21	P8814	NO2318 FUEL TRAIL	\$148.08	\$0.00	\$12.85	\$110.10	\$0.00	\$62.41	\$333.44	0
P8818 1TJN888 TRAILER M \$367.55 \$0.00 \$0.00 \$43.19 \$0.00 \$0.00 \$410.74 (0.00 \$	P8816	1TBG649 1999 TRAI	\$185.10	\$0.00	\$359.09	\$43.19	\$0.00	\$0.00	\$587.38	0
P8819	P8817	1TGO032 2006 TRAI	\$0.00	\$0.00	\$0.00	\$43.19	\$0.00	\$1,599.96	\$1,643.15	0
P8820 NO2785 UTILITY BO	P8818	1TJN888 TRAILER M	\$367.55	\$0.00	\$0.00	\$43.19	\$0.00	\$0.00	\$410.74	0
P8821 NO2737 1998 FIRE \$0.00 \$0.00 \$0.00 \$48.21 \$0.00 \$0.00 \$48.21 \$0.00 \$0.00 \$48.21 \$0.00 \$0.00 \$48.21 \$0.00 \$0.00 \$48.21 \$0.00 \$0.00 \$48.21 \$0.00 \$0.00 \$48.21 \$0.00 \$0.00 \$48.21 \$0.00 \$0.00 \$48.21 \$0.00 \$0.00 \$48.21 \$0.00 \$0.00 \$48.21 \$0.00 \$48.21 \$0.00 \$48.21 \$0.00 \$48.21 \$0.00 \$48.21 \$0.00 \$48.21 \$0.00 \$0.00 \$48.21 \$0.00 \$0.00 \$48.21 \$0.00 \$40.00	P8819	1TLI873 2010 TRAI	\$0.00	\$0.00	\$0.00	\$43.19	\$0.00	\$0.00	\$43.19	0
P8822 NO2749 UTILITY TR \$0.00 \$0.00 \$48.21 \$0.00 \$48.21 \$0.00 \$48.21 \$0.00 \$48.21 \$0.00 \$48.21 \$0.00 \$48.21 \$0.00 \$48.21 \$0.00 \$0.00 \$0.00 \$91.03 \$0.00 \$669.93 \$760.96 \$0.00 \$823A NO2831 BARTCO TR \$0.00 \$0.00 \$91.03 \$0.00 \$669.93 \$760.96 \$0.00 \$91.03 \$0.00 \$669.93 \$760.96 \$0.00 \$91.03 \$0.00 \$669.93 \$760.96 \$0.00 \$91.03 \$0.00 \$669.93 \$760.96 \$0.00 \$91.03 \$0.00 \$669.93 \$760.96 \$0.00 \$91.03 \$0.00 \$669.93 \$760.96 \$0.00 \$91.03 \$0.00 \$669.93 \$760.96 \$0.00 \$91.03 \$0.00 \$669.93 \$760.96 \$0.00 \$91.03 \$0.00 \$669.93 \$760.96 \$0.00 \$1.446.57 \$837.68 \$5,167.52 \$6,499.94 \$20,266.20 414.3 \$90.00 \$0.00 \$0.00 \$0.00	P8820	NO2785 UTILITY BO	\$0.00	\$0.00	\$0.00	\$23.12	\$0.00	\$0.00	\$23.12	0
P8823 NO2830 BARTCO TRA \$0.00 \$0.00 \$0.00 \$91.03 \$0.00 \$669.93 \$760.96 (P8823A NO2831 BARTCO TR \$0.00 \$0.00 \$0.00 \$91.03 \$0.00 \$669.93 \$760.96 (P954 NO686 1991 CATERP \$6,314.49 \$0.00 \$1,446.57 \$837.68 \$5,167.52 \$6,499.94 \$20,266.20 \$414.80 \$1,446.57 \$1,446	P8821	NO2737 1998 FIRE	\$0.00	\$0.00	\$0.00	\$48.21	\$0.00	\$0.00	\$48.21	0
P8823A NO2831 BARTCO TR \$0.00 \$0.00 \$0.00 \$91.03 \$0.00 \$669.93 \$760.96 0 P954 NO686 1991 CATERP \$6,314.49 \$0.00 \$1,446.57 \$837.68 \$5,167.52 \$6,499.94 \$20,266.20 414.8 P958 NO209 ISUZU FTS13 \$0.00 \$0.00 \$3,593.99 \$238.32 \$33,499.94 \$37,332.25 0 P959 NO5020 ISUZU FTS8 \$0.00 \$0.00 \$0.00 \$3,550.59 \$166.98 \$0.00 \$3,517.57 0 P960 1GDT882 ISUZU NPS \$0.00 \$0.00 \$0.00 \$1,686.79 \$0.00 \$0.00 \$1,686.79 \$0.00 \$1,686.79 \$0.00 \$1,686.79 \$0.00 \$1,686.79 \$0.00 \$1,686.79 \$0.00 \$1,686.79 \$0.00 \$1,686.79 \$0.00 \$1,686.79 \$0.00 \$1,686.79 \$0.00 \$1,686.79 \$0.00 \$1,686.79 \$0.00 \$1,686.79 \$0.00 \$1,686.79 \$0.00 \$1,686.79 \$0.00 \$1,686.79 \$0.00 \$1,686.79	P8822	NO2749 UTILITY TR	\$0.00	\$0.00	\$0.00	\$48.21	\$0.00	\$0.00	\$48.21	0
P954 NO686 1991 CATERP \$6,314.49 \$0.00 \$1,446.57 \$837.68 \$5,167.52 \$6,499.94 \$20,266.20 414.8 P958 NO209 ISUZU FTS13 \$0.00 \$0.00 \$3,593.99 \$238.32 \$33,499.94 \$37,332.25 6 P959 NO5020 ISUZU FTS8 \$0.00 \$0.00 \$3,350.59 \$166.98 \$0.00 \$3,517.57 6 P960 1GDT882 ISUZU NPS \$0.00 \$0.00 \$1,686.79 \$0.00 \$0.00 \$1,686.79 \$0.00 \$0.00 <td< td=""><td>P8823</td><td>NO2830 BARTCO TRA</td><td>\$0.00</td><td>\$0.00</td><td>\$0.00</td><td>\$91.03</td><td>\$0.00</td><td>\$669.93</td><td>\$760.96</td><td>0</td></td<>	P8823	NO2830 BARTCO TRA	\$0.00	\$0.00	\$0.00	\$91.03	\$0.00	\$669.93	\$760.96	0
P958 NO209 ISUZU FTS13 \$0.00 \$0.00 \$0.00 \$3,593.99 \$238.32 \$33,499.94 \$37,332.25 (0) P959 NO5020 ISUZU FTS8 \$0.00 \$0.00 \$0.00 \$3,550.59 \$166.98 \$0.00 \$3,517.57 (0) P960 1GDT882 ISUZU NPS \$0.00 \$0.00 \$0.00 \$1,686.79 \$0.00 \$0.00 \$1,686.79 \$0.00	P8823A	NO2831 BARTCO TR	\$0.00	\$0.00	\$0.00	\$91.03	\$0.00	\$669.93	\$760.96	0
P959 NO5020 ISUZU FTS8 \$0.00 \$0.00 \$0.00 \$3,350.59 \$166.98 \$0.00 \$3,517.57 (0 P960 1GDT882 ISUZU NPS \$0.00 \$0.00 \$0.00 \$1,686.79 \$0.	P954	NO686 1991 CATERP	\$6,314.49	\$0.00	\$1,446.57	\$837.68	\$5,167.52	\$6,499.94	\$20,266.20	414.8
P960 1GDT882 ISUZU NPS \$0.00 \$0.00 \$0.00 \$1,686.79 \$0.00 \$0.00 \$1,686.79 \$0.00 \$2,499.90 \$19,857.72 \$19.89 \$1,686.79 \$0.00 \$2,499.90 \$12,350.27 \$11.89 \$1,2350.27 \$11.4 \$1,2350.27 \$11.4 \$1,2474.67 \$0.00 \$2,499.90 <td>P958</td> <td>NO209 ISUZU FTS13</td> <td>\$0.00</td> <td>\$0.00</td> <td>\$0.00</td> <td>\$3,593.99</td> <td>\$238.32</td> <td>\$33,499.94</td> <td>\$37,332.25</td> <td>0</td>	P958	NO209 ISUZU FTS13	\$0.00	\$0.00	\$0.00	\$3,593.99	\$238.32	\$33,499.94	\$37,332.25	0
P967 NO01 2019 HOLDEN \$0.00 \$1,012.37 \$840.73 \$725.90 \$3,548.60 \$3,672.13 \$9,799.73 (0) P968 NO2731 FOUR AXLE \$2,812.20 \$6,926.90 \$7,110.52 \$508.20 \$0.00 \$2,499.90 \$19,857.72 819.8 P969 NO2706 FOUR AXLE \$4,858.89 \$0.00 \$4,516.81 \$474.67 \$0.00 \$2,499.90 \$12,350.27 931.7 P970 NO2260 1994 THREE \$1,218.94 \$1,347.28 \$85.19 \$140.20 \$0.00 \$374.92 \$3,166.53 114.3 P971 NO2309 FIRE TRAIL \$887.40 \$0.00 \$0.00 \$68.28 \$0.00 \$0.00 \$955.68 0 P977 2017 VOLVO EC220D \$2,631.29 \$0.00 \$2,265.11 \$2,288.15 \$1,713.80 \$8,999.95 \$17,898.30 142.4 P978 1HHI886 2019 JOHN \$6,417.75 \$1,477.27 \$9,700.88 \$1,731.89 \$14,338.16 \$6,999.98 \$40,665.93 912.3 P979 NO4871 2014 JOHN \$7,153.99	P959	NO5020 ISUZU FTS8	\$0.00	\$0.00	\$0.00	\$3,350.59	\$166.98	\$0.00	\$3,517.57	0
P968 NO2731 FOUR AXLE \$2,812.20 \$6,926.90 \$7,110.52 \$508.20 \$0.00 \$2,499.90 \$19,857.72 819.8 P969 NO2706 FOUR AXLE \$4,858.89 \$0.00 \$4,516.81 \$474.67 \$0.00 \$2,499.90 \$12,350.27 931.7 P970 NO2260 1994 THREE \$1,218.94 \$1,347.28 \$85.19 \$140.20 \$0.00 \$374.92 \$3,166.53 114.3 P971 NO2309 FIRE TRAIL \$887.40 \$0.00 \$0.00 \$68.28 \$0.00 \$0.00 \$955.68 0 P977 2017 VOLVO EC220D \$2,631.29 \$0.00 \$2,265.11 \$2,288.15 \$1,713.80 \$8,999.95 \$17,898.30 142.4 P978 1HHI886 2019 JOHN \$6,417.75 \$1,477.27 \$9,700.88 \$1,731.89 \$14,338.16 \$6,999.98 \$40,665.93 912.3 P979 NO4871 2014 JOHN \$7,153.99 \$140.00 \$11,102.23 \$1,974.77 \$14,569.35 \$12,499.94 \$47,440.28 900	P960	1GDT882 ISUZU NPS	\$0.00	\$0.00	\$0.00	\$1,686.79	\$0.00	\$0.00	\$1,686.79	0
P969 NO2706 FOUR AXLE \$4,858.89 \$0.00 \$4,516.81 \$474.67 \$0.00 \$2,499.90 \$12,350.27 931.7 P970 NO2260 1994 THREE \$1,218.94 \$1,347.28 \$85.19 \$140.20 \$0.00 \$374.92 \$3,166.53 114.3 P971 NO2309 FIRE TRAIL \$887.40 \$0.00 \$0.00 \$68.28 \$0.00 \$0.00 \$955.68 0 P977 2017 VOLVO EC220D \$2,631.29 \$0.00 \$2,265.11 \$2,288.15 \$1,713.80 \$8,999.95 \$17,898.30 142.4 P978 1HHI886 2019 JOHN \$6,417.75 \$1,477.27 \$9,700.88 \$1,731.89 \$14,338.16 \$6,999.98 \$40,665.93 912.3 P979 NO4871 2014 JOHN \$7,153.99 \$140.00 \$11,102.23 \$1,974.77 \$14,569.35 \$12,499.94 \$47,440.28 900	P967	NO01 2019 HOLDEN	\$0.00	\$1,012.37	\$840.73	\$725.90	\$3,548.60	\$3,672.13	\$9,799.73	0
P970 NO2260 1994 THREE \$1,218.94 \$1,347.28 \$85.19 \$140.20 \$0.00 \$374.92 \$3,166.53 114.3 P971 NO2309 FIRE TRAIL \$887.40 \$0.00 \$0.00 \$68.28 \$0.00 \$0.00 \$955.68 0 P977 2017 VOLVO EC220D \$2,631.29 \$0.00 \$2,265.11 \$2,288.15 \$1,713.80 \$8,999.95 \$17,898.30 142.4 P978 1HHI886 2019 JOHN \$6,417.75 \$1,477.27 \$9,700.88 \$1,731.89 \$14,338.16 \$6,999.98 \$40,665.93 912.3 P979 NO4871 2014 JOHN \$7,153.99 \$140.00 \$11,102.23 \$1,974.77 \$14,569.35 \$12,499.94 \$47,440.28 900	P968	NO2731 FOUR AXLE	\$2,812.20	\$6,926.90	\$7,110.52	\$508.20	\$0.00	\$2,499.90	\$19,857.72	819.8
P971 NO2309 FIRE TRAIL \$887.40 \$0.00 \$0.00 \$68.28 \$0.00 \$0.00 \$955.68 (0 P977 2017 VOLVO EC220D \$2,631.29 \$0.00 \$2,265.11 \$2,288.15 \$1,713.80 \$8,999.95 \$17,898.30 142.4 P978 1HHI886 2019 JOHN \$6,417.75 \$1,477.27 \$9,700.88 \$1,731.89 \$14,338.16 \$6,999.98 \$40,665.93 912.3 P979 NO4871 2014 JOHN \$7,153.99 \$140.00 \$11,102.23 \$1,974.77 \$14,569.35 \$12,499.94 \$47,440.28 900	P969	NO2706 FOUR AXLE	\$4,858.89	\$0.00	\$4,516.81	\$474.67	\$0.00	\$2,499.90	\$12,350.27	931.7
P977 2017 VOLVO EC220D \$2,631.29 \$0.00 \$2,265.11 \$2,288.15 \$1,713.80 \$8,999.95 \$17,898.30 142.4 P978 1HHI886 2019 JOHN \$6,417.75 \$1,477.27 \$9,700.88 \$1,731.89 \$14,338.16 \$6,999.98 \$40,665.93 912.3 P979 NO4871 2014 JOHN \$7,153.99 \$140.00 \$11,102.23 \$1,974.77 \$14,569.35 \$12,499.94 \$47,440.28 900	P970	NO2260 1994 THREE	\$1,218.94	\$1,347.28	\$85.19	\$140.20	\$0.00	\$374.92	\$3,166.53	114.3
P978 1HHI886 2019 JOHN \$6,417.75 \$1,477.27 \$9,700.88 \$1,731.89 \$14,338.16 \$6,999.98 \$40,665.93 912.3 P979 NO4871 2014 JOHN \$7,153.99 \$140.00 \$11,102.23 \$1,974.77 \$14,569.35 \$12,499.94 \$47,440.28 900	P971	NO2309 FIRE TRAIL	\$887.40	\$0.00	\$0.00	\$68.28	\$0.00	\$0.00	\$955.68	0
P979 NO4871 2014 JOHN \$7,153.99 \$140.00 \$11,102.23 \$1,974.77 \$14,569.35 \$12,499.94 \$47,440.28 900	P977	2017 VOLVO EC220D	\$2,631.29	\$0.00	\$2,265.11	\$2,288.15	\$1,713.80	\$8,999.95	\$17,898.30	142.4
	P978	1HHI886 2019 JOHN	\$6,417.75	\$1,477.27	\$9,700.88	\$1,731.89	\$14,338.16	\$6,999.98	\$40,665.93	912.3
DOOD 15VNC10 VOMATCH W	P979	NO4871 2014 JOHN	\$7,153.99	\$140.00	\$11,102.23	\$1,974.77	\$14,569.35	\$12,499.94	\$47,440.28	900
231,535.71 852.4 1ETHAIDU WOUNISTOW \$4,424.01 \$0.00 \$4,928.80 \$2,510.00 \$11,922.93 \$7,749.91	P980	1EYN610 KOMATSU W	\$4,424.01	\$0.00	\$4,928.80	\$2,510.06	\$11,922.93	\$7,749.91	\$31,535.71	852.4

TOTAL \$152,979.01 \$33,699.33 \$200,742.00 \$64,629.01 \$231,733.88 \$318,181.08 \$1,001,964.31

APPENDIX 3

Financial Graphs





Shire of Narrogin Council Policy 12.10 Plant, Equipment and Vehicle Replacement

12.10 Plant, Equipment and Vehicle Replacement

Statutory context Local Government Act 1995

Corporate context None

History Adopted 26 April 2017

Amended 27 September 2017

Formerly Policy 14.2 Last reviewed 24 July 2019 Last reviewed 7 June 2021

Policy Statement

The purpose of the replacement policy is to ensure that the plant and vehicles –

- a) meet safe operational needs;
- b) minimise the cost of maintenance and repairs and
- c) are replaced at appropriate intervals so as to minimise cost to the Shire.

Category	Description	Preferred replacement period		
Light Vehicles – Admin	Utilities, cars and 4x4	60,000-80,000 or 2 years (unless more cost-effective arrangements for more regular changeovers being at a minimum of every 15,000 kms can be obtained)		
Light vehicles – Depot	Utilities, cars and 4x4	120,000 km or 3 years (unless more cost-effective arrangements for more regular changeovers being at a minimum of every 15,000 kms can be obtained)		
Buses	Buses	200,000 km or 7 years (subject to any grant conditions or usage)		
Trucks – light	2.5 up to 8 tonnes	150,000 km 7 years		
Trucks – medium, heavy	Over 8 tonnes	300,000 or 7 years		
Road sweepers	Self propelled	As required		
Ride on mowers	All sizes	4 years		
Light plant	Tractors up to 60 kW, skid steer loaders and similar	5 years		
Medium plant	Backhoes	7 years		
Heavy plant	Graders, bulldozers, excavators and similar Front end loaders, tractors (over 60 kW) and similar Forklifts	10 years		
Trailers	Less than 6 tonne capacity More than 6 tonne capacity	As required		
Miscellaneous equipment A	Chain saws & whipper snippers Walk behind mowers Cement mixers Plate compactors & tampers Portable fire pumps and similar	As required		
Miscellaneous equipment B	Welders, air compressors	As required		

Category	Description	Preferred replacement period	
Trailer mounted generators	5 years		
Tractor and skid steer loader attachments	Slashers, turf mower and similar	As required	

[–] End of Policy

10.2.2 NARROGIN CEMETERY – FEES & CHARGES

File Reference	5.4.12
Disclosure of Interest	Neither the Author nor Authorising Officer have any Impartiality, Financial or Proximity Interests that requires disclosure.
Applicant	Nil
Previous Item Numbers	Nil
Date	29 October 2021
Author	Torre Evans – Executive Manager Technical & Rural Services
Authorising Officer	Dale Stewart – Chief Executive Officer

Attachments

- 1. Design and Specifications of the New Sections of the Narrogin Cemetery
- 2. Proposed Cemetery Fees and charges

Summary

Council is requested to consider applying the following fees and charges at the Narrogin Cemetery:

Internment in a Grave 2.1m deep \$1,000 inc GST (reduce from \$1,500);
 Grant of Right of Burial \$750 (GST exempt) (increased from \$250);

Grant of Right of Burial (Lawn Grave) (New Fee) \$1,250 (GST exempt);

• Funeral Director's Licence Fee – Annual \$100 (GST exempt); and

Single Funeral Permit (Funeral Director's only) \$50 (GST exempt).

Background

The concept of a Lawn Grave Area for the Narrogin Cemetery was initiated by the Chief Executive Officer and discussed with the Executive Manager Technical & Rural Services to create a concept plan and costings for presentation to Elected Members to gauge support.

At the Monthly Briefing Session held on 9 June 2021, the concept of a Lawn Grave Area at the Narrogin Cemetery was discussed with Elected Members and received positive support from those present.

The project was included in the 2021–2022 Draft Budget for consideration and was adopted within the Budget. The project is funded through the Federal Government's Local Road Community Infrastructure Fund 2, being the second round of funding the Shire received from the Federal Government, for the purpose of community stimulus, due to the COVID 19 pandemic. No municipal funding toward the project is required. The project is currently underway and should be completed prior to the end of December 2021.

Consultation

Consultation, in regard to the amended Cemetery fees and charges, was entered into with:

- Chief Executive Officer;
- Executive Support Officer / Board Member of the Cemeteries and Crematorium Association of Western Australia; and
- Manager Operations.

Statutory Environment

Should Council adopt these fees and charges for the Narrogin Cemetery, then they would need to be advertised in the Government Gazette, pursuant to the Cemeteries Act 1986 Part VII, section 53. The fees do not become effective until at least 14 days after that publication.

The Shire of Narrogin Cemetery Local Laws 2016 relate.

Policy Implications

No current policies pertaining to the Narrogin Cemetery relate.

Financial Implications

The fees and charges as contained in the officer's recommendation, will create revenue to cover Cemetery costs and allow the Shire to be compliant with the Cemeteries Act 1986.

Strategic Implications

Shire of Narrogi	n Strateg	ic Community Plan 2017-2027
Objective:	3.	Environment Objective (Conserve, protect and enhance our natural and built environment)
Outcome:	3.4	A well maintained built environment
Strategy:	3.4.1	Improve and maintain built environment
Objective:	4.	Civic Leadership Objective (Continually enhance the Shire's organisational capacity to service the needs of a growing community)
Outcome:	4.1	An efficient and effective organisation
Strategy:	4.1.1	Continually improve operational efficiencies and provide effective services

Comment/Conclusion

When the development of the Lawn Grave Area at the Cemetery is complete late in December 2021, the service will then be advertised to the local and wider community for use, so it is prudent to have any associated fees and charges for the Lawn Grave Area adopted by Council to allow Administration to facilitate the fees and charges to be Gazetted.

Currently the Narrogin Cemetery has General, Natural Burial and Muslim sections as well as Niche Walls. The fees for these services are within the current adopted fees and charges. The new Lawn Grave Area will require additional Shire labour, materials and small plant to maintain, creating an additional cost for the Shire. It is proposed that this be recouped by adopting a "user pays" model, and that the Grant of Right Burial (Lawn Grave) be sufficient to cover the costs towards maintenance for the 25 year duration of the grant (lease).

The cost to maintain lawn (turf) in the horticultural industry is recognised as one of the most expensive horticultural assets to maintain when consideration is given to:

- Mowing, edging, whipper snipping of lawn, approximately 26 visits per annum;
- Fertilising of turf, four times per annum;
- Control of turf weeds and pests two separate applications per annum; and
- Maintenance of irrigation system i.e. sprinklers and solenoid valves, once per fortnight through summer months.

When considering a fee for lawn graves, the author looked at the current fees and charges and found that some amendments were necessary. The current fee for Internment in a grave 2.1m deep is \$1,500. The author is recommending that this fee be reduced to \$1,000 inc GST as this provides a closer representation of the average cost to intern a body.

The Grant of Right Burial – immediate use only, currently has a fee of \$250 (GST exempt). It is proposed by the author to increase this fee to \$750. This fee allows, in simplistic terms, the applicant a 25 year lease on the grave and contributes financially toward the maintenance of the grave surrounds and other areas within the Cemetery.

Grant of Right Burial (Lawn Cemetery) - (New Fee) \$1,250 ex GST. This new fee, consists of the Grant of Right of Burial, proposed \$750, plus an additional \$500 to cover costs for the maintenance of that lawn grave and surrounds.

Under Pre – need services (Reservations), within the Cemetery Fees and Charges - Other, there are currently two fees listed as follows:

- Pre-need purchase of certificate for burial 25 years \$300; and
- Pre-need Grant of Right of Burial interment of ashes in Niche Wall \$300.

A reservation is in effect the purchase of a Grant of Right of Burial, today, for use at a later date, the 25 year tenure on the grant is effective from the date the reservation is paid for, not the date it is used.

It is therefore recommended that the fees for Pre-need services (reservations) be the same as the proposed Grant of Right Burial as follows:

- Reservation (Grant of Right of Burial Lawn) new fee \$1,250;
- Reservation (Grant of Right of Burial other than Lawn) increased from \$300 to \$750; and
- Reservation (Grant of Right of Burial Niche Wall) reduce from \$300 to \$250.

In accordance with Cemeteries Act 1986 Part IV, S14 it is a requirement that all funeral directors who wish to conduct a funeral are the holders of a current funeral director's licence, for that cemetery, issued by the board (Shire). At present, the Shire does not apply these fees so it is therefore recommended by the author, that the following new fees be adopted, so the Shire is compliant with the Act:

- Funeral Director's Licence Fee Annual (GST exempt) \$100; and
- Single Funeral Permit (Funeral Director's only) (GST exempt) \$ 50.

In summary, the cost of burial at the Narrogin Cemetery will remain at \$1,800, for a single burial in the General sections as well as the Natural and Muslim sections. There is a new higher fee of \$2,300, all up, for a burial in the Lawn Grave Area.

Please see the below table that compares 15 other rural Shire's fees to Narrogin's fees:

	Inte	nternment Grant of Right of Burial								
	Ge	eneral	eral Lawn Grave Niche (single) Niche (doubl				e (double)			
Narrogin (Proposed)	\$	1,000	1,000 \$ 1,250			750	\$	250	\$	250

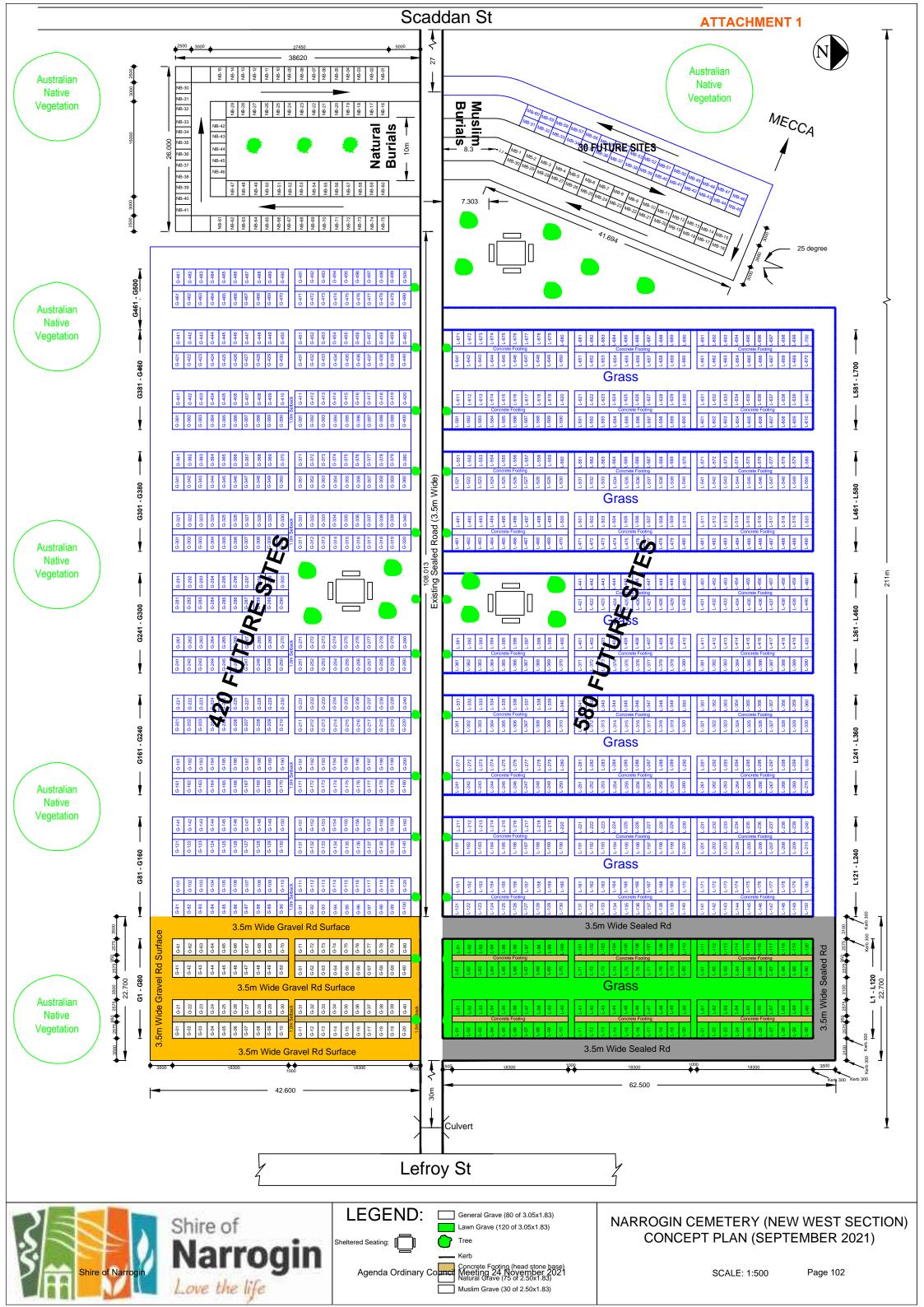
	Interr	men	t	Grant of Right of Burial					
Denmark	\$ 1,000			\$	600	\$	325	\$	540
Katanning	\$ 1,162			\$	310	\$	192	\$	192
Northam	\$ 1,250	\$	1,545	\$	155	\$	96	\$	96
Harvey	\$ 1,125			\$	990	\$	90	\$	90
Busselton	\$ 1,230			\$	2,110	\$	260	\$	260
Pinjarra	\$ 1,285			\$	1,900	\$	550	\$	770
Plantagenet	\$ 1,415	\$	1,600	\$	1,080	\$	305	\$	305
York	\$ 1,439			\$	255	\$	337	\$	337
Esperance	\$ 1,680			\$	1,480	\$	500	\$	500
Augusta/ Margaret River	\$ 1,815			\$	1,500	\$	380	\$	720
Chittering	\$ 2,000			\$	263	\$	263	\$	263
Wagin	\$ 950			\$	190	\$	155	\$	155
Williams	\$ 657			\$	94	\$	57	\$	92
Wickepin	\$ 530			\$	60	\$	60	\$	60
Wandering	\$ 1,250		·	\$	120	\$	130	\$	175
Average	\$ 1,253	\$	1,573	\$	740	\$	247	\$	304

Voting Requirements

Simple Majority

OFFICERS' RECOMMENDATION

That with respect to the fees and charges at the Narrogin Cemetery, Council adopt the fees and charges as presented at Attachment 2 and request the Chief Executive Officer to publish them in in accordance with section 53 of the Cemeteries Act 1986 in the Government Gazette, before they take effect, 14 days after publication.





Schedule of Fees and Charges 2021/22

DESCRIPTION	GST Y/N	Current	Proposed
Cemetery			
Single Burial Permits::			
Application	Υ	\$50.00	\$50.00
Grant of Right of Burial (Lawn)	<u>N</u>		\$1,250.00
Grant of Right of Burial (Other than Lawn)-immediate use only	N	\$250.00	\$750.00
Interment in a grave 2.1 metres deep	Υ	\$1,500.00	\$1,000.00
Re-opening of an ordinary grave for 2nd or 3rd burial	Υ	\$1,500.00	\$1,000.00
Reinstatement, if required	Υ	\$500.00	\$500.00
After hours interment			
Weekdays (additional)	Υ	\$250.00	\$250.00
Weekend/public holidays (additional)	Υ	\$500.00	\$500.00
Exhumation:			
Exhumation	Υ	\$2,400.00	\$2,400.00
Exhumation reinstatement in existing grave, if required	Υ	\$500.00	\$500.00
Interment in a new grave after exhumation	Υ	\$1,500.00	\$1,000.00
Ashes:		. ,	. ,
Single interment permit:			
Application (single funeral permit & permission to place a plaque)	Υ	\$50.00	\$50.00
Grant of Right of Burial — interment of ashes in Niche Wall (Perpetual)	N	\$250.00	\$250.00
Interment - Niche Wall (temporary blank cover)	Y	\$200.00	\$200.00
Interment - garden	Y	\$200.00	\$200.00
Interment - grave	Y	\$300.00	\$300.00
After hours interment	•	φοσοίσο	Ψοσο.σο
Weekdays (additional)	Υ	\$100.00	\$100.00
Weekend/public holidays (additional)	Υ	\$200.00	\$200.00
Pre-need services (Reservation) – 25 Years:	•	Ψ200.00	Ψ200.00
Reservation (Grant of Right of Burial - Lawn)	N		\$1,250.00
Pre-need purchase of certificate for burial - 25 years Reservation	<u>N</u> N	\$300.00	\$750.00
(Grant of Right of Burial – Other than Lawn)			
Pre-need Grant of Right of Burial - interment of ashes in Niche Wall Reservation (Grant of Right of Burial - Niche Wall)	N	\$300.00	\$250.00
Other:			
Permission to erect Memorial - grave, garden	Υ	\$80.00	\$80.00
Transfer of Right of Burial/ Pre-Need Purchase of Certificate Reservation	N	\$50.00	\$50.00
Issue of a copy of Grant Right of Burial /Pre-Need Purchase of Certificate / Reservation	N	\$50.00	\$50.00
Renewal of Grant Right of Burial/Reservation – Lawn (further 25 years)	<u>N</u>		\$1,250.00
Renewal of Grant Right of Burial/Reservation – Other than Lawn (further 25 years)	N	\$250.00	\$750.00
Renewal of Reservation - Niche wall (further 25 years-)	<u>N</u>	\$250.00	\$250.00
Annual Funeral Director's Licence	<u>N</u>		\$100.00
Single Funeral Permit (Funeral Director's only)	<u>N</u>		\$50.00

10.3 CORPORATE AND COMMUNITY SERVICES

10.3.1 SCHEDULE OF ACCOUNTS PAID - OCTOBER 2021

File Reference	12.1.1
Disclosure of Interest	Neither the Author nor Authorising Officer have any Impartiality, Financial or Proximity Interest that requires disclosure.
Applicant	Nil
Previous Item Numbers	Nil
Date	9 November 2021
Author	Breanna Dorrington – Trainee Finance Officer
Authorising Officer	Alex Mulenga– Acting Executive Manager Corporate & Community Services
Attachments	
1 Schodulo of Accounts Dr	aid Octobor 2021

1. Schedule of Accounts Paid – October 2021

Summary

Council is requested to note the payments as presented in the Schedule of Accounts Paid – October 2021.

Background

Pursuant to Local Government Act 1995, Section 6.8 (2)(b), where expenditure has been incurred by a local government, it is to be reported to the next Ordinary Meeting of Council.

Consultation

Consultation has been undertaken with Manager Corporate Services.

Statutory Environment

Local Government Act 1995, Section 6.8 (2)(b).

Policy Implications

Nil

Financial Implications

All expenditure has been approved via adoption of the 2021/2022 Annual Budget or resulting from a Council resolution.

Strategic Implications

Shire of Narrogi	n Strate	egic Community Plan 2017-2027
Objective	4.	Civic Leadership Objective (Continually enhance the Shire's organisational capacity to service the needs of a growing community)
Outcome:	4.1	An efficient and effective organisation

Comment/Conclusion

The Schedule of Accounts Paid – October 2021 is presented to Council for notation. Below is a summary of activity.

October 2021 Payme	ents	-
Payment Type	\$	%
Cheque	686.95	0.12
EFT (incl Payroll)	505,549.85	85.00
Direct Debit	76,782.39	12.91
Credit Card	11,688.35	1.97
Trust		
Total Payments	594,707.54	100.00

Local Spending	\$	%
Local Suppliers	175,978.58	29.59
Payroll	320,101.60	53.83
Total	496,080.18	83.42

Voting Requirements

Simple Majority

OFFICERS' RECOMMENDATION

That, with respect to the Schedule of Accounts Paid for October 2021, Council note the Report as presented.

ATTACHMENT 1 Schedule of Accounts Paid - October 2021

Cheque Payments

	Chq/EFT/DD	Date	Name	Description	Invoice Amount	Payment Total	Type	Funding
1	595	15/10/2021	Shire Of Narrogin - Petty Cash-admin			\$ 151.95		F
2	INV JULY-SEPT-OCT21	14/10/2021	Shire Of Narrogin - Petty Cash-admin	CHSP SOCIAL SUPORT GROUP OTHER EXPENSES - Groceries - Coles & Various Others	\$ 151.95			
3	596	25/10/2021	Shire Of Narrogin - Petty Cash-admin			\$ 135.00		F
4	INV SEPT 2021	21/10/2021	Shire Of Narrogin - Petty Cash-admin	AGEDOTHER CATS DRIVER MEALS - Petty Cash Recoup September 2021	\$ 135.00			
5	597	26/10/2021	Shire Of Narrogin			\$ 400.00		
6	INV 261021	26/10/2021	Shire Of Narrogin	RATES - RATES INCENTIVE SCHEME - REIMBURSEMENT - Chamber of Commerce Vouchers - A256400 (G Smith)	\$ 400.00			
				Chagua Tatal	¢ 606.05			

Cheque Total \$ 686.95

EFT Payments

	Chq/EFT	Date	Name	Description	Invoice Amount	Payment Total	Туре	Funding
7	EFT17243	08/10/2021	Narrogin Packaging			\$ 582.80	L	F
8	INV 00071366	21/09/2021	Narrogin Packaging	CHSP - GENERAL EXPENDITURE - General Cleaning Supplies (Jessie House)	\$ 485.65			
9	INV 00071486	29/09/2021	Narrogin Packaging	CHSP - GENERAL EXPENDITURE - 1000 Teabags & 2KG Sugar x2 (Jessie House)	\$ 65.75			
10	INV 00071490	30/09/2021	Narrogin Packaging	CHSP - GENERAL EXPENDITURE - Mop Head & Aluminium Handle (Jessie House)	\$ 31.40			
11	EFT17244	08/10/2021	Narrogin Electrical Appliance Testing			\$ 539.00	L	F
12	INV 725	28/09/2021	Narrogin Electrical Appliance Testing	CHSP- GENERAL OFFICE EXPENSES - Testing & Tagging Portable Electrical Appliances (Jessie House & Railway Shed)	\$ 539.00			
13	EFT17245	08/10/2021	Department Of Finance Shared Services State Library of WA			\$ 341.00		
14	INV RI029615		Department Of Finance Shared Services State Library of WA	LIB - GENERAL OFFICE EXPENSES - Better Beginnings 2021-22	\$ 341.00			
15	EFT17246		Susan Farrell			\$ 180.00	L	
16	INV 056	16/09/2021	Susan Farrell	MEMBERS - CIVIC FUNCTIONS, REFRESHMENTS & RECEPTIONS - Various Ranges of Laundry	\$ 20.00			
17	INV 055	22/09/2021	Susan Farrell	MEMBERS - CIVIC FUNCTIONS, REFRESHMENTS & RECEPTIONS - Various Ranges of	\$ 50.00			
18	INV 054	23/09/2021	Susan Farrell	Laundry MEMBERS - CIVIC FUNCTIONS, REFRESHMENTS & RECEPTIONS - NAIDOK Week Banners	\$ 110.00			

	Chq/EFT/DD	Date	Name	Description	Invoice Amount	Payment Total	Type	Funding
19	EFT17247	08/10/2021	Westrac Pty Ltd			\$ 433.24		
20	INV PI6242120	28/09/2021	Westrac Pty Ltd	NO4516 2013 CATERPILLAR & NO237 2020 CATERPILLAR CW34NN RUBBER TYRED ROLLER - Service Filters	\$ 433.24			
21	EFT17248	08/10/2021	Narrogin Newsagency			\$ 570.99	L	PF
22	INV 713-285656	01/09/2021	Narrogin Newsagency	ADMIN - PRINTING & STATIONERY - Deliveries for the Period 04/08/2021-28/08/2021	\$ 32.80			
23	INV 1537-286293	28/09/2021	Narrogin Newsagency	CHSP - PRINTING & STATIONERY - Stationery Order September 2021	\$ 14.81			
24	INV 1355-286460	01/10/2021	Narrogin Newsagency	LIB - SUBSCRIPTIONS & MEMBERSHIPS - Deliveries for the Period 11/09/2021- 18/09/2021 & Newspapers	\$ 88.00			
25	INV 713-286432	01/10/2021	Narrogin Newsagency	ADMIN - PRINTING & STATIONERY - Deliveries for the Period 01/09/2021-30/09/2021	\$ 38.10			
26	INV 1537-286453	01/10/2021	Narrogin Newsagency	ADMIN - PRINTING & STATIONERY - Stationery Order September 2021	\$ 397.28			
27	EFT17249	08/10/2021	Narrogin Electrical Services			\$ 795.54	L	PF
28	INV 2514	29/09/2021	Narrogin Electrical Services	CARAVAN PARK - RENEWAL DEVELOPMENT - Electrical Repair to Pole	\$ 159.50			
29	INV 2517	29/09/2021	Narrogin Electrical Services	TOWN HAL (FEDERAL ST) BUILDING MAINTENANCE - Replacement Dimmer to Stage & Replacement of Old Globes to LED	\$ 636.04			
30	EFT17250	08/10/2021	RJ Smith Engineering			\$ 187.00	L	
31	INV 00012020	11/03/2021	RJ Smith Engineering	LIB - GENERAL OFFICE EXPENSES - 15L Water x6	\$ 102.00			
32	INV 00015592	07/09/2021	RJ Smith Engineering	LIB - GENERAL OFFICE EXPENSES - 15L Water x5	\$ 85.00			
33	EFT17251	08/10/2021	Argus Pest Control			\$ 220.00	L	F
34	INV INV-0384	06/07/2021	Argus Pest Control	CHCP - CLIENT PURCHASES - Rat & Mice Baiting to House & Shed	\$ 220.00			
35	EFT17252	08/10/2021	John Parry Medical Centre			\$ 126.00	L	
36	INV 415726	20/09/2021	John Parry Medical Centre	PWO - WORKS - RECRUITMENT - Pre Employment Medical Test (D. Harley)	\$ 126.00			
37	EFT17253	08/10/2021	WA. Police Strategic Prevention Unit			\$ 16.70		F
38	INV 127084082	28/09/2021	WA. Police Strategic Prevention Unit	CHSP - RECRUITMENT - National Police Check for 1 Volunteer	\$ 16.70			
39	EFT17254	08/10/2021	Melchiorre Plumbing & Gas			\$ 657.80	L	F
40	INV 255	29/09/2021	Melchiorre Plumbing & Gas	CHSP - GENERAL EXPENDITURE - Supply & Install Filter Housing & Filters (Jessie House)	\$ 657.80			

	Chq/EFT/DD	Date	Name	Description	Invoice Amount	Payment Total	Туре	Funding
41	EFT17255	08/10/2021	AMPAC Debt Recovery Pty Ltd			\$ 9,497.42		
42	INV 78203	31/08/2021	AMPAC Debt Recovery Pty Ltd	RATES - DEBT COLLECTION EXPENSES - Debt Recovery August 2021	\$ 9,497.42			
43	EFT17256	08/10/2021	YMCA WA			\$ 31,597.64	L	
44	INV SI-A010799	30/09/2021	YMCA WA	NRLC - CONTRACT MAAGEMENT EXPENSE - YMCA Management Fee September 2021 & Actual Deficit for September 2021	\$ 31,597.64			
45	EFT17257	08/10/2021	Torre Tasman Evans			\$ 187.51	L	
46	INV 041021	04/10/2021	Torre Tasman Evans	0NO 2020 HOLDEN TRAILBLAZER LTZ - Reimbursement of Fuel	\$ 187.51			
47	EFT17258	08/10/2021	United Security Enforcement Corporation			\$ 158.40		F
48	INV 00012458	27/09/2021	United Security Enforcement Corporation	CHSP - SECURITY SYSTME - Alarm Response 26/09/2021 (Jessie House)	\$ 158.40			
49	EFT17259	08/10/2021	Planning Institute Of Australia Ltd			\$ 59.00		
50	INV 131256	09/09/2021	Planning Institute Of Australia Ltd	PLAN - TRAINING & DEVELOPMENT - D. Johnston Registration Fee (City of Swan Study Tour) 23/09/2021	\$ 59.00			
51	EFT17260	08/10/2021	Corsign (WA) Pty Ltd			\$ 264.00		
52	INV 00059759	22/09/2021	Corsign (WA) Pty Ltd	SIGNS & TRAFFIC CONTROL EXPENSES - Shire Logo Stickers For Vehicle	\$ 264.00			
53	EFT17261	08/10/2021	Narrogin Tyre Service			\$ 1,056.00	L	
54	INV 14542	22/09/2021	Narrogin Tyre Service	NO1 2018 NISSAN UD TIP TRUCK - Supply & Fit Truck Steerer Tyres x2	\$ 1,056.00			
55	EFT17262	08/10/2021	Aged & Community Services Australia			\$ 1,127.96		F
56	INV AR004810	03/08/2021	Aged & Community Services Australia	CHSP - SUBSCRIPTIONS & MEMBERSHIPS - Yearly Membership Subscription (01/07/2021 - 30/06/2022)	\$ 1,127.96			
57	EFT17263	08/10/2021	Kunal Sarma			\$ 16.00	L	
58	INV 300921	30/09/2021	Kunal Sarma	ADMIN - TRAINING & DEVELOPMENT - Parking for Training (K. Sarma)	\$ 16.00			
59	EFT17264	08/10/2021	Simply Uniforms			\$ 433.84		F
60	INV INV-9398	17/09/2021	Simply Uniforms	CHSP - RECRUITMENT - 1 x Cardigans, Blouses x3, Embroidery & Freight	\$ 433.84			
61	EFT17265	08/10/2021	Jennifer Fowler			\$ 1,164.00		F
62	INV 211	24/09/2021	Jennifer Fowler	CHCP - CLIENT PURCHASES - Assessment with Client / Family	\$ 1,164.00			

	Chq/EFT/DD	Date	Name	Description	Invoice Amount	Payment Total	Туре	Funding
63	EFT17266	08/10/2021	Integrated ICT			\$ 1,509.64		
64	INV 18913	31/08/2021	Integrated ICT	ADMIN - INFORMATION SYSTEMS - M365 Licenses Business Premium x29, Business Standard x25 & Business Basic x21	\$ 1,509.64			
65	EFT17267	08/10/2021	Lite n' Easy Pty Ltd			\$ 152.66		F
66	INV 5932297	21/09/2021	Lite n' Easy Pty Ltd	CHCP - CLIENT PURCHASES - Light N Easy Meals	\$ 152.66			
67	EFT17268	08/10/2021	Guardian Safety Pendants			\$ 509.00		F
68	INV INV-19277	30/09/2021	Guardian Safety Pendants	CHCP - CLIENT PURCHASES - Guardian Lingo Pendant with Velcro Belt Pouch	\$ 509.00			
69	EFT17269	08/10/2021	Southern Cross Computer Systems Pty Ltd			\$ 3,214.20		
70	INV SI-00005572	23/09/2021	Southern Cross Computer Systems Pty Ltd	ADMIN - INFORMATION SYSTEMS & HERITAGE - LAPTOP UPGARDE FOR HERITAGE COURT HOUSE MUSEUM - HP Probook 440 G8 14in i5-11th Gen, 16GB RAM, 512 GB	\$ 3,214.20			
71	EFT17270	11/10/2021	Narrogin Hire & Reticulation			\$ 1,364.00	L	
72	INV 00031270	15/09/2021	Narrogin Hire & Reticulation	PARKS & GARDENS MAINTENANCE - Reticulation Materials	\$ 1,364.00			
73	EFT17271	11/10/2021	Synergy			\$ 14,872.85		
74	INV 2073341553	04/10/2021	Synergy	ROADM - STREET LIGHTING MAINTENANCE/OPERATIONS - Electricity Usage (25/08/2021 - 24/09/2021)	\$ 12,180.53			
75	INV 2093344293	06/10/2021	Synergy	LYDEKER DEEPOT BUILDING OPERATIONS - Electricity Usage (30/09/2021 - 03/09/2021)	\$ 2,124.69			
76	INV 2041348698	06/10/2021	Synergy	LIONS PARK MAINTENANCE/OPERATIONS - Electricity Usage (03/08/2021 - 30/09/2021)	\$ 124.76			
77	INV 2097329844	06/10/2021	Synergy	OLD SHIRE DEPOT - FELSPAR ST - BUILDING OPERATIONS - Electricity Usage (03/08/2021 - 30/09/2021)	\$ 110.74			
78	INV 2001385749	06/10/2021	Synergy	CEO STAFF HOUSING RENTAL PROPERTY EXPENSES - Electricity Usage (03/08/2021-30/09/2021)	\$ 332.13			
79	EFT17272	11/10/2021	Great Southern Fuels			\$ 1,051.46	L	
80	INV 19007973	01/10/2021	Great Southern Fuels	ROADM - WORKSHOP/DEPOT EXPENSED EQUIPMENT - Transmax Off-Road 10 Hydraulic Oil 205 Lt	\$ 1,051.46			
81	EFT17273	11/10/2021	Water Corporation		_	\$ 162.86		
82	INV YJURG	01/10/2021	Water Corporation	VARIOUS DEPARTMENTS - Water Usage (30/07/2021 - 30/09/2021)	\$ 162.86			
83	EFT17274	11/10/2021	Knightline Computers			\$ 21.95	L	
84	INV 00074398	06/10/2021	Knightline Computers	ADMIN - INFORMATION SYSTEMS - HDMI to VGA Cable for S. Guy	\$ 21.95			

	Chq/EFT/DD	Date	Name	Description	Invoice Amount	Payment Total	Туре	Funding
85	EFT17275	11/10/2021	Makit Narrogin Hardware			\$ 1,949.21	L	
86	INV 113849	02/08/2021	Makit Narrogin Hardware	VARIOUS DEPARTMENTS - General Materials	\$ 430.66			
87	INV 113852	02/08/2021	Makit Narrogin Hardware	VARIOUS DEPARTMENTS - General Materials	\$ 90.10			
88	INV 113925	01/09/2021	Makit Narrogin Hardware	VARIOUS DEPARTMENT - General Materials	\$ 326.50			
89	INV 113954	08/09/2021	Makit Narrogin Hardware	ADMIN OFFICE BUILDING MAINTENANCE & GNAROJIN PARK PUBLIC TOILETS MAINTENANCE - General Materials	\$ 248.80			
90	INV 113958	10/09/2021	Makit Narrogin Hardware	VARIOUS DEPARTMENTS - General Materials	\$ 549.50			
91	INV 113980	28/09/2021	Makit Narrogin Hardware	VARIOUS DEPARTMENTS - General Materials	\$ 303.65			
92	EFT17276	11/10/2021	Landgate			\$ 253.65		
93	INV 1128864	01/10/2021	Landgate	RATES - VALUATION EXPENSES - Other DLI Invoices x8	\$ 253.65			
94	EFT17277	11/10/2021	Walga			\$ 3,920.00		
95	INV I30893336	30/09/2021	Walga	MEMBERS - MEMBERS CONFERENCE/TRAINING EXPENSES - Registration Fee WALGA Conference 2021 - D Stewart	\$ 1,285.00			
96	INV 13089331	30/09/2021	Walga	MEMBERS - MEMBERS CONFERENCE/TRAINING EXPENSES - Registration Fee WALGA Conference 2021 - L Ballard	\$ 1,285.00			
97	INV 13089332	30/09/2021	Walga	MEMBERS - MEMBERS CONFERENCE/TRAINING EXPENSES - Registration Fee WALGA Conference 2021 - G Broad	\$ 1,285.00			
98	INV I3089449	30/09/2021	Walga	MEMBERS - MEMBERS CONFERENCE/TRAINING EXPENSES - Registrant L. Ballard	\$ 65.00			
99	EFT17278	11/10/2021	DFES-Department of Fire & Emergency Services			\$ 8,585.92		
100	INV 152800	28/09/2021	DFES-Department of Fire & Emergency Services	FESA ESL LIBAILITY - Emergency Services Levy 2021/22	\$ 8,585.92			
101	EFT17279	11/10/2021	Narrogin Agricultural Repairs			\$ 158.00	L	
102	INV 263758	05/08/2021	Narrogin Agricultural Repairs	SMALL PLANT - New Chain, Oil Pump & Drive Sprocket	\$ 158.00			
103	EFT17280	11/10/2021	Narrogin Newsagency			\$ 36.60	L	F
104	INV 1245-286409	01/10/2021	Narrogin Newsagency	CHSP SOCIAL SUPPORT GROUP OTHER EXPENSES - Deliveries for the Period 01/09/20201 - 30/09/2021	\$ 36.60			
105	EFT17281	11/10/2021	It Vision			\$ 825.00		
106	INV 35984	30/09/2021	It Vision	ADMIN - TRAINING & DEVELOPMENT - IT Vision SynergySoft Records Training For K. Sarma 22/09/2021	\$ 825.00			

	Chq/EFT/DD	Date	Name	Description	Invoice Amount	Payment Total	Туре	Funding
107	EFT17282	11/10/2021	Narrogin Bearing Service			\$ 35.64	L	
108	INV IN189765	30/09/2021	Narrogin Bearing Service	O4846 2014 HINO 300 SERIES 3T TIPPER - Impact Socket	\$ 35.64			
109	EFT17283	11/10/2021	Great Southern Waste Disposal			\$ 47,099.40		
110	INV IV00000001735	05/10/2021	Great Southern Waste Disposal	BIN COLLECTION VARIOUS LOCATIONS - September 2021	\$ 47,099.40			
111	EFT17284	11/10/2021	RJ Smith Engineering			\$ 194.70	L	
112	INV 00016121		RJ Smith Engineering	NO2260 1994 THREE AXLE DOG TRAILER - 6 Meters 13mm Chain & Bolt Nut & Washers x12	\$ 194.70			
113	EFT17285	11/10/2021	Octave Holdings Pty Ltd T/A Narrogin Toyota			\$ 2,148.45	L	
114	INV PI23047552	04/08/2021	Octave Holdings Pty Ltd T/A Narrogin Toyota	SMALL PLANT- Chainsaw Brake Band	\$ 30.36			
115	INV JC24030788	06/09/2021	Octave Holdings Pty Ltd T/A Narrogin Toyota	NGN847 MITSUBISHI OUTLANDER - Supply & Install Tow Bar & Harness	\$ 1,425.09			
116	INV PI23048685	06/10/2021	Octave Holdings Pty Ltd T/A Narrogin Toyota	ROADM - WORKSHOP/DEPOT EXPENSED EQUIPMENT - New Power Head	\$ 693.00			
117	EFT17286	11/10/2021	Goodyear Dunlop Tyres Pty Ltd (Beaurepaires)			\$ 417.95	L	
118	INV 6412238224	05/10/2021	Goodyear Dunlop Tyres Pty Ltd (Beaurepaires)	VARIOUS VEHICLES - Repair of Tyre & New Tyres	\$ 417.95			
119	EFT17287	11/10/2021	Toll Transport Pty Ltd			\$ 440.65		
120	INV 0508-T7407110	19/09/2021	Toll Transport Pty Ltd	LYDEKER DEPOT BUILDING OPERATIONS - Freight Charges (03/09/2021 - 13/09/2021)	\$ 440.65			
121	EFT17288	11/10/2021	Narrogin Gasworx			\$ 60.00	L	
122	INV 50314	06/10/2021	Narrogin Gasworx	RAILWAY DAM - Gas Bottles x2	\$ 60.00			
123	EFT17289	11/10/2021	Farmers Centre (Narrogin) Pty Ltd			\$ 75.43	L	
124	INV 80220	30/09/2021	Farmers Centre (Narrogin) Pty Ltd	1EYN610 KOMATSU WA380-6 WHEEL LOADER - New Hydraulic Hose	\$ 75.43			
125	EFT17290	11/10/2021	LGISWA			\$ 9,076.64		
126	INV 100-146127	30/09/2021	LGISWA	VARIOUS DEPARTMENTS - Workcare Actual Adjustments for 2020/21	\$ 9,076.64			
127	EFT17291	11/10/2021	Narrogin Chamber Of Commerce			\$ 3,000.00	L	
128	INV 00003819	11/08/2021	Narrogin Chamber Of Commerce	RATES - RATES INCENTIVE SCHEME - Early Bird Rates Prize 2021/22	\$ 3,000.00			

	Chq/EFT/DD	Date	Name	Description	Invoice Amount	Payment Total	Туре	Funding
129	EFT17292	11/10/2021	Marketforce Pty Ltd			\$ 277.46		
130	INV 40766	27/09/2021	Marketforce Pty Ltd	PLAN - ADVERTISING - Proposed Road/Lane Closure Parry Court Narrogin Observer 09/092021	\$ 277.46			
131	EFT17293	11/10/2021	Melchiorre Plumbing & Gas			\$ 2,151.49	L	PF
132	INV 2151.49	04/10/2021	Melchiorre Plumbing & Gas	RAILWAY STATION RESTORATION COVID RECOVERY PROJECT - Complete Tube Out Bathroom	\$ 2,151.49			
133	EFT17294	11/10/2021	West Australian Newspapers Limited			\$ 660.00		
134	INV 10280375	30/09/2021	West Australian Newspapers Limited	MEMBERS - ADVERTISING & PROMOTIONS - Full Page Newsletter - Narrogin Narrative September 2021	\$ 660.00			
135	EFT17295	11/10/2021	Narrogin Quarry Operations			\$ 98.18	Г	
136	INV 00005454	22/09/2021	Narrogin Quarry Operations	ROAD MAINTENACE GENERAL EXPENSES - 10 Ton Cracker Dust	\$ 98.18			
137	EFT17296	11/10/2021	YMCA WA			\$ 338.00	L	
138	INV SI-A010793	28/09/2021	YMCA WA	ADMIN - OCCUPATIONAL HEALTH & SAFETY - 3 Month Gym Membership for Aimie Allinson (05/10/2021 - 4/01/2021)	\$ 169.00			
139	INV SI-A010792	28/09/2021	YMCA WA	ADMIN - OCCUPATIONAL HEALTH & SAFETY - 3 Month Gym Membership for Craig Allinson (05/10/2021 - 4/01/2021)	\$ 169.00			
140	EFT17297	11/10/2021	Narrogin Cabinet Makers			\$ 7,337.00	L	PF
141	INV 00002826	06/10/2021	Narrogin Cabinet Makers	RAILWAY STATION RESTORATION COVID RECOVERY PROJECT - Supply & Install New Kitchen	\$ 7,337.00			
142	EFT17298	11/10/2021	Quarter Midget Youth Speedway			\$ 4,000.00	Г	
143	INV 041021	04/10/2021	Quarter Midget Youth Speedway	OTHERCUL - COMMUNITY CHEST - Sea Container Lean-to & Concreate Park Project	\$ 4,000.00			
144	EFT17299	11/10/2021	United Security Enforcement Corporation			\$ 316.80		
145	INV 00012469	04/10/2021	United Security Enforcement Corporation	TOWN HALL (FEDERAL ST) BUILDING MAINTENANCE & CHSP - SECURITY SYSTEM - Alarm Response 03/10/2021	\$ 316.80			
146	EFT17300	11/10/2021	Unique Graphix			\$ 200.00		
147	INV INV-0394	05/10/2021	Unique Graphix	ANIMAL - EXPENSED MINOR ASSET PURCHASES - Magnetic Decals for the Ranger Vehicles	\$ 200.00			
148	EFT17301	11/10/2021	AFGRI Equipment Australia Pty Ltd			\$ 1,267.74		
149	INV 2466129	18/08/2021	AFGRI Equipment Australia Pty Ltd	1HHI886 2019 JOHN DEERE 620G GRADER - Service Filters 250Hr Service	\$ 345.47			
150	INV 2499164	21/09/2021	AFGRI Equipment Australia Pty Ltd	1HHI886 2019 JOHN DEERE 620G GRADER - Service Filters 500 Hr	\$ 725.46			
151	INV 2502414	30/09/2021	AFGRI Equipment Australia Pty Ltd	2017 JOHN DEERE RIDE ON MOWER - Mower Blades & V-Belt	\$ 196.81			

	Chq/EFT/DD	Date	Name	Description	Invoice Amount	Payment Total	Туре	Funding
152	EFT17302	11/10/2021	Elders Rural Services			\$ 3,876.40	L	
153	INV CB71495	30/09/2021	Elders Rural Services	VERGE MAINTENANCE - Simanex 900 WDG 15 KG x 24 Bags, Metsulfuron 60 Wg 500Gm & Titan Ag x 2	\$ 3,876.40			
154	EFT17303	11/10/2021	Corsign (WA) Pty Ltd			\$ 448.80		
155	INV 00060309	30/09/2021	Corsign (WA) Pty Ltd	SIGNS & TRAFFIC CONTROL EXPENSES - Children Crossing Signs 750 x 750 Black/Fluro Lime	\$ 448.80			
156	EFT17304	11/10/2021	Win Television WA Pty Ltd T/A WIN Television Network			\$ 1,320.00		
157	INV 1141362-3	30/09/2021	Win Television WA Pty Ltd T/A WIN Television Network	MEMBERS - ADVERTISING & PROMOTIONS - Shire Promotion on WIN Network September 2021	\$ 1,320.00			
158	EFT17305	11/10/2021	Telair Pty Ltd			\$ 1,420.00		
159	INV TA0781-027	30/09/2021	Telair Pty Ltd	VARIOUS DEPARTMENTS - Telephone Charges September 2021	\$ 1,420.00			
160	EFT17306	11/10/2021	AC & EJ Fulford			\$ 14,437.50		
161	INV 0000019	04/10/2021	AC & EJ Fulford	WAGIN-WIKEPIN ROAD - RENEWAL (Rural) (RRG) - Push 12000m3 of Gravel	\$ 14,437.50			
162	EFT17307	11/10/2021	Farmworks Narrogin Pty Ltd			\$ 72.10	L	
163	INV 88931	30/09/2021	Farmworks Narrogin Pty Ltd	ROAD MAINTENANCE GENERAL EXPENSES - Strainer Post, Stay & Cleat	\$ 72.10			
164	EFT17308	11/10/2021	St John Ambulance - Narrogin Sub Centre			\$ 160.00	L	F
165	INV 631442	02/09/2021	St John Ambulance - Narrogin Sub Centre	CHSP - TRAINING & DEVELOPMENT - St John Ambulance First Aid Courses (K. White)	\$ 160.00			
166	EFT17310	11/10/2021	OneMusic Australia			\$ 146.37		
167	INV 166717	02/10/2021	OneMusic Australia	VARIOUS DEPARTMENTS - Music License 01/10/2021-31/12/2021	\$ 146.37			
168	EFT17311	11/10/2021	Surgical House Pty Ltd			\$ 55.00		F
169	INV A768352	01/09/2021	Surgical House Pty Ltd	CHSP - GENERAL EXPENDITURE - Linen Skip Bag (Jessie House)	\$ 55.00			
170	EFT17312	11/10/2021	Epic Fire Solutions T/As MCG Fire Services			\$ 4,445.06	L	
171	INV INV-1588	17/09/2021	Epic Fire Solutions T/As MCG Fire Services	VARIOUS DEPARTMENTS - Fire Services Inspection/Replacements	\$ 4,445.06			
172	EFT17313	11/10/2021	Narrogin Auto Electrics			\$ 1,793.92	L	
173	INV 261450	09/09/2021	Narrogin Auto Electrics	NO01 2019 HOLDEN COLORADO - Refit Lights & Refit New Battery	\$ 1,793.92			

	Chq/EFT/DD	Date	Name	Description	Invoice Amount	Payment Total	Туре	Funding
174	EFT17314	11/10/2021	Integrated ICT			\$ 12,518.80		
175	INV 19117	30/09/2021	Integrated ICT	ADMIN - INFORMATION SYSTMES - ConnectWise Automate Client & ConnectWise IT License	\$ 651.20			
176	INV 19176	30/09/2021	Integrated ICT	ADMIN - INFORMATION SYSTEMS - M365 Exclaimer Signatures x75	\$ 187.22			
177	INV 19013	30/09/2021	Integrated ICT	ADMIN - INFORMATION SYSTEMS - 100/40 NBN Internet	\$ 198.00			
178	INV 19177	30/09/2021	Integrated ICT	ADMIN - INFORMATION SYSTEMS - Procurement for Disaster Recovery Solution	\$ 990.70			
179	INV 19265	30/09/2021	Integrated ICT	ADMIN - INFORMATION SYSTEMS - M365 Licenses Business Premium x29, Business Standard x 21,Business Basic x22 & Advance Threat Protection Linceses	\$ 1,750.16			
180	INV 19241	01/10/2021	Integrated ICT	ADMIN - INFORMATION SYSTEMS - Merarki Access Points 3 Year License	\$ 8,741.52			
181	EFT17315	11/10/2021	Bce Surveying Pty Ltd			\$ 14,223.00		
182	INV 00013538	30/09/2021	Bce Surveying Pty Ltd	WAGIN-WIKEPIN ROAD - RENEWAL (Rural) (RRG) - Survey & Road Design	\$ 14,223.00			
183	EFT17316	11/10/2021	Department Of Human Services			\$ 238.53		
184	INV DEDUCTION	27/09/2021	Department Of Human Services	Payroll deductions	\$ 238.53			
185	EFT17317	11/10/2021	Local Government Racing & Cemeteries Employees Union (LGREU)			\$ 20.50		
186	INV DEDUCTION	27/09/2021	Local Government Racing & Cemeteries Employees Union (LGREU)	Payroll deductions	\$ 20.50			
187	EFT17318	11/10/2021	Australian Services Union Western Australian Branc			\$ 25.90		
188	INV DEDUCTION	27/09/2021	Australian Services Union Western Australian Branc	Payroll deductions	\$ 25.90			
189	PAYROLL 8	11/10/2021	PAYROLL	PAYROLL 8 - PPE 11/10/2021	\$ 150,254.51			
190	EFT17319	15/10/2021	Narrogin Hire & Reticulation			\$ 14.86	L	
191	INV 00031376	05/10/2021	Narrogin Hire & Reticulation	CARAVAN PARK GENERAL MAINTENANCE/OPERATIONS - Reticulation	\$ 14.86			
192	EFT17320	15/10/2021	Coles			\$ 1,101.68		
193	INV 137027595-8	30/09/2021	Coles	VARIOUS DEPARTMENTS - Coles September 2021	\$ 1,101.68			

	Chq/EFT/DD	Date	Name	Description	Invoice Amount	Payment Total	Туре	Funding
194	EFT17321	15/10/2021	Synergy			\$ 4,781.87		
195	INV 2061341700	07/10/2021	Synergy	TOWN HALL (FEDERAL ST) BUILDING OPERATIONS - Electricity Usage - 04/09/2021- 01/10/2021	\$ 1,386.58			
196	INV 2037350617	07/10/2021	Synergy	HISTORY HALL BUILDING OPERATIONS - Electricity Usage - 04/08/2021-01/10/2021	\$ 539.53			
197	INV 2049353117	07/10/2021	Synergy	MUSEUM BUILDING OPERATIONS - Electricity Usage 04/08/2021-01/10/2021	\$ 344.99			
198	INV 2045346431	07/10/2021	Synergy	EMDRS STAFF HOUSING RENTAL PROPERTY EXPENSES - Electricity Usage 04/08/2021-01/10/2021	\$ 142.38			
199	INV 2073344261	07/10/2021	Synergy	MEMORIAL PARK MAINTENANCE/OPERATIONS - Electricity Usage 04/08/2021- 01/10/2021	\$ 133.52			
200	INV 2057348579	07/10/2021	Synergy	SUNDRY DRY PARKS/RESERVES MAINTENANCE/OPERATIONS - Electricity Usage 05/08/2021-06/10/2021	\$ 118.25			
201	INV 2049354352	09/10/2021	Synergy	SUNDRY DRY PARKS/RESERVES MAINTENANCE/OPERATIONS - Electricity Usage 06/08/2021-07/10/2021	\$ 335.57			
202	INV 2065348811	11/10/2021	Synergy	13 HOUGH STREET - OPERATIONS - Electricity Usage - 06/08/2021-07/10/2021	\$ 424.92			
203	INV 2065351863	13/10/2021	Synergy	MICHAEL BROWN PARK BUILDINGS OPERATIONS - Electricity Usage 10/08/2021- 08/10/2021	\$ 112.62			
204	INV 2053348415	13/10/2021	Synergy	THOMAS HOGG OVAL BUILDINGS OPERATIONS - Electricity Usage 10/08/2021- 08/10/2021	\$ 1,243.51			
205	EFT17322	15/10/2021	Narrogin Packaging			\$ 359.20	L	
206	INV 00071546	04/10/2021	Narrogin Packaging	VARIOUS BUILDINGS - Cleaning Supplies	\$ 359.20			
207	EFT17323	15/10/2021	Australia Post			\$ 2,585.27		
208	INV 1010943870	03/10/2021	Australia Post	VARIOUS DEPARTMENTS - Postal Charges September 2021	\$ 2,585.27			
209	EFT17324	15/10/2021	Great Southern Fuels			\$ 6,051.97	L	
210	INV 00031307	30/09/2021	Great Southern Fuels	VARIOUS VEHICLES - Fuel Card Charges September 2021	\$ 6,051.97			
211	EFT17325	15/10/2021	Narrogin Fruit Market			\$ 532.90	L	
212	INV 00032021091736	17/09/2021	Narrogin Fruit Market	MEMBERS - CIVIC FUNCTIONS, REFRESHMENTS & RECEPTIONS - Full Cream Milk 2L	\$ 4.30			
213	INV 00032021091728	17/09/2021	Narrogin Fruit Market	MEMBERS - CIVIC FUNCTIONS, REFRESHMENTS & RECEPTIONS - 2L Full Cream Milk & Hilo Milk	\$ 8.60			
214	INV 00032021091729	17/09/2021	Narrogin Fruit Market	MEMBERS - CIVIC FUNCTIONS, REFRESHMENT & RECEPTIONS -Catering for Australian Citizenship Ceremony 17/09/2021	\$ 70.00			
215	INV 0008202109233	23/09/2021	Narrogin Fruit Market	MEMBERS - CIVIC FUNCTIONS, REFRESHMENT & RECEPTIONS - Catering for OCM 22/09/2021	\$ 450.00			

	Chq/EFT/DD	Date	Name	Description	Invoice Amount	Payment Total	Туре	Funding
216	EFT17326	15/10/2021	Water Corporation			\$ 14,053.14		
217	INV RGM8D	11/10/2021	Water Corporation	VARIOUS BUILDINGS - Water Usage 02/08/2021-07/10/2021	\$ 14,053.14			
218	EFT17327	15/10/2021	Leigh Norman Ballard			\$ 11,275.00	L	
219	INV SEPT 2021	12/10/2021	Leigh Norman Ballard	MEMBERS - PRESIDENT'S ALLOWANCES & SITTING FEES - 01/07/2021-30/09/2021	\$ 11,275.00			
220	EFT17328	15/10/2021	Hancocks Home Hardware			\$ 107.00	L	
221	INV 376377	08/10/2021	Hancocks Home Hardware	MACKIE PARK PUBLIC TOILETS AND OFFICE MAINTENANCE - Replacement Bins	\$ 107.00			
222	EFT17329	15/10/2021	Parry's Pty Ltd			\$ 746.20	L	PF
223	INV 58249	06/09/2021	Parry's Pty Ltd	SAN - ALLOWANCES - Uniform Allowance - Refuse Site Attendant	\$ 384.15			
224	INV 58383	10/09/2021	Parry's Pty Ltd	CHSP - GENERAL EXPENDITURE - Single Bed Topper for Respite Bed (Jessie House)	\$ 85.00			
225	INV 58439	13/09/2021	Parry's Pty Ltd	HEALTH - AILLOWANCES - PPE - Safety Boots	\$ 183.55			
226	INV 58549	16/09/2021	Parry's Pty Ltd	PWO - WORKS - PROTECTIVE CLOTHING - Hi Vis Jacket	\$ 93.50			
227	EFT17330	15/10/2021	Walga			\$ 4,015.00		
228	INV 13089333	30/09/2021	Walga	MEMBERS - MEMBERS CONFERENCE/TRAINING EXPENSES - Registration Fee WALGA Conference 2021 - J Early	\$ 1,365.00			
229	INV 13089334	30/09/2021	Walga	MEMBERS - MEMBERS CONFERENCE/TRAINING EXPENSES - Registration Fee WALGA Conference 2021 - M Fisher	\$ 1,285.00			
230	INV 13089335	30/09/2021	Walga	MEMBERS - MEMBERS CONFERENCE/TRAINING EXPENSES - Registration Fee WALGA Conference 2021 - B Seale	\$ 1,365.00			
231	EFT17331	15/10/2021	Narrogin Meals On Wheels			\$ 890.50	L	F
232	INV 101140	31/08/2021	Narrogin Meals On Wheels	CHSP MEALS ON WHEELS COMMITTEE - Meal Delivery Services August	\$ 479.50			
233	INV 101173	30/09/2021	Narrogin Meals On Wheels	CHSP MEALS ON WHEELS COMMITTEE - Meal Delivery Service September 2021	\$ 411.00			
234	EFT17332	15/10/2021	Geoff Perkins Farm Machinery Centre			\$ 12.01	L	PF
235	INV 102693	05/10/2021	Geoff Perkins Farm Machinery Centre	SMALL PLANT - HOMECARE - Replacement Petrol Fuel Cap Honda Whippersnipper	\$ 12.01			
236	EFT17333	15/10/2021	S. Williams Plumbing			\$ 230.00	L	
237	INV 346	01/10/2021	S. Williams Plumbing	MACKIE PARK PUBLIC TOILETS AND OFFICE MAINTENANCE & GNAROGIN PARK PUBLIC TOILETS MAINTENANCE - Repairs to Basins	\$ 230.00			

	Chq/EFT/DD	Date	Name	Description	Invoice Amount	Payment Total	Туре	Funding
238	EFT17334	15/10/2021	Narrogin Betta Home Living			\$ 495.00	L	
239	INV 25710041779	08/10/2021	Narrogin Betta Home Living	ADMIN - EXPENSED MINOR ASSET PURCHASES - Chiq 40in TV for Front Receiption	\$ 495.00			
240	EFT17335	15/10/2021	RJ Smith Engineering			\$ 385.00	L	
241	INV 00016182	08/10/2021	RJ Smith Engineering	NO686 1991 CATERPILLAR 12G GRADER - Repairs Ram Trunnion	\$ 385.00			
242	EFT17336	15/10/2021	Public Transport Authority			\$ 768.79		
243	INV 300921	30/09/2021	Public Transport Authority	TRANSWA - AGENT LIABILITY - TransWA Ticket Sales September 2021	\$ 768.79			
244	EFT17337	15/10/2021	Octave Holdings Pty Ltd T/A Narrogin Toyota			\$ 1,536.35	L	
245	INV JC24030540	30/08/2021	Octave Holdings Pty Ltd T/A Narrogin Toyota	NO01 2019 HOLDEN COLORADO - Ute Liner & Canopy Lamp Harness	\$ 757.68			
246	INV JC24031127	08/10/2021	Octave Holdings Pty Ltd T/A Narrogin Toyota	NGN847 MITSUBISHI OUTLANDER - Rubber Floor Mats Supplied & Fitted	\$ 241.47			
247	INV JC24031199	10/10/2021	Octave Holdings Pty Ltd T/A Narrogin Toyota	NGN839 2019 TOYOTA CORROLA CVT ASCENT - 30,000 KM Service & Diagnose Battery Fault	\$ 537.20			
248	EFT17338	15/10/2021	Toll Transport Pty Ltd			\$ 64.80		
249	INV 0509-T740710	26/09/2021	Toll Transport Pty Ltd	LYDEKER DEOPT BUILDING OPERATIONS & HEALTH - ANALYTICAL EXPENSES - Freight Charges - 21/09/2021-22/09/2021	\$ 64.80			
250	EFT17339	15/10/2021	Narrogin Gasworx			\$ 349.25	L	F
251	INV 50303	06/10/2021	Narrogin Gasworx	CHCP - CLIENT PURCHASES - Rubber 25mm Wheelchair Ramps x5	\$ 349.25			
252	EFT17340	15/10/2021	Local Government Professionals Australia Wa			\$ 1,200.00		
253	INV 31699	12/10/2021	Local Government Professionals Australia Wa	ADMIN - TRAINING & DEVELOPMENT - CONFERENCE REGISTRATION - EMCCS - 2021 Annual State Conference LG Professionals	\$ 1,200.00			
254	EFT17341	15/10/2021	Shire Of Narrogin			\$ 202.96	L	
255	INV 300921	30/09/2021	Shire Of Narrogin	TRANSWA - AGENT LIABILITY - Commission September 2021 Ticket Sales	\$ 202.96			
256	EFT17342	15/10/2021	Fairway Carriers			\$ 392.04	L	PF
257	INV 44123	30/09/2021	Fairway Carriers	RAILWAY STATION RESTORATION COVID RECOVERY PROJECT - Freight for Doors & Fencing	\$ 392.04			
258	EFT17343	15/10/2021	Ikes Home Improvement & Glass Centre			\$ 648.67	L	
259	INV 00030872	17/09/2021	Ikes Home Improvement & Glass Centre	ADMIN OFFICE BUILDING MAINTENANCE - Replacement Glass Window to Finance Area	\$ 648.67			

	Chq/EFT/DD	Date	Name	Description	Invoice Amount	Payment Total	Туре	Funding
260	EFT17344	15/10/2021	Marketforce Pty Ltd			\$ 1,440.00		
261	INV 40765	27/09/2021	Marketforce Pty Ltd	ADMIN - ADVERTISING - Advertising Position (Records/Governance Officer) Narrogin Observer 09/09/2021	\$ 288.62			
262	INV 40767	27/09/2021	Marketforce Pty Ltd	ADMIN - ADVERTISING - Advertising Position (Library Services Officer) Narrogin Observer 09/09/2021	\$ 268.53			
263	INV 40768	27/09/2021	Marketforce Pty Ltd	MEMBERS - ADVERTISING & PROMOTIONS - Notice of Disposition of Property Cafe - Narrogin Observer 30/09/2021	\$ 200.55			
264	INV 40769	27/09/2021	Marketforce Pty Ltd	MEMBERS - CIVIC FUNCTIONS, REFRESHMENTS & RECEPTIONS - Advertising Position (EA) Narrogin Observer 30/09/2021	\$ 308.70			
265	INV 40764	27/09/2021	Marketforce Pty Ltd	MEMBERS - ADVERTISING & PROMOTIONS - Proposed Local Laws - Narrogin Observer 09/09/2021	\$ 373.60			
266	EFT17345	15/10/2021	Datamars Auatralia Pty Ltd T/as Zee Tags			\$ 403.81		
267	INV 362470	22/09/2021	Datamars Auatralia Pty Ltd T/as Zee Tags	ANIMAL - PRINTING & STATIONERY - Dog Tags & Rings	\$ 403.81			
268	EFT17346	15/10/2021	Central Country Zone WALGA			\$ 2,200.00		
269	INV INV-0150	30/07/2021	Central Country Zone WALGA	MEMEBERS - SUBSCRIPTIONS & PUBLICATIONS - Yearly Subscription 2021/22	\$ 2,200.00			
270	EFT17347	15/10/2021	Ggj Consultants			\$ 307.40		F
271	INV INV-2017	12/10/2021	Ggj Consultants	CHSP - SUBSCRIIPTIONS & MEMBERS - 12/10/2021-31/03/2022 Policies & Procedures for Home Care Support	\$ 307.40			
272	EFT17348	15/10/2021	West Australian Newspapers Limited			\$ 264.88		
273	INV 1028037520210930	30/09/2021	West Australian Newspapers Limited	MEMBERS - ADVERTISING & PROMOTIONS - Bereavement Notice Richard Chadwick - Narrogin Observer 30/09/2021	\$ 104.48			
274	INV 1028037520210930	30/09/2021	West Australian Newspapers Limited	MEMBERS - ADVERTISING & PROMOTIONS - Bereavement Notice Richard Chadwick - The West Australian 25/09/2021	\$ 160.40			
275	EFT17349	15/10/2021	Clive Malcolm Bartron			\$ 2,375.00	L	
276	INV SEPT 2021	12/10/2021	Clive Malcolm Bartron	MEMBERS - MEMBERS SITTING FEES & COMMUNICATIONS ALLOWANCES - 01/07/2021-30/09/2021	\$ 2,375.00			
277	EFT17350	15/10/2021	Easifleet		_	\$ 4,455.74		
278	INV 150921	15/09/2021	Easifleet	NOVATED LEASES - Employee Expenses	\$ 2,227.87			
279	INV 290921	29/09/2021	Easifleet	NOVATED LEASES - Employee Expenses	\$ 2,227.87			

	Chq/EFT/DD	Date	Name	Description	Invoice Amount	Payment Total	Туре	Funding
280	EFT17351	15/10/2021	J & D Rural Fencing			\$ 9,328.00	L	
281	INV INV-0032	27/09/2021	J & D Rural Fencing	FIRE - BUSHFIRE RISK MANAGEMENT PLAN - MITIGATION ACTIVITIES - Supply & Install Fencing & Gates	\$ 7,216.00			
282	INV INV-0030	27/09/2021	J & D Rural Fencing	FIRE - BUSHFIRE RISK MANAGEMENT PLAN - MITIGATION ACTIVITIES - Supply & Install Fencing & Gates	\$ 2,112.00			
283	EFT17352	15/10/2021	Murray John Fisher			\$ 2,375.00	L	
284	INV SEPT 2021	12/10/2021	Murray John Fisher	MEMBERS - MEMBERS SITTING FEES & COMMUNICATIONS ALLOWANCES - 01/07/2021-30/09/2021	\$ 2,375.00			
285	EFT17353	15/10/2021	Griffin Valuation Advisory			\$ 1,540.00		
286	INV 1946	08/10/2021	Griffin Valuation Advisory	OTHGOV - VALUATION EXPENSES - Valuations Advisory's Professional Fee	\$ 1,540.00			
287	EFT17354	15/10/2021	Central Regional Tafe			\$ 1,300.00		
288	INV 000789	06/10/2021	Central Regional Tafe	ADMIN - TRAINING & DEVELOPMENT - Certificate 3 Local Government Trainee (B. Dorrington)	\$ 1,300.00			
289	EFT17355	15/10/2021	Unique Graphix			\$ 100.00	L	
290	INV INV-0395	05/10/2021	Unique Graphix	MEMBERS - CIVIC FUNCTIONS, REFRESHMENTS & RECEPTIONS - Posters for Citizenship Ceremonies	\$ 20.00			
291	INV INV-0389	05/10/2021	Unique Graphix	MEMBERS - ADVERTISING & PROMOTIONS - Mayors Parlour Door Signage Printing & Installation	\$ 80.00			
292	EFT17356	15/10/2021	Geoffrey Douglas Ballard			\$ 2,375.00		
293	INV SEPT 2021	12/10/2021	Geoffrey Douglas Ballard	MEMBERS - MEMBERS SITTING FEES & COMMUNICATIONS ALLOWANCES - 01/07/2021-30/09/2021	\$ 2,375.00			
294	EFT17357	15/10/2021	Timothy Robert Wiese			\$ 3,843.75	L	
295	INV SEPT 2021	12/10/2021	Timothy Robert Wiese	MEMBERS - DEPUTY PRESIDENT'S ALLOWANCE & SITTING FEES - 01/07/2021-30/09/2021	\$ 3,843.75			
296	EFT17358	15/10/2021	Brian Seale			\$ 2,375.00	L	
297	INV SEPT 2021	12/10/2021	Brian Seale	MEMBERS - MEMBERS SITTING FEES & COMMUNICATIONS ALLOWANCES - 01/07/2021-30/09/2021	\$ 2,375.00			
298	EFT17359	15/10/2021	Narrogin Tyre Service			\$ 924.00	L	
299	INV 14695	01/10/2021	Narrogin Tyre Service	NO4846 2014 HINO 300 SERIES 3T TIPPER - Supply & Fit 205/85R16 Hankook AH11S Tyres x4	\$ 924.00			
300	EFT17360	15/10/2021	Narrogin Auto Centre			\$ 373.02	L	
301	INV 1171076	08/10/2021	Narrogin Auto Centre	NGN219 2019 NISSAN X-TRAIL - 60,000 KM Service	\$ 373.02			

	Chq/EFT/DD	Date	Name	Description	Invoice Amount	Payment Total	Туре	Funding
302	EFT17361	15/10/2021	AC & EJ Fulford			\$ 12,870.00		
303	INV 0000018	04/10/2021	AC & EJ Fulford	CHOMLEY ROAD - RENEWAL (RURAL) & BOOTH ST - GRAVEL RE SHEET (RENEWAL) - Push of Gravel	\$ 12,870.00			
304	EFT17362	15/10/2021	Kulker Carpentry And Construction			\$ 2,200.00	L	PF
305	INV IV00000000564	14/10/2021	Kulker Carpentry And Construction	RAILWAY STATION RESTORATION COVID REVOVRY PROJECT - Final Trim Of Main Hall & Dig Trench For Power	\$ 2,200.00			
306	EFT17363	15/10/2021	Wandering Wheatbelt Wine Awards			\$ 1,000.00		
307	INV 2021-02		Wandering Wheatbelt Wine Awards	TOUR - PUBLIC RELATIONS & AREA PROMOTION - SPONSORSHIP Wandering Autumn Graze Long Table Lunch Wheat belt Wine Awards 2022	\$ 1,000.00			
308	EFT17364	15/10/2021	Narrogin Revheads Inc			\$ 2,500.00	L	
309	INV 131021	13/10/2021	Narrogin Revheads Inc	OTHCUL - REV HEADS - Annual Cash Contribution November 2021	\$ 2,500.00			
310	EFT17365	15/10/2021	BMR Mechanical Pty Ltd			\$ 214.50	L	
311	INV INV-0701	22/09/2021	BMR Mechanical Pty Ltd	NO209 ISUZU FTS139/260 FIRE UNIT - Diagnose Engine Code	\$ 214.50			
312	EFT17366	15/10/2021	Graham Kenneth Broad			\$ 2,375.00	L	
313	INV SEPT 2021	12/10/2021	Graham Kenneth Broad	MEMBERS - MEMBERS SITTING FEES & COMMUNICATIONS ALLOWANCES - 01/07/2021-30/09/2021	\$ 2,375.00			
314	EFT17367	15/10/2021	Sophie Jane Lushey			\$ 2,375.00	L	
315	INV SEPT 2021	12/10/2021	Sophie Jane Lushey	MEMBERS - MEMBERS SITTING FEES & COMMUNICATIONS ALLOWANCES - 01/07/2021-30/09/2021	\$ 2,375.00			
316	EFT17368	15/10/2021	Jaqueline Freyer Early			\$ 2,375.00	L	
317	INV SEPT 2021	12/10/2021	Jaqueline Freyer Early	MEMBERS - MEMBERS SITTING FEES & COMMUNICATIONS ALLOWANCES - 01/07/2021-30/09/2021	\$ 2,375.00			
318	EFT17369	15/10/2021	Narrogin Smash Repairs			\$ 1,825.82	L	
319	INV A235400	13/10/2021	Narrogin Smash Repairs	RATES REFUNDS SUSPENSE A/C - A235400 38 Havelock Street	\$ 1,825.82			
320	EFT17370	15/10/2021	ASSA ABLOY Australia Pty Limited			\$ 55.79		
321	INV IN02067414	30/09/2021	ASSA ABLOY Australia Pty Limited	HARRIS STREET PUBLIC TOILETS (MUSEUM) MAINTENANCE - GGMK Key to Suit Master Key System 6437	\$ 55.79			
322	EFT17371	15/10/2021	Edwards Isuzu Ute			\$ 378.09	L	
323	INV 24038	06/10/2021	Edwards Isuzu Ute	0NO 2020 HOLDEN TRAILBLAZER LTZ - Passenger Side Step	\$ 378.09			

	Chq/EFT/DD	Date	Name	Description	Invoice Amount	Payment Total	Туре	Funding
324	EFT17372	19/10/2021	Department Of Human Services			\$ 238.53		
325	INV DEDUCTION	11/10/2021	Department Of Human Services	Payroll deductions	\$ 238.53			
326	EFT17373	19/10/2021	Australian Services Union Western Australian Branc			\$ 25.90		
327	INV DEDUCTION	11/10/2021		Payroll deductions	\$ 25.90			
328	EFT17374	25/10/2021	Narrogin Hire & Reticulation			\$ 71.40	L	
329	INV 00031487	14/10/2021	o o	LIB - GENERAL OFFICE EXPENSES - Reticulation Maintenance & Replacement of Broken Parts	\$ 71.40			
330	EFT17375	25/10/2021	Synergy			\$ 2,398.19		
331	INV 2033362746	07/10/2021	Synergy	HISTORY HALL BUILDING OPERATIONS - Electricity Usage 04/08/2021-01/10/2021	\$ 115.45			
332	INV 2053345721	11/10/2021	Synergy	WASTE FACILITIES BUILDING OPERATIONS - Electricity Usage 07/08/2021-06/10/2021	\$ 278.97			
333	INV 2049358171	14/10/2021	Synergy	30 GRAY ST BUILDING OPERATIONS (FORMALLY EAST NARROGIN OFFSITE KINDERGARTEN) - Electricity Usage 12/08/2021-11/10/2021	\$ 148.09			
334	INV 2077354474	15/10/2021	Synergy	COMMUNITY GARDEN MAINTENANCE/OPERATIONS - Electricity Usage 13/08/2021- 12/10/2021	\$ 173.21			
335	INV 2013369861	15/10/2021	Synergy	GNAROJIN PARK MAINTENANCE/OPERATIONS - Electricity Usage 14/08/2021- 12/10/2021	\$ 296.34			
336	INV 2001394370	15/10/2021	Synergy	OLD SHIRE OFFICE BUILDING OPERATIONS - Electricity Usage 14/08/2021-12/10/2021	\$ 353.88			
337	INV 2045353281	15/10/2021	Synergy	MACKIE PARK MAINTENANCE/OPERATIONS - Electricity Usage 14/08/2021-11/10/2021	\$ 418.59			
338	INV 2097337548	15/10/2021	Synergy	FAIRWAY DEPOT BUILDING OPERATIONS - Electricity Usage 14/08/2021-11/10/2021	\$ 120.37			
339	INV 2013370088	15/10/2021	Synergy	ROADM - STREET LIGHTING MAINTENANCE/OPERATIONS - Electricity Usage 14/08/2021-11/10/2021	\$ 354.34			
340	INV 2001397017	20/10/2021	Synergy	HIGHBURY PUBLIC TOILETS OPERATIONS - Electricity Usage 18/08/2021-14/10/2021	\$ 138.95			
341	EFT17376	25/10/2021	Narrogin Packaging			\$ 101.50	L	
342	INV 00071609	07/10/2021	Narrogin Packaging	HIGHBURY PUBLIC TOILETS OPERATIONS - Cleaning Materials	\$ 101.50			

	Chq/EFT/DD	Date	Name	Description	Invoice Amount	Payment Total	Туре	Funding
343	EFT17377	25/10/2021	Narrogin Fruit Market			\$ 699.30	L	
344	INV 0008202109093	09/09/2021	Narrogin Fruit Market	MEMBERS - CIVIC FUNCTIONS, REFRESHMENTS & RECEPTIONS - R U OK Catering	\$ 115.00			
345	INV 00032021100879	08/10/2021	Narrogin Fruit Market	MEMBERS - CIVIC FUNCTION, REFRESHMENTS & RECEPTIONS - Full Cream Milk 2L	\$ 4.30			
346	INV 0008202110169	16/10/2021	Narrogin Fruit Market	MEMBERS - CIVIC FUNCTIONS, REFRESHMENTS & RECEPTIONS - Election Day Gourmet Platters	\$ 130.00			
347	INV 00082021101611	16/10/2021	Narrogin Fruit Market	MEMBERS - CIVIC FUNCTIONS, REFRESHMENTS & RECEPTIONS - Catering for MDS 13/09/2021	\$ 450.00			
348	EFT17378	25/10/2021	Water Corporation			\$ 2,679.77		
349	INV NU5MA	13/10/2021	Water Corporation	VARIOUS BUILDINGS - Water Usage 16/08/2021-14/10/2021	\$ 2,679.77			
350	EFT17379	25/10/2021	Studiosity Pty Ltd			\$ 4,070.00		
351	INV INV-4441	29/06/2021	Studiosity Pty Ltd	LIB SUSCRIPTIONS & MEMBERHSIPS - Studiosity 2021/22	\$ 4,070.00			
352	EFT17380	25/10/2021	Kleenheat Gas			\$ 12,960.23		
353	INV 2723745	13/10/2021	Kleenheat Gas	NRLC - UTILITY - ELECTRICITY - Electricity Usage 01/09/2021-30/09/2021	\$ 10,610.31			
354	INV 2723717	13/10/2021	Kleenheat Gas	CARAVAN PARK GENERAL MAINTENANCE/OPERATIONS - Electricity Usage 01/09/2021-30/09/2021	\$ 1,715.64			
355	INV 2723727	13/10/2021	Kleenheat Gas	ADMIN OFFICE BUILDING OPERATIONS - Electricity Usage 01/09/2021-30/09/2021	\$ 634.28			
356	EFT17381	25/10/2021	Parry's Pty Ltd			\$ 284.75	L	
357	INV 58344	09/09/2021	Parry's Pty Ltd	PWO - WORKS - PROTECTIVE CLOTHING - Jacket x4, Pants x3 & Shirts x3	\$ 284.75			
358	EFT17382		Narrogin Earthmoving & Concrete Pty Ltd Atf The Mcnab Family Trust			\$ 5,263.50	L	
359	INV IV00000001159		Narrogin Earthmoving & Concrete Pty Ltd Atf The Mcnab Family Trust	TIP MAINTENANCE - Carting of Cover Material from Old Golf Course	\$ 5,263.50			
360	EFT17383	25/10/2021	Westrac Pty Ltd			\$ 351.27		
361	INV PI6291469	12/10/2021	Westrac Pty Ltd	1EVP731 2015 CAT SKID STEER LOADER - Hydraulic Couplings x2	\$ 351.27			
362	EFT17384	25/10/2021	Narrogin Newsagency			\$ 1,001.56	L	
363	INV 287787	15/10/2021	Narrogin Newsagency	VARIOUS DEPARTMENTS - Stationery Order October 2021	\$ 953.67			
364	INV 287809	16/10/2021	Narrogin Newsagency	LIB & ADMIN - PRINTING & STATIONERY - Stationery Order October 2021	\$ 47.89			

	Chq/EFT/DD	Date	Name	Description	Invoice Amount	Payment Total	Type	Funding
365	EFT17385	25/10/2021	Narrogin Bearing Service			\$ 279.90	L	
366	INV IN190397	19/10/2021	Narrogin Bearing Service	NO4 2010 NISSAN UD TIP TRUCK AUTO & NO3 2020 NISSAN UD TIP TRUCK - Supply Hand Held Grease Gun	\$ 279.90			
367	EFT17386	25/10/2021	Allans Bobcat And Truck Hire			\$ 968.00	Г	
368	INV 00001496	10/10/2021	Allans Bobcat And Truck Hire	CEMETERY GRAVE DIGGING - Grave Dig x1 (Lorrimar)	\$ 242.00			
369	INV 00001496	10/10/2021	Allans Bobcat And Truck Hire	CEMETERY GRAVE DIGGING - Dig Grave x2 Bird & Hull	\$ 484.00			
370	INV 00001496	10/10/2021	Allans Bobcat And Truck Hire	CEMETERY GRAVE DIGGING - Grave Dig x1 (Allison)	\$ 242.00			
371	EFT17387	25/10/2021	RJ Smith Engineering			\$ 275.00	L	
372	INV 00016391	19/10/2021	RJ Smith Engineering	ROADM - WORKSHOP/DEPOT EXPENSED EQUIPMENT - E-Size Armix Gas Bottle x1,WD-40 x6 cans & 40 Grit Flap Disc x10	\$ 275.00			
373	EFT17388	25/10/2021	Super Civil Pty Ltd			\$ 2,310.00		
374	INV 14993	15/10/2021	Super Civil Pty Ltd	ROAD MAINTENANCE GENERAL EXPENSES - 10T Cold Mix Delivered	\$ 2,310.00			
375	EFT17389	25/10/2021	Octave Holdings Pty Ltd T/A Narrogin Toyota			\$ 23,950.90	Г	
376	INV RI21100447	26/08/2021	Octave Holdings Pty Ltd T/A Narrogin Toyota	MO VECICLE - Purchase New Toyota Hilux SR5 & PROCEEDS FROM DISPOSAL MO VEHICLE - Trade Holden Colorado	\$ 23,267.17			
377	INV JC24031364	14/10/2021	Octave Holdings Pty Ltd T/A Narrogin Toyota	1NGN 2019 TOYOTA PRADO - 60,000KM Service	\$ 683.73			
378	EFT17390	25/10/2021	Country Paint Supplies			\$ 257.40	L	
379	INV 00070586	14/10/2021	Country Paint Supplies	CLAYTON OVAL MAINTENANCE/OPERATIONS - Line marking Paint For Cricket Wicket	\$ 171.60			
380	INV 00070708	19/10/2021	Country Paint Supplies	ROADM - DEPOT BUILDING OPERATIONS - Pressure Can Black, Pressure Can Red & Pressure Can White x2 (Kill Rust)	\$ 85.80			
381	EFT17391	25/10/2021	Goodyear Dunlop Tyres Pty Ltd (Beaurepaires)			\$ 6,609.14	L	
382	INV U590329698	19/10/2021	Goodyear Dunlop Tyres Pty Ltd (Beaurepaires)	1NGN 2019 TOYOTA PRADO - New Tyres Fitted x4	\$ 908.04			
383	INV 6412263018	19/10/2021	Goodyear Dunlop Tyres Pty Ltd (Beaurepaires)	NO1 2018 NISSAN UD TIP TRUCK & NO4 2010 NISSAN UD TIP TRUCK AUTO - Supply Drive Tyres x5	\$ 5,701.10			
384	EFT17392	25/10/2021	Narrogin Gasworx			\$ 223.86		
385	INV 50678	19/10/2021	Narrogin Gasworx	NO1225 KOMATSU FG25T-12 FORKLIFT - Supply 15Kg Gas Bottles x3	\$ 223.86			
386	EFT17394	25/10/2021	New Security Installations Pty Ltd			\$ 359.70	_	
387	INV 00014413	15/10/2021	New Security Installations Pty Ltd	ADMIN OFFICE BUILDING OPERATIONS - Smart Tags x20	\$ 359.70			

	Chq/EFT/DD	Date	Name	Description	Invoice Amount	Payment Total	Туре	Funding
388	EFT17395	25/10/2021	Zipform			\$ 7,464.43		
389	INV 205667	20/09/2021	Zipform	RATES - PRINTING AND STATIONERY - Rates Notices & Flyers 21/22 Printing, Packaging, Posting & Emailing	\$ 7,464.43			
390	EFT17396	25/10/2021	LGISWA			\$ 170,896.64		
391	INV 100-146310	30/09/2021	LGISWA	VARIOUS DEPARTMENTS - Workcare Instalment 2 2021/22	\$ 47,217.50			
392	INV 100-146324	30/09/2021	LGISWA	VARIOUS DEPARTMENTS - LGIS Liability 2021/22 Instalment 2	\$ 38,885.00			
393	INV 100-146217	30/09/2021	LGISWA	VARIOUS PROPERTIES - LGIS Property Instalment 2 2021/22	\$ 79,417.89			
394	INV 100-146609	05/10/2021	LGISWA	VARIOUS DEPARTMENTS - 2021-22 Membership Contributions Credit - Instalment 2	\$ 5,376.25			
395	EFT17397	25/10/2021	Narrogin Chamber Of Commerce			\$ 1,150.00	L	
396	INV 00003864	18/10/2021	Narrogin Chamber Of Commerce	MEMBERS - CIVIC FUNCTIONS, REFRESHMENTS & RECEPTIONS - Recognition of Service - G. Ballard, Bartron & Lushey	\$ 1,150.00			
397	EFT17398	25/10/2021	Lr Sims & Co			\$ 240.00	Г	
398	INV IV00000001216	18/10/2021	Lr Sims & Co	COM AMEN - BUILDING (CAPITAL) - CBD ABLUTION UPGRADES - Pumping Out of Portable Toilets for Smith St	\$ 240.00			
399	EFT17399	25/10/2021	The Workwear Group Pty Ltd			\$ 252.88		
400	INV 13537272	04/10/2021	The Workwear Group Pty Ltd	ADMIN - ALLOWANCES - Uniforms (D. Stewart) 2021/22	\$ 12.74			
401	INV 13538291	05/10/2021	The Workwear Group Pty Ltd	ADMIN - ALLOWANCES - Uniform (A. Spurling) 2021/22	\$ 43.40			
402	INV 13539087	05/10/2021	The Workwear Group Pty Ltd	PWO - EMTRS - ALLOWANCES - Uniforms (A. Allinson) 2021/22	\$ 196.74			
403	EFT17400	25/10/2021	Easifleet			\$ 2,227.87		
404	INV 191021	19/10/2021	Easifleet	NOVATED LEASES - Employee Expenses	\$ 2,227.87			
405	EFT17401	25/10/2021	Torre Tasman Evans			\$ 141.48	L	
406	INV 181021	18/10/2021	Torre Tasman Evans	EMTRS STAFF HOUSING RENTAL PROPERTY EXPENSES - Reimbursement of Contract Expenses (Electricity Usage 07/08/2021-07/10/2021)	t \$ 141.48			
407	EFT17402	25/10/2021	Rylan Pty Ltd			\$ 4,843.30		F
408	INV 2335	23/09/2021	Rylan Pty Ltd	CARAVAN PARK - RENEWAL DEVELOPMENT - Install New Kerb (Mountable Kerb & Barrier Kerb)	\$ 4,843.30			
409	EFT17403	25/10/2021	Narrogin Agricultural Society Inc.			\$ 100.00	Г	
410	INV 2174	19/10/2021	Narrogin Agricultural Society Inc.	MEMBERS - CIVIC FUNCTIONS, REFRESHMENTS & RECEPTIONS - Shire President Photography Competition Prize Narrogin Show 2021	\$ 100.00			

	Chq/EFT/DD	Date	Name	Description	Invoice Amount	Payment Total	Туре	Funding
411	EFT17404	25/10/2021	Truck Centre (WA) Pty Ltd			\$ 1,435.25		
412	INV 1652024-000001	12/10/2021	Truck Centre (WA) Pty Ltd	NO2 2009 NISSAN UD TIP TRUCK - Supply of New Front Bearings, Seals, Nuts & Gaskets	\$ 1,435.25			
413	EFT17405	25/10/2021	Autosmart WA Southwest			\$ 231.00		
414	INV 6236-1031	12/10/2021	Autosmart WA Southwest	ROADM - WORKSHOP/DEPOT EXPENSED EQUIPMENT - Rag Bags x6	\$ 231.00			
415	EFT17406	25/10/2021	The White Family Trust T/a Narrogin Valley Stockfeed			\$ 664.34	L	
416	INV NVS69926	06/10/2021	The White Family Trust T/a Narrogin Valley Stockfeed	PARKS & GARDENS MAINTENANCE - Limestone Blocks x37	\$ 664.34			
417	EFT17407	25/10/2021	Instant Weighing Pty Ltd			\$ 1,375.00		
418	INV INV2548	13/10/2021	Instant Weighing Pty Ltd	1EYN610 KOMATSU WA380-6 WHEEL LOADER - Calibrate Loader Scales, Accommodation & Travel	\$ 1,375.00			
419	EFT17408	25/10/2021	Narrogin Fresh			\$ 865.83	L	
420	INV OCT 2021	19/10/2021	Narrogin Fresh	VARIOUS DEPARTMENTS - Narrogin Fresh Account October 2021	\$ 865.83			
421	EFT17409	25/10/2021	Spyker Technologies Pty Ltd T/A Spyker Business Solutions			\$ 2,756.57		
422	INV 2122146	13/10/2021	Spyker Technologies Pty Ltd T/A Spyker Business Solutions	OLOPS - CCTV MAINTENANCE - Public CCTV Maintenance for Year 2 of 3 for RFQ 1920-10	\$ 2,756.57			
423	EFT17410	25/10/2021	ASSA ABLOY Australia Pty Limited			\$ 244.70		
424	INV IN02069142	04/10/2021	ASSA ABLOY Australia Pty Limited	MUSEUM BUILDING MAINTENANCE - M1 Padlock to Suit Master Key System 6437	\$ 188.91			
425	INV IN02076360	14/10/2021	ASSA ABLOY Australia Pty Limited	MUSEUM BUILDING MAINTENANCE - M1 Key to Suit Master Key System 6437	\$ 55.79			
426	PAYROLL 9	25/10/2021	PAYROLL	PAYROLL 9 - PPE 25/10/2021	\$ 169,847.09			
		I	<u>'</u>	EFT Total	\$ 505,549.85			<u>I</u>

	Chq/EFT/DD	Date	Name	Description	Invoice Amount	Payment Total	Туре	Funding
	Direct Debits							
427	DD6923.1	04/10/2021	Keenan & Tania Wenning			\$ 1,386.67	L	
428	INV EMDRS OCTOBER 2021	04/10/2021	Keenan & Tania Wenning	EMDRS STAFF HOUSING RENTAL PROPERTY EXPENSES - Rent October 2021	\$ 1,386.67			ļ
429	DD6925.1	04/10/2021	Elgas			\$ 453.75		
430	INV 0365425851	01/10/2021	Elgas	CARAVAN PARK GENERAL MAINTENANCE/OPERATIONS - Gas Supplied 210.0 KG x2	\$ 151.25			
431	INV 0365425852	01/10/2021	Elgas	NRLC - UTILITY - GAS - 7500.0L x2	\$ 302.50			
432	DD6943.1	11/10/2021	Aware Super			\$ 15,104.96		
433	INV SUPER	11/10/2021	Aware Super	Superannuation contributions	\$ 12,805.07			
434	INV DEDUCTION	11/10/2021	Aware Super	Payroll deductions	\$ 260.00			
435	INV DEDUCTION	11/10/2021	Aware Super	Payroll deductions	\$ 150.00			
436	INV DEDUCTION	11/10/2021	Aware Super	Payroll deductions	\$ 188.95			
437	INV DEDUCTION	11/10/2021	Aware Super	Payroll deductions	\$ 348.99			<u> </u>
438	INV DEDUCTION	11/10/2021	Aware Super	Payroll deductions	\$ 964.03			<u> </u>
439	INV DEDUCTION	11/10/2021	Aware Super	Payroll deductions	\$ 387.92			
440	DD6943.2	11/10/2021	Cbus Super Fund			\$ 305.71		
441	INV SUPER	11/10/2021	Cbus Super Fund	Superannuation contributions	\$ 305.71			
442	DD6943.3	11/10/2021	Spirit Super			\$ 411.79		
443	INV SUPER	11/10/2021	Spirit Super	Superannuation contributions	\$ 308.84			
444	INV DEDUCTION	11/10/2021	Spirit Super	Payroll deductions	\$ 102.95			
445	DD6943.4	11/10/2021	Prime Super			\$ 405.44		
446	INV SUPER	11/10/2021	Prime Super	Superannuation contributions	\$ 405.44			
447	DD6943.5	11/10/2021	Lgia Super			\$ 1,057.83		
448	INV SUPER	11/10/2021	Lgia Super	Superannuation contributions	\$ 554.51			
449	INV DEDUCTION	11/10/2021	Lgia Super	Payroll deductions	\$ 300.00			
450	INV DEDUCTION	11/10/2021	Lgia Super	Payroll deductions	\$ 203.32			

	Chq/EFT/DD	Date	Name	Description	Invoice Amount	Payment Total	Туре	Funding
451	DD6943.6	11/10/2021	Rest Superannuation			\$ 221.68		
452	INV SUPER	11/10/2021	Rest Superannuation	Superannuation contributions	\$ 221.68			
453	DD6943.7	11/10/2021	Essential Super			\$ 204.37		
454	INV SUPER	11/10/2021	Essential Super	Superannuation contributions	\$ 204.37			
455	DD6943.8	11/10/2021	Oasis Superannuation Service			\$ 219.23		
456	INV SUPER	11/10/2021	Oasis Superannuation Service	Superannuation contributions	\$ 219.23			
457	DD6943.9	11/10/2021	Mercer Super Trust			\$ 135.88		
458	INV SUPER	11/10/2021	Mercer Super Trust	Superannuation contributions	\$ 135.88			
459	DD6948.1	12/10/2021	Elgas			\$ 8,208.71		
460	INV 0360835062	07/10/2021	Elgas	NRLC - UTILITY - GAS - Gas Supplied 6,700.0L	\$ 8,208.71			
461	DD6960.1	15/10/2021	Sandwai Pty Ltd			\$ 1,071.40		F
462	INV SEPT21	15/10/2021	Sandwai Pty Ltd	CHSP - Information Systems - Monthly Charges September 2021	\$ 1,071.40			
463	DD6979.1	20/10/2021	Elgas			\$ 6,125.90		
464	INV 0360834571	15/10/2021	Elgas	NRLC - UTILITY - GAS - Gas Supplied 5,000.0L	\$ 6,125.90			
465	DD6984.1	19/10/2021	Telstra			\$ 1,880.74		
466	INV K930501860-8	12/10/2021	Telstra	VARIOUS DEPARTMENTS - Mobile Phone Charges October 2021	\$ 1,880.74			
467	DD6987.1	25/10/2021	Aware Super			\$ 14,581.48		
468	INV SUPER	25/10/2021	Aware Super	Superannuation contributions	\$ 12,414.96			
469	INV DEDUCTION	25/10/2021	Aware Super	Payroll deductions	\$ 260.00			
470	INV DEDUCTION	25/10/2021	Aware Super	Payroll deductions	\$ 150.00			
471	INV DEDUCTION	25/10/2021	Aware Super	Payroll deductions	\$ 184.56			
472	INV DEDUCTION	25/10/2021	Aware Super	Payroll deductions	\$ 347.65			
473	INV DEDUCTION	25/10/2021	Aware Super	Payroll deductions	\$ 836.38			
474	INV DEDUCTION	25/10/2021	Aware Super	Payroll deductions	\$ 387.93			

	Chq/EFT/DD	Date	Name	Description	Invoice Amount	Payment Total	Туре	Funding
475	DD6987.2	25/10/2021	Cbus Super Fund			\$ 285.43		
476	INV SUPER	25/10/2021	Cbus Super Fund	Superannuation contributions	\$ 285.43			
477	DD6987.3	25/10/2021	Spirit Super			\$ 411.79		
478	INV SUPER	25/10/2021	Spirit Super	Superannuation contributions	\$ 308.84			
479	INV DEDUCTION	25/10/2021	Spirit Super	Payroll deductions	\$ 102.95			
480	DD6987.4	25/10/2021	Prime Super			\$ 538.81		
481	INV SUPER	25/10/2021	Prime Super	Superannuation contributions	\$ 538.81			
482	DD6987.5	25/10/2021	Lgia Super			\$ 993.91		
483	INV SUPER	25/10/2021	Lgia Super	Superannuation contributions	\$ 507.74			
484	INV DEDUCTION	25/10/2021	Lgia Super	Payroll deductions	\$ 300.00			
485	INV DEDUCTION	25/10/2021	Lgia Super	Payroll deductions	\$ 186.17			
486	DD6987.6	25/10/2021	Rest Superannuation			\$ 375.82		
487	INV SUPER	25/10/2021	Rest Superannuation	Superannuation contributions	\$ 375.82			
488	DD6987.7	25/10/2021	Essential Super			\$ 204.37		
489	INV SUPER	25/10/2021	Essential Super	Superannuation contributions	\$ 204.37			
490	DD6987.8	25/10/2021	Oasis Superannuation Service			\$ 65.77		
491	INV SUPER	25/10/2021	Oasis Superannuation Service	Superannuation contributions	\$ 65.77			
492	DD6987.9	25/10/2021	Mercer Super Trust			\$ 167.06		
493	INV SUPER	25/10/2021	Mercer Super Trust	Superannuation contributions	\$ 167.06			
494	DD6988.1	26/10/2021	Easifleet			\$ 924.70		
495	INV OCT2021	26/10/2021	Easifleet	FIRE - MOTOR VEHICLE EXPENSES - Lease of Holden Colorado (NGN12398) for Bushfire Risk Planning Co-Ordinator - October 2021	\$ 924.70			
496	DD6994.1	18/10/2021	WA Treasury Corporation	Description and a mining of Ordinator Composition 2021		\$ 5,197.60		
497	INV 121B	18/10/2021	WA Treasury Corporation	Loan No. 121B Interest payment - Repayment of NLC Loan	\$ 5,197.60			
498	DD6943.10	11/10/2021	Colonial First State			\$ 967.05		
499	INV SUPER	11/10/2021	Colonial First State	Superannuation contributions	\$ 967.05			

	Chq/EFT/DD	Date	Name	Description	Invoice Amount	Payment Total	Туре	Funding
500	DD6943.11	11/10/2021	Bt Super For Life			\$ 441.78		
501	INV SUPER	11/10/2021	Bt Super For Life	Superannuation contributions	\$ 338.65			
502	INV DEDUCTION	11/10/2021	Bt Super For Life	Payroll deductions	\$ 103.13			
503	DD6943.12	11/10/2021	Qsuper			\$ 386.97		
504	INV SUPER	11/10/2021	Qsuper	Superannuation contributions	\$ 386.97			
505	DD6943.13	11/10/2021	Care Super			\$ 427.55		
506	INV SUPER	11/10/2021	Care Super	Superannuation contributions	\$ 427.55			
507	DD6943.14	11/10/2021	MyNorth Super			\$ 179.90		
508	INV SUPER	11/10/2021	MyNorth Super	Superannuation contributions	\$ 179.90			
509	DD6943.15	11/10/2021	ANZ Smart Choice Super			\$ 204.37		
510	INV SUPER	11/10/2021	ANZ Smart Choice Super	Superannuation contributions	\$ 204.37			
511	DD6943.16	11/10/2021	Bt Superwrap			\$ 443.01		
512	INV DEDUCTION	11/10/2021	Bt Superwrap	Payroll deductions	\$ 114.93			
513	INV SUPER	11/10/2021	Bt Superwrap	Superannuation contributions	\$ 328.08			
514	DD6943.17	11/10/2021	Host Plus			\$ 188.44		
515	INV SUPER	11/10/2021	Host Plus	Superannuation contributions	\$ 188.44			
516	DD6943.18	11/10/2021	Sunsuper			\$ 575.12		
517	INV DEDUCTION	11/10/2021	Sunsuper	Payroll deductions	\$ 143.78			
518	INV SUPER	11/10/2021	Sunsuper	Superannuation contributions	\$ 431.34			
519	DD6943.19	11/10/2021	Australiansuper			\$ 2,163.61		
520	INV DEDUCTION	11/10/2021	Australiansuper	Payroll deductions	\$ 111.49			
521	INV DEDUCTION	11/10/2021	Australiansuper	Payroll deductions	\$ 637.00			
522	INV SUPER	11/10/2021	Australiansuper	Superannuation contributions	\$ 1,415.12			

	Chq/EFT/DD	Date	Name	Description	Invoice Amount	Payment Total	Туре	Funding
523	DD6943.20	11/10/2021	Hesta Superannuation			\$ 1,127.40		
524	INV DEDUCTION	11/10/2021	Hesta Superannuation	Payroll deductions	\$ 170.00			
525	INV SUPER	11/10/2021	Hesta Superannuation	Superannuation contributions	\$ 957.40			
526	DD6943.21	11/10/2021	Mlc Masterkey			\$ 249.35		
527	INV SUPER	11/10/2021	Mlc Masterkey	Superannuation contributions	\$ 249.35			
528	DD6943.22	11/10/2021	Bt Super For Life			\$ 103.32		
529	INV SUPER	11/10/2021	Bt Super For Life	Superannuation contributions	\$ 103.32			
530	DD6987.10	25/10/2021	Colonial First State			\$ 1,418.87		
531	INV SUPER	25/10/2021	Colonial First State	Superannuation contributions	\$ 1,229.40			
532	INV DEDUCTION	25/10/2021	Colonial First State	Payroll deductions	\$ 189.47			
533	DD6987.11	25/10/2021	Bt Super For Life			\$ 466.00		
534	INV SUPER	25/10/2021	Bt Super For Life	Superannuation contributions	\$ 362.87			
535	INV DEDUCTION	25/10/2021	Bt Super For Life	Payroll deductions	\$ 103.13			
536	DD6987.12	25/10/2021	Qsuper			\$ 386.97		
537	INV SUPER	25/10/2021	Qsuper	Superannuation contributions	\$ 386.97			
538	DD6987.13	25/10/2021	Care Super			\$ 504.76		
539	INV SUPER	25/10/2021	Care Super	Superannuation contributions	\$ 400.14			
540	INV DEDUCTION	25/10/2021	Care Super	Payroll deductions	\$ 104.62			
541	DD6987.14	25/10/2021	MyNorth Super			\$ 179.90		
542	INV SUPER	25/10/2021	MyNorth Super	Superannuation contributions	\$ 179.90			
543	DD6987.15	25/10/2021	ANZ Smart Choice Super			\$ 204.37		
544	INV SUPER	25/10/2021	ANZ Smart Choice Super	Superannuation contributions	\$ 204.37			
545	DD6987.16	25/10/2021	Bt Superwrap			\$ 443.01		
546	INV DEDUCTION	25/10/2021	Bt Superwrap	Payroll deductions	\$ 114.93			
547	INV SUPER	25/10/2021	Bt Superwrap	Superannuation contributions	\$ 328.08			

	Chq/EFT/DD	Date	Name	Description	Invoice Amount	Payment Total	Type	Funding
8	DD6987.17	25/10/2021	Host Plus			\$ 187.80		
49	NV SUPER	25/10/2021	Host Plus	Superannuation contributions	\$ 187.80			
50	DD6987.18	25/10/2021	Sunsuper			\$ 575.12		
51	NV DEDUCTION	25/10/2021	Sunsuper	Payroll deductions	\$ 143.78			
52	NV SUPER	25/10/2021	Sunsuper	Superannuation contributions	\$ 431.34			
53	DD6987.19	25/10/2021	Australiansuper			\$ 2,352.14		
54	NV DEDUCTION	25/10/2021	Australiansuper	Payroll deductions	\$ 111.49			
55	NV DEDUCTION	25/10/2021	Australiansuper	Payroll deductions	\$ 637.00			
56	NV SUPER	25/10/2021	Australiansuper	Superannuation contributions	\$ 1,603.65			
57	DD6987.20	25/10/2021	Hesta Superannuation			\$ 1,309.61		
58	NV DEDUCTION	25/10/2021	Hesta Superannuation	Payroll deductions	\$ 170.00			
59	NV SUPER	25/10/2021	Hesta Superannuation	Superannuation contributions	\$ 1,139.61			
60 T	DD6987.21	25/10/2021	Mic Masterkey			\$ 249.35		
61	NV SUPER	25/10/2021	Mlc Masterkey	Superannuation contributions	\$ 249.35			
62 T	DD6987.22	25/10/2021	Bt Super For Life			\$ 105.82		
33	NV SUPER	25/10/2021	Bt Super For Life	Superannuation contributions	\$ 105.82			
_		•	•	Direct Debit Total	\$ 76,782.39			

Chq/EFT/DD	Date	Name	Description	Invoice Amount	Payment Total	Type	Funding

Credit Card Purchases

	CEO & EMCCS		GENERAL Credit Card Purchases				
564	DD6961.1	25/10/2021	General Credit Card Purchases			\$ 10,764.25	
567	INV DSSEP0121	31/08/2021	General Credit Card Purchases	ADMIN - INFORMATION SYSTEMS - Smartsheet - Annual Renewal	\$ 2,100.00		
570	INV DSSEP1021	23/09/2021	General Credit Card Purchases	MEMBERS - MEMBERS CONFERENCE/ TRAINING EXPENSES - Swan Taxis - Taxi Fare (Elected Members)	\$ 19.06		
573	INV DSSEP1121	23/09/2021	General Credit Card Purchases	MEMBERS - MEMBERS CONFERENCE/ TRAINING EXPENSES - Swan Taxis - Taxi Fare (Elected Members)	\$ 19.05		
576	INV DSSEP1210	21/09/2021	General Credit Card Purchases	MEMBERS - MEMBERS CONFERENCE/ TRAINING EXPENSES - Amano Restaurant - Dinner & Drinks (Councillors, President & CEO)	\$ 1,341.30		
579	INV DSSEP1321	22/09/2021		MEMBERS - MEMBERS CONFERENCE/ TRAINING EXPENSES - The Camfield Bar - Meals & Refreshments (Councillors, President & CEO)	\$ 365.91		
582	INV DSSEP1421	23/09/2021	General Credit Card Purchases	ANIMAL - EXPENSED MINOR ASSET PURCHASES - JB HIFI - iPhone (G Maley)	\$ 934.99		
585	INV DSSEP1521	23/09/2021	General Credit Card Purchases	MEMBERS - MEMBERS CONFERENCE/ TRAINING EXPENSES - Crown Metropool - Accommodation & Breakfast (Councillors, President & CEO)	\$ 600.12		
588	INV DSSEP1621	24/09/2021	General Credit Card Purchases	MEMBERS - CIVIC FUNCTIONS, REFRESHMENTS & RECEPTION - Seek - Seek Advertisement (EA)	\$ 313.50		
591	INV DSSEP1721	24/09/2021		ADMIN - PRINTING & STATIONERY - Justick Notice Board	\$ 250.95		
594	INV DSSEP0221	01/09/2021		ADMIN - TRAINING & DEVELOPMENT - Northam Chamber of Commerce - State Budget Breakfast	\$ 27.46		
597	INV DSSEP0321	01/09/2021	General Credit Card Purchases	ADMIN - ADVERTISING - Seek - Job Advertisement (Governance Officer)	\$ 324.50		
600	INV DSSEP0421	04/09/2021		ADMIN - SUBSCRIPTIONS AND MEMBERSHIPS - IPAA - Individual Membership (D Stewart)	\$ 195.00		
603	INV DSSEP0521	06/09/2021	General Credit Card Purchases	ADMIN - ADVERTISING - Seek - Job Advertisement (Library Services Officer)	\$ 324.50		
606	INV DSSEP0621	14/09/2021		FIRE PREVENTION/ BURNING/ CONTROL - Wholesale SMS - Monthly Charges September 2021	\$ 17.60		
609	INV DSSEP0721	23/09/2021		MEMBERS - MEMBERS CONFERENCE/ TRAINING EXPENSES - Crown Metropool - Accommodation & Breakfast (Councillors, President & CEO)	\$ 3,087.26		
612	INV DSSEP0821	23/09/2021	General Credit Card Purchases	MEMBERS - MEMBERS CONFERENCE/ TRAINING EXPENSES - Crown Metropool - Accommodation & Breakfast (Councillors, President & CEO)	\$ 823.21		
615	INV DSSEP0921	23/09/2021	General Credit Card Purchases	MEMBERS - MEMBERS CONFERENCE/ TRAINING EXPENSES - Swan Taxis - Taxi Fare (Elected Members)	\$ 19.84		

Schedule of Accounts Paid - October 2021

	Chq/EFT/DD	Date	Name	Description	Invoice Amount	Payment Total	Туре	Funding
618	DD7003.1	25/10/2021	General Credit Card Purchases			\$ 924.10		PF
621	INV FLSEPT0121	03/09/2021		NGN847 MITSUBISHI OUTLANDER - Shire of Narrogin - Plate Change NGN847 to 1HIP963	\$ 30.50			
624	INV FLSEPT0221	03/09/2021	General Credit Card Purchases	NGN847 MITSUBISHI OUTLANDER - Shire of Narrogin - New Vehicle License	\$ 389.80			
627	INV FLSEPT0321	06/09/2021	General Credit Card Purchases	INFORMATION SYSTEMS - Gogo Messages - Greeting Messages Admin & Homecare	\$ 151.80			
630	INV FLSEPT0421	27/09/2021	General Credit Card Purchases	CHCP - INFORMATION SYSTEMS - Xero - Monthly Subscription October 2021	\$ 27.00			
633	INV WLSEPT0121	27/09/2021	General Credit Card Purchases	CHCP - TRAINING & DEVELOPMENT - Leading Aged Care Services - Online Course	\$ 275.00			
636	INV FEESSEPT	28/09/2021	General Credit Card Purchases	INVEST - BANK FEES AND CHARGES - NAB - Annual Fee (W Le Bechee Card)	\$ 50.00			
L				Credit Card Total	\$11,688.35		I	
_								
				Trust Total	\$0.00		•	

Chq/EFT/DD	Date	Name	Description	Invoice Amount	Payment Total	Туре	Funding

	ABBREVIATIONS	Cheque Total (Less TD)	\$686.95	0.12%
PF	Partially Funded	Term Deposits (TD)		
I	Insurance	EFT Total*	\$185,448.25	31.18%
F	Funded	Payroll Total*	\$320,101.60	53.83%
L	Local Supplier	Direct Debit Total	\$76,782.39	12.91%
R	Recoverable	Credit Card Total	\$11,688.35	1.97%
		Trust Total	\$0.00	0.00%
			\$594,707.54	100.00%
		Total (Less Term Deposits)	\$594,707.54	
	* Please note Payroll totals	•		
		Local Suppliers	\$175,978.58	29.59%
		Employees	\$320,101.60	53.83%
		Combined Total	\$496,080.18	83.42%

10.3.2 **MONTHLY FINANCIAL REPORTS - OCTOBER 2021**

File Reference	12.8.1
Disclosure of Interest	Neither the Author nor Authorising Officer have any Impartiality, Financial or Proximity Interest that requires disclosure.
Applicant	Nil
Previous Item Numbers	Nil
Date	15 November 2021
Author	Manisha Barthakur – Senior Finance Officer- Strategic
Authorising Officer	Alex Mulenga – Acting Executive Manager Corporate and Community Services
Attachments	•

1. Monthly Financial Report for the period ended 31 October 2021

Summary

In accordance with the Local Government Financial Management Regulations (1996), Regulation 34, the Shire is to prepare a monthly Statement of Financial Activity for notation by Council.

Background

Council is requested to review the October 2021 Monthly Financial Reports.

Consultation

Consultation has been undertaken with the Acting Executive Manager Corporate and Community Services.

Statutory Environment

Local Government (Financial Management) Regulations 1996, Regulation 34 applies.

Policy Implications

Nil

Financial Implications

All expenditure has been approved via adoption of the 2021/22 Annual Budget or resulting from a Council resolution.

Strategic Implications

Shire of Narrogin Strategic Community Plan 2017-2027							
Objective	4. Civic Leadership Objective (Continually enhance the Shire's organisational capacity to service the needs of a growing community)						
Outcome:	4.1 An efficient and effective organisation						

Comment/Conclusion

The October 2021 Monthly Financial Report is presented for review.

Voting Requirements

Simple Majority.

OFFICERS' RECOMMENDATION

That, with respect to the Monthly Financial Reports for October 2021, Council note the Reports as presented.

MONTHLY FINANCIAL REPORT





FOR THE PERIOD ENDED 31 OCTOBER 2021

LOCAL GOVERNMENT ACT 1995 LOCAL GOVERNMENT (FINANCIAL MANAGEMENT) REGULATIONS 1996

TABLE OF CONTENTS

Monthly Summary Information	2 - 3
Statement of Financial Activity	4
Significant Accounting Policies	5
Adjusted Net Current Assets	6
Material Variances	7
Receivables	8
Capital Acquisitions	9-12
Cash Backed Reserves	13

STATEMENT OF FINANCIAL ACTIVITY FOR THE PERIOD ENDED 31 OCTOBER 2021

	Ref Note	Adopted Annual Budget	Amended Annual Budget	YTD Budget (a)	YTD Actual (b)	Var. \$ (b)-(a)	Var. % (b)-(a)/(a)	Var.
		\$	\$	\$	\$	\$	%	
Opening Funding Surplus(Deficit)		2,394,166		2,394,166	1,981,854	(412,312)	(21%)	•
Revenue from operating activities								
General Purpose Funding - Rates		5,117,093	5,117,093	5,117,093	5,117,093	0	0%	
General Purpose Funding - Other		1,406,907	1,406,907	337,602	448,235	110,633	33%	
Governance		5,060	5,060	1,856	10	(1,846)	(99%)	
Law, Order and Public Safety		353,275	353,275	162,017	93,191	(68,826)	(42%)	\blacksquare
Health		19,950	19,950	6,650	5,289	(1,361)	(20%)	
Education and Welfare		2,034,744	2,034,745	866,484	948,472	81,988	9%	
Housing		8,364	8,363	2,747	1,252	(1,495)	(54%)	
Community Amenities		1,133,155	1,133,155	830,102	953,743	123,641	15%	
Recreation and Culture		66,916	66,916	5,223	20,410	15,187	290.8%	
Transport		284,138	284,138	79,750	195,746	115,996	145%	
Economic Services		365,849	365,849	121,916	115,183	(6,734)	(6%)	
Other Property and Services		161,900	161,900	67,700	57,592	(10,108)	(0)	
Evnanditura from aparating activities		10,957,350	10,957,351	7,599,140	7,956,216	357,077	4%	
Expenditure from operating activities General Purpose Funding		(222.402)	(222,402)	(100.070)	(04.272)	14 707	1.40/	
General Purpose Funding Governance		(322,483)	(322,483)	(109,070)	(94,273)	14,797	14% 20%	
Law, Order and Public Safety		(696,879)	(696,879)	(227,887)	(181,320)	46,567	1%	
•		(969,586)	(969,585)	(355,834)	(351,154)	4,680	16%	
Health Education and Welfare		(303,363)	(303,363)	(107,757)	(90,744)	17,013	(19%)	-
		(1,571,410)	(1,571,411)	(554,182)	(660,899)	(106,717)		•
Housing Community Amenities		(35,823)	(35,823)	(10,287)	(8,517)	1,770	17% 20%	•
•		(1,540,165)	(1,540,165)	(531,640)	(427,104)	104,536		
Recreation and Culture		(3,213,503)	(3,213,503)	(1,147,299)	(965,510)	181,790	16% 13%	
Transport Economic Services		(3,869,121) (832,006)	(3,869,121)	(1,303,730)	(1,130,897)	172,833 43,345	15%	
			(832,006)	(290,078)	(246,733)		(19%)	
Other Property and Services	_	(148,508) (13,502,847)	(148,508) (13,502,847)	(165,746) (4,803,511)	(196,783) (4,353,934)	(31,037) 449,577	(19%)	•
Operating activities excluded from budget						•		
Add back Depreciation		3,274,599	3,274,599	1,091,533	977,213	(114,321)	(10%)	\blacksquare
Adjust (Profit)/Loss on Asset Disposal	12	108,822	108,822	49,207	0	(49,207)	(100%)	\blacksquare
Adjust Employee Benefits Provision (Non-Current)		180	180	0	0	0		
Adjust Deferred Pensioner Rates (Non-Current)		0	0	0	0	0		
Movement in Leave Reserve (Added Back)		0	0	0	16	16	100%	
Adjust Rounding		0	0	0	0	0		
Amount attributable to operating activity	ties	3,232,270	3,232,270	6,330,535	6,561,365	643,142		
Investing Activities								
Non-Operating Grants, Subsidies and Contributions		1,731,740	3,337,571	359,332	255,040	(104,292)	(29%)	_
Land and Buildings	11	(2,526,000)	(2,526,000)	(685,000)	(185,733)	499,267	73%	À
Plant and Equipment	11	(1,402,000)	(2,394,100)	(325,556)	(55,020)	270,535	83%	
Furniture and Equipment	11	(68,000)	(68,000)	(3,667)	0	3,667	100%	_
Infrastructure Assets - Roads	11	(2,056,540)	(2,056,540)	0	(142,058)	(142,058)	100%	
Infrastructure Assets - Footpaths	11	(58,000)	(58,000)	0	0	0	100%	
Infrastructure Assets - Road Drainage	11	(30,000)	(30,000)	0	0	0	100%	
Infrastructure Assets - Parks and Gardens	11	(225,000)	(225,000)	(22,222)	0	22,222	100%	
Infrastructure Assets - Aerodromes	11	(99,554)	(99,554)	(5,000)	0	5,000	100%	
Infrastructure Assets - Other	11	(732,650)	(758,381)	(91,009)	(43,675)	47,333	52%	
Infrastructure Assets- Bridges	12	0		0	0	,	- **-	
Proceeds from Disposal of Assets	12	407,000		0	32,727	32,727	(8181718%)	
Proceeds from Sale of Investments		0		0	0	32,727	100%	
Amount attributable to investing activit	ties	(5,059,004)	(5,059,004)	(773,121)	(280,777)	525,071		. –
Financing Activities								
Financing Activities	40	500.000	500.000	_	•	(0)	4000/	
Proceeds from New Debentures	13	500,000		(10.035)	(40,027)	(0)	100%	
Repayment of Debentures	13	(206,412)	(206,412)	(18,836)	(18,837)	(1)	(0%)	
Transfer from Reserves Transfer to Reserves	10	4,170,391	4,170,391	0	(170)	(0)	(100%)	
Amount attributable to financing activit	ties	(2,637,245) 1,826,734	(2,637,245) 1,826,734	(18,836)	(179)	(179) (180)	(100%)	•
· ·	_							
Closing Funding Surplus(Deficit)	3	0	0	5,538,579	6,261,572 0	1,168,033		

KEY INFORMATION

▼ Indicates a variance between Year to Date (YTD) Budget and YTD Actual data as per the adopted materiality threshold. Refer to Note 2 for an explanation of the reasons for the variance.
The material variance adopted by Council for the current year is \$15,000 or 10% whichever is the greater.

This statement is to be read in conjunction with the accompanying Financial Statements and notes.

EXPLANATION OF MATERIAL VARIANCES

The material variance thresholds are adopted annually by Council as an indicator of whether the actual expenditure or revenue varies from the year to date The material variance adopted by Council for the current year is an Actual Variance exceeding 10% and a value greater than \$15,000.

Reporting Program	Var. \$	Var. %	Var.	Timing/ Permanent	Explanation of Variance
Revenue from operating activities	\$	%			
General Purpose Funding - Other	110,633	33%	^	Timing	Variance due to timing of receipt of Financial Assistance Grant for first quarter.
Law, Order and Public Safety	(68,826)	(42%)	\blacksquare	Timing	Timing of Receipt of \$132k fire grant; only \$63k received so far.
Community Amenities	123,641	15%	^	Timing	Variance due to timing of commercial collection charges, tipping charges (sanitation-other) of 124k.
Recreation and Culture	15,187	291%	A	Timing	Variance due to timing income of utility reimbursements from recreation areas of \$8k; library donations & contribution of \$5k and lease income of \$2k.
Transport	115,996	145%	A	Timing	Variance due to receipt of Direct Road Grant (operational) of 154k from MRWA earlier than envisaged in budget.
Expenditure from operating activities					
Governance	46,567	20%	A	Timing	Variance due to audit fees and other consulting fees not being billed yet.
Health	17,013	16%		Timing	Timing of health inspection and admin costs.
Education and Welfare	(106,717)	(19%)	•	Timing	Variance due to spendings in homecare salaries(aged care packages); \$10k client purchases(accomodation related materials) also \$30k from early insurance payments (motor vehicles, workers comp)
Community Amenities	104,536	20%	^	Timing	Variance due to timing of expenditure related to waste management of \$50k (such as tip maintenance, collection/disposal, great southern watse fees etc); also around \$50k less spending in town planning, landcare community projects, and other maintenance areas such as public toilets.
Recreation and Culture	181,790	16%	A	Timing	Variance due to timing of NRLC utility expense of \$20k; public hall and civic centre of \$5k; \$80k variance in public areas/parks and gardens & maintenance expense
Transport	172,833	13%	A	Timing	Variance due to timing of maintenance expenses on roads, footpaths, streets, bridges; variance of \$81k in depreciation, \$10k in traffic and sign control expenses.
Economic Services	43,345	15%	A	Timing	Variance mainly due to timing of expenses related to building control and maintenance of \$43k
Investing Activities					
Non-operating Grants, Subsidies and Contributions	(104,292)	(29%)	•	Timing	Variance due to timing of MRWA Maintenance grant received earlier than budgeted.
Capital Acquisitions	563,909	50%	A	Timing	Various capital expenditure (eg Railway Station project) progressing slower than expected and road plant purchases have been affected by
Financing Activities					global shortages.

KEY INFORMATION

- ▲▼ Indicates a variance between Year to Date (YTD) Budget and YTD Actual data as per the adopted materiality threshold.
- ▲ Favourable variance
- ▼ Unfavourable variance

This statement is to be read in conjunction with the accompanying Financial Statements and notes.

MONTHLY FINANCIAL REPORT FOR THE PERIOD ENDED 31 OCTOBER 2021

PREPARATION TIMING AND REVIEW

Date prepared: All known transactions up to reporting period.

Prepared by: Manager Corporate Services

Reviewed by: Executive Manager Corporate & Community Services

BASIS OF PREPARATION

REPORT PURPOSE

This report is prepared to meet the requirements of *Local Government (Financial Management) Regulations 1996*, *Regulation 34*. Note: The statements and accompanying notes are prepared based on all transactions recorded at the time of preparation and may vary due to transactions being processed for the reporting period after the date of preparation.

BASIS OF ACCOUNTING

This statement comprises a special purpose financial report which has been prepared in accordance with Australian Accounting Standards (as they apply to local governments and not-for-profit entities and to the extent they are not in-consistent with the *Local Government Act 1995* and accompanying regulations), Australian Accounting Interpretations, other authoritative pronouncements of the Australian Accounting Standards Board, the *Local Government Act 1995* and accompanying regulations. Accounting policies which have been adopted in the preparation of this financial report have been consistently applied unless stated otherwise.

Except for cash flow and rate setting information, the report has been prepared on the accrual basis and is based on historical costs, modified, where applicable, by the measurement at fair value of selected non-current assets, financial assets and liabilities.

THE LOCAL GOVERNMENT REPORTING ENTITY

All Funds through which the Council controls resources to carry on its functions have been included in this statement. In the process of reporting on the local government as a single unit, all transactions and balances between those funds (for example, loans and transfers between Funds) have been eliminated.

SIGNIFICANT ACCOUNTING POLICIES

GOODS AND SERVICES TAX

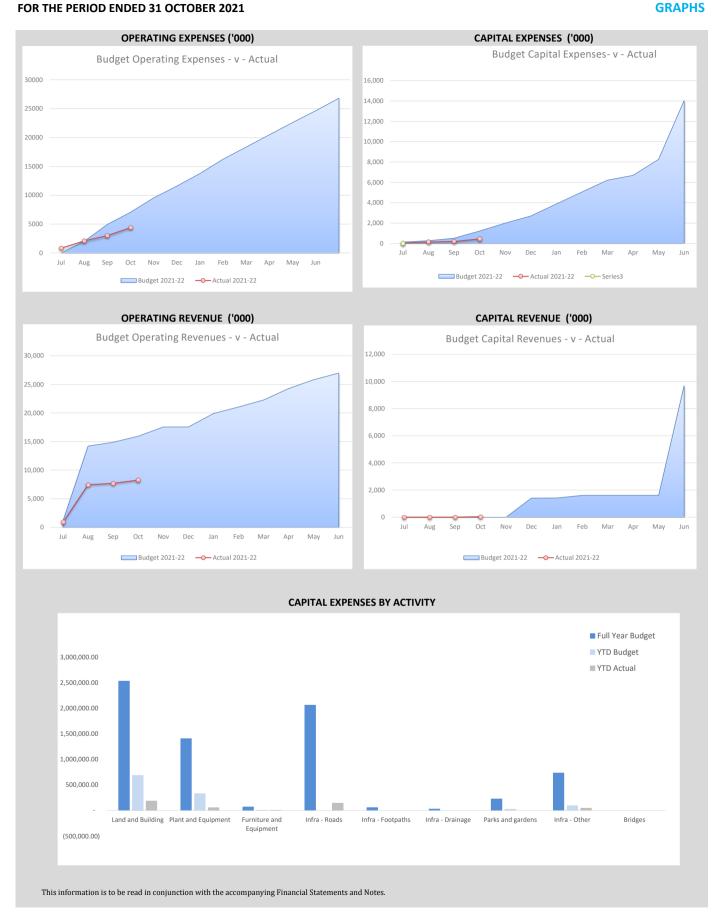
Revenues, expenses and assets are recognised net of the amount of GST, except where the amount of GST incurred is not recoverable from the Australian Taxation Office (ATO). Receivables and payables are stated inclusive of GST receivable or payable. The net amount of GST recoverable from, or payable to, the ATO is included with receivables or payables in the statement of financial position. Cash flows are presented on a gross basis. The GST components of cash flows arising from investing or financing activities which are recoverable from, or payable to, the ATO are presented as operating cash flows.

CRITICAL ACCOUNTING ESTIMATES

The preparation of a financial report in conformity with Australian Accounting Standards requires management to make judgements, estimates and assumptions that effect the application of policies and reported amounts of assets and liabilities, income and expenses. The estimates and associated assumptions are based on historical experience and various other factors that are believed to be reasonable under the circumstances; the results of which form the basis of making the judgements about carrying values of assets and liabilities that are not readily apparent from other sources. Actual results may differ from these estimates.

ROUNDING OFF FIGURES

All figures shown in this statement are rounded to the nearest dollar.



NET CURRENT ASSETS

NOTES TO THE STATEMENT OF FINANCIAL ACTIVITY FOR THE PERIOD ENDED 31 OCTOBER 2021

SIGNIFICANT ACCOUNTING POLICIES

CURRENT AND NON-CURRENT CLASSIFICATION

In the determination of whether an asset or liability is current or non-current, consideration is given to the time when each asset or liability is expected to be settled. The asset or liability is classified as current if it is expected to be settled within the next 12 months, being the Council's operational cycle. In the case of liabilities where Council does not have the unconditional right to defer settlement beyond 12 months, such as vested long service leave, the liability is classified as current even if not expected to be settled within the next 12 months. Inventories held for trading are classified as current even if not expected to be realised in the next 12 months except for land held for resale where it is held as non current based on Council's intentions to release for sale.

EMPLOYEE BENEFITS

The provisions for employee benefits relates to amounts expected to be paid for long service leave, annual leave, wages and salaries and are calculated as follows:

(i) Wages, Salaries, Annual Leave and Long Service Leave (Short-term Benefits)

The provision for employees' benefits to wages, salaries, annual leave and long service leave expected to be settled within 12 months represents the amount the City has a present obligation to pay resulting from employees services provided to balance date. The provision has been calculated at nominal amounts based on remuneration rates the City expects to pay and includes related on-costs. (ii) Annual Leave and Long Service Leave (Long-term Benefits)

The liability for long service leave is recognised in the provision for employee benefits and measured as the present value of expected future payments to be made in respect of services provided by employees up to the reporting date using the project unit credit method.

Consideration is given to expected future wage and salary levels, experience of employee departures and periods of service. Expected future payments are discounted using market yields at the reporting date on national government bonds with terms to maturity and currency that match as closely as possible, the estimated future cash outflows. Where the City does not have the unconditional right to defer settlement beyond 12 months, the liability is recognised as a current liability.

PROVISIONS

Provisions are recognised when: The council has a present legal or constructive obligation as a result of past events; it is more likely than not that an outflow of resources will be required to settle the obligation; and the amount has been reliably estimated. Provisions are not recognised for future operating losses. Where there are a number of similar obligations, the likelihood that an outflow will be required in settlement is determined by considering the class of obligations as a whole. A provision is recognised even if the likelihood of an outflow with respect to any one of item included in the same class of obligations may be small.

INVENTORIES

Inventories are measured at the lower of cost and net realisable value. Net realisable value is the estimated selling price in the ordinary course of business less the estimated costs of completion and the estimated costs necessary to make the sale.

NOTES TO THE STATEMENT OF FINANCIAL ACTIVITY FOR THE PERIOD ENDED 31 OCTOBER 2021

OPERATING ACTIVITIES RECEIVABLES

36%

Total

225,049

2,020 114,362 (75,000) **266,431.05**

\$ 81,028

Rates Receivable	30 Jun 21	31 Oct 21	Receivables - General	Curre	ent	30 Days	60	Days	90+ Days
	\$	\$		\$		\$	\$		\$
Opening Arrears Previous Years	495,899	476,999	Receivables - General		77,862	59,	935	6,224	81,0
Levied this year	3,175,827	5,120,538	Percentage		35%		27%	3%	3
Movement in Excess Rates	0	0							
Domestic Refuse Collection Charges	476,713	493,439							
Domestic Services (Additional)	3,164	3,744							
Commercial Collection Charge	0	45,171	Balance per Trial Balanc	e					
Commercial Collection Charge (Additional)	43,178	45,850	Rates Pensioner Rebate	Claims					
Total Rates and Rubbish (YTD)	5,452,101	5,708,742	GST Input						
Less Collections to date	(5,471,001)	(4,101,755)	Provision For Doubtful D	ebts					
Net Rates Collectable	476,999	2,083,986	Total Receivables Gene	ral Outs	standin	g			
% Collected	90.24%	71.85%	Amounts shown above	include	GST (w	here app	licable)		
Pensioner Deferred Rates		(180,497)							
Pensioner Deferred ESL		(8,464)							
Total Rates and Rubbish, ESL, Excess Rates		1,895,026							

KEY INFORMATION

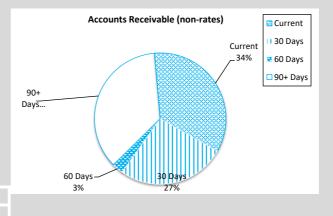
Trade and other receivables include amounts due from ratepayers for unpaid rates and service charges and other amounts due from third parties for goods sold and services performed in the ordinary course of business.



Collected	Rates Due
72%	\$1,895,026

SIGNIFICANT ACCOUNTING POLICIES

Trade and other receivables include amounts due from ratepayers for unpaid rates and service charges and other amounts due from third parties for goods sold and services performed in the ordinary course of business. Receivables expected to be collected within 12 months of the end of the reporting period are classified as current assets. All other receivables are classified as non-current assets. Collectability of trade and other receivables is reviewed on an ongoing basis. Debts that are known to be uncollectible are written off when identified. An allowance for doubtful debts is raised when there is objective evidence that they will not be collectible.





NOTES TO THE STATEMENT OF FINANCIAL ACTIVITY FOR THE PERIOD ENDED 31 OCTOBER 2021

OPERATING ACTIVITIES ADJUSTED NET CURRENT ASSETS

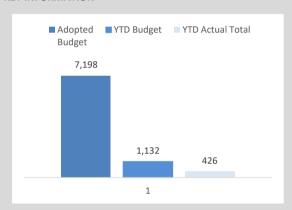
	Last Years Closing	This Time Last Year	Year to Date Actual
Adjusted Net Current Assets	30 Jun 2021	31 Oct 2020	31 Oct 2021
urrent Assets	\$	\$	\$
ash Unrestricted	2,657,173	5,694,245	5,048,308
ash Restricted - Reserves	4,960,977	4,083,830	4,961,324
ash Restricted - Bonds/Deposits	30,003	23,404	29,465
eceivables - Rates and Rubbish, ESL, Excess Rates	288,039	1,661,427	1,895,026
eceivables - Other	96,492	130,064	207,254
nventories	9,960	17,676	30,690
	8,042,643	11,610,646	12,172,067
ess: Current Liabilities			
ayables	(677,323)	(438,846)	(557,498)
oan Liability	(197,212)	(160,284)	(178,375)
rovisions	(783,461)	(711,328)	(749,986)
	(1,657,996)	(1,310,458)	(1,485,859)
let Current Asset Position	6,384,647	10,300,187	10,686,208
ess: Cash Restricted dd Back: Component of Leave Liability not	(4,960,977)	(4,083,830)	(4,961,324)
Required to be funded	360,972	360,583	361,003
dd Back: Current Loan Liability	197,212	160,284	178,375
djustment for Trust Transactions Within Muni	0	(7,469)	(2,690)
et Current Funding Position	1,981,854	6,729,755	6,261,572
IGNIFICANT ACCOUNTING POLICIES	KEY INFORMATION		
lease see page 5 for information on significant accounting polices	The amount of the a	djusted net curren	t assets at the end
elating to Net Current Assets.	of the period represe	ents the actual sur	plus (or deficit if
	the figure is a negati	ve) as presented o	n the Rate Setting
ADJUSTED NET CURRENT ASSETS	Statement.		
2020-21 \$'000	Ye	ar YTD Actua	al
9	Sı	ırplus(Deficit	:)
8 7		\$6.26 M	
6 - 5 -		70.20 141	
4 —	Thi	Time Last Yo	nor
		rplus(Deficit	
2	31	ii pius(Delitii	7
1 0		\$6.73 M	

Capital Acquisitions	Adopted Budget	Current Budget	YTD Budget	YTD Actual Total	YTD Budget Variance
	\$	\$	\$	\$	\$
Land and Buildings	2,526,000	2,526,000	685,000	185,733	499,267
Plant & Equipment	1,402,000	2,394,100	325,556	55,020	270,535
Furniture & Equipment	68,000	68,000	3,667	(0)	3,667
Roads	2,056,540	2,056,540	0	142,058	(142,058)
Footpaths	58,000	58,000	0	0	0
Road Drainage	30,000	30,000	0	0	0
Infrastructure- Bridges	0	588,000	0	0	0
Other Infrastructure	732,650	758,381	91,009	43,675	47,333
Parks and Gardens	225,000	225,000	22,222	0	22,222
Aerodromes	99,554	99,554	5,000	0	0
Capital Expenditure Totals	7,197,744	8,803,575	1,132,453	426,486	700,967

SIGNIFICANT ACCOUNTING POLICIES

All assets are initially recognised at cost. Cost is determined as the fair value of the assets given as consideration plus costs incidental to the acquisition. For assets acquired at no cost or for nominal consideration, cost is determined as fair value at the date of acquisition. The cost of non-current assets constructed by the local government includes the cost of all materials used in the construction, direct labour on the project and an appropriate proportion of variable and fixed overhead. Certain asset classes may be revalued on a regular basis such that the carrying values are not materially different from fair value. Assets carried at fair value are to be revalued with sufficient regularity to ensure the carrying amount does not differ materially from that determined using fair value at reporting date.

KEY INFORMATION



Acquisitions	Current Annual Budget	Current Budget	YTD Actual	% Spent
	\$7.2 M	\$8.8 M	\$.43 M	5%

To be read in conjunction with Strategic Projects Tracker

% of Completion

Level of completion indicator, please see table at the end of this note for further detail.

		Account Number	JOB	Adopted Budget	Current Budget	YTD Budget	YTD Actual	YTD Variance Under(Over)
	Capital Expenditure			\$	\$	\$	\$	\$
	Land and Buildings							
0.00	Hacc-Jessie house	4080360	BC052	900,000	900,000	0	0	0
0.00	Staff Housing	4090150	BC100	500,000	500,000	166,667	0	166,667
	Smith St Public toilets(Coles Carpark)	4100850	BC132	0	0	0	151	(151)
0.00	Town Hall (Federal St) Building Capital	4110160	BC156	30,000	30,000	10,000	0	10,000
0.00	Town Hall (Federal St) Fire Panel replacement	4110160	BC155	25,000	25,000	8,333	0	8,333
0.90	Town Hall Parapet Wall concrete Capping	4110160	BC180	20,000	20,000	20,000	18,000	2,000
0.00	NRLC Building Cap-Architectural Planning Study Concept Plan	4110260	BC165	20,000	20,000	0	0	0
0.79	Heritage- Laptop Upgrade for heritage Court House Museum	4110650	PE061	2,000	2,000	667	1,587	(920)
0.01	ANZAC war memorial repair & restoration	4110660	BC203	50,000	50,000	16,667	600	16,067
0.00	Fitout of Railway Station Building	4110660	BC207	50,000	50,000	16,667	0	16,667
0.00	Museum Restoration as per conservation Report	4110660	BC201	60,000	60,000	10,000	0	10,000
0.39	COM AMEN - Building (Capital) - CBD Ablution Upgrades	4100850	BC267	110,000	110,000	73,333	42,494	30,839
0.00	NRLC Building Capital 2018-19	4110260	BC161	40,000	40,000	0	0	0
0.00	Library - Stage 2	4110560	IO080B	20,000	20,000	0	0	0
0.24	Railway Station Resortation COVID recovery project	4110660	BC202	389,000	389,000	259,333	94,834	164,500
0.09	Caravan Park- Renewal Development including reseal	4130260	BC237	310,000	310,000	103,333	27,953	75,380
	No. 1 and Fr. 1 and 1			2,526,000	2,526,000	685,000	185,733	499,267
0.00	Plant and Equipment	4050355	D4050	2	004 000		•	•
0.00	Acquisition of Incident Control Vehicle	4050255	PA950	0	881,900	0	0	0
0.00	Acquisition of General Rescue Utility	4050255	PA951	0	110,200	0	0	0
0.00	CHCP- new Mitshubishi Outlander P10	4080455	PA010B	38,000	38,000	38,000	0	38,000
0.00	CHCP- new Toyota Camry P15	4080455	PA015B	28,000	28,000	28,000	0	28,000
0.00	CHCP- new fleet vehicle	4080455	PA071A	25,000	25,000	25,000	0	25,000
0.00	NGN219 CATS Vehicle 2021	4080750	PA014H PA002L	25,000	25,000	25,000	0	25,000
0.00	NGN00 EMDRS Vehicle 2021(1)	4100655		55,000	55,000	18,333	0	18,333
0.00 0.00	NRLC-Manual Pool Vacuum	4110255	PE071 PE072	5,000	5,000	5,000	0	5,000
	NRLC-Capital Emergency Reparis eg - Pool Filters-YMCA	4110255		96,000	96,000	10,667	0	10,667
0.00	NRLC-Capital Emergency Reparis eg - Pool Liner-YMCA	4110255	PE073	80,000	80,000	8,889	0	8,889
0.00 0.00	NRLC-Capital Emergency Reparis eg - Boiler-YMCA	4110255	PE074 PA700L	75,000	75,000	8,333	0	8,333
	ONO EMTRS Vehicle 2021 (1)	4120350	PA700L PA8517	55,000	55,000	0	0	0
0.00 0.00	Multi Tyre Roller (p8517)	4120350 4120350	PA8215	170,000	170,000 350,000	0	0	0
0.00	Flocon (p8215) Roadsealing - Trade old Flocon and purchase new Toro Lawn Mower (p59)	4120350	PA059A	350,000 35,000	35,000	0	0	0
0.00		4120350	PA021B			11.667	0	•
0.00	Leading Hand Parks 4*4 vehicle (p21)	4120350	PA021B PA967H	35,000	35,000 55,000	11,667	F2 970	11,667
	MO Vehicle (p967)	4120350		55,000		55,000	53,879	1,121
0.00 0.00	Construction Foreman 4x4 Vehicle (p8164) Maintenance Foreman 4x4 Vehicle (p26)	4120350	PA8164B PA026C	45,000	45,000 45,000	15,000	0	15,000 15,000
	" '			45,000		15,000	0	,
0.00 0.00	Parks Utility (p17)	4120350 4130350	PA017B PA006C	30,000	30,000 30,000	10,000	0	10,000 10,000
0.00	Building Surveyor Vehicle (p6)		PA001K	30,000	,	10,000	0	,
0.00	CEO Vehicle (p1) ONgn Emccs Vehicle 2019(2)	4140585 4140585	PA001K PA005K	70,000 55,000	70,000 55,000	23,333 18,333	0	23,333 18,333
0.00	OIARII FILICES AGUICIG SOTA(S)	4140363	ACUUA	55,000	55,000	10,333	U	10,333
1.00	NGN 0 MLC Vehicle 2018	4140655	PA004D	0	0	0	0	0

% of Completion

Level of completion indicator, please see table at the end of this note for further detail.

		Account Number	JOB	Adopted Budget	Current Budget	YTD Budget	YTD Actual	YTD Variance Under(Over)
				1,402,000	2,394,100	325,556	55,020	270,535
	Furniture and Equipment							
1.00	Governance Furniture & Equipment Replacements	4040250	FE028	0	0	0	(0)	C
	Admin Building CCTV	4040250	FE035	11,000	11,000	3,667	0	3,667
0.00	Altus HR system	4140580	FE101	57,000	57,000	0	0	0
				68,000	68,000	3,667	(0)	3,667
	Infrastructure - Roads							
0.00	Wandering Road - Stabilise Defects	4120165	IR332	92,996	92,996	0	0	C
0.00	Leak St - New Seal over gravel	4120165	IR108	22,574	22,574	0	0	0
0.00	Chipper St -New Seal over gravel	4120165	IR106	21,410	21,410	0	0	0
0.00	Quigley st- New Seal over gravel	4120165	IR088	22,950	22,950	0	0	0
0.00	Narrogin Valley Rd - New Seal over gravel	4120165	IR212	139,916	139,916	0	0	0
0.06	Chomley Rd - Gravel re sheet	4120165	IR213	75,658	75,658	0	4,380	(4,380)
0.00	Spriggs Rd -Gravel re sheet	4120165	IR258	99,498	99,498	0	0	0
0.00	Cannell Rd - Gravel re sheet	4120165	IR336	161,230	161,230	0	0	0
0.29	Booth St - Gravel re sheet	4120165	IR065	25,060	25,060	0	7,320	(7,320)
0.00	Marrumucking Rd - Gravel re sheet	4120165	IR261	100,648	100,648	0	0	0
0.00	Congelin Narrogin Rd	4120166	R2R202	30,395	30,395	0	0	0
0.00	Florence Ave	4120166	R2R110	4,245	4,245	0	0	0
0.00	Goldsmith St	4120166	R2R053	3,520	3,520	0	0	0
0.00	Lavator St	4120166	R2R283	60,245	60,245	0	0	0
0.00	Normans Lake Siding Rd Renewal (R2R)	4120166	R2R255	65,125	65,125	0	0	0
0.00	Narrogin-Harrismith Road - Renewal (Local) (R2R)	4120166	R2R331	44,720	44,720	0	0	0
0.00	Ried Rd Renewal (R2R)	4120166	R2R333	48,845	48,845	0	0	0
0.00	Sagar St	4120166	R2R086	4,195	4,195	0	0	0
0.00	Scadden St	4120166	R2R070	21,355	21,355	0	0	0
0.00	Tarwonga Rd	4120166	R2R204	35,845	35,845	0	0	0
0.00	Tuhoy St	4120166	R2R127	2,355	2,355	0	0	0
0.00	Wald St	4120166	R2R113	3,255	3,255	0	0	0
0.00	Earl St	4120166	R2R002B	51,000	51,000	0	0	0
	Wagin-Wickepin Road - Renewal (Rural) (RRG)	4120167	RRG207	550,899	550,899	0	130,153	(130,153)
	Narrogin Harrismith - Stabilise defects	4120167	RRG331	236,601	236,601	0	0	0
0.00	Tarwonga Road Black Spot	4120167	RBS204	132,000	132,000	0	0	0
				2,056,540	2,056,540	0	142,058	(142,058)
	Infrastructure - Footpaths							
	Ensign St Footpath	4120175	IF003	50,000	50,000	0	0	0
	Concrete Paths For Wilbur Park	4120175	IF053	8,000	8,000	0	0	C
				58,000	58,000	0	0	O
	Infrastructure - Drainage							
0.00	Drainage Easement Falcon St	4120180	ID000	30,000	30,000	0	0	0
				30,000	30,000	0	0	0

% of Completion

Level of completion indicator, please see table at the end of this note for further detail.

		Account Number	JOB	Adopted Budget	Current Budget	YTD Budget	YTD Actual	YTD Variance Under(Over)
				Duaget	budget	Duuget	Actual	Onder(Over)
				30,000	30,000	0	0	0
	Infrastructure - Bridges			_				_
	Tarwonga Rd Bridge 4551	4120181	IB204	0	192,000	0	0	0
0.00	Whinbin Rock Rd Bridge 3125	4120181	IB205	0	396,000	0	0	0
				0	588,000	0	0	0
	Infrastructure - Other							
0.80	TWIS Dams	4100350	10078	51,500	51,500	17,167	41,131	(23,965)
0.02	Cemetery Upgrade	4100860	10026	138,960	138,960	0	2,490	(2,490)
	LED Lighting Upper Great Southern Hockey Association	4110265	IO164	330,000	330,000	36,667	0	36,667
	May St Stormwater Catchment Dam	4110365	IO180	169,190	169,190	0	0	0
	Public Arts projects identified by Townscape committee	4110860	IO113	25,000	25,000	2,778	0	2,778
0.00	Projects NEXIS (Capital)	4100860	10150	8,000	8,000	5,333	0	5,333
0.00	Acquisition of Fast Fill Trailer	4050155	PA952	0	7,000	7,000	0	7,000
0.00	Narrogin Central BFB 120,000L Water Tank	4050165	IO134	0	8,919	8,919	0	8,919
0.00	Nomans Lake BFB 110,000L Water Tank	4050165	IO135	0	9,812	9,812	0	9,812
0.00	Water Pump For Depot Tanks - 3 Phase/ 3inch Transfer Pump	4120466	PE081	10,000	10,000	3,333	0	3,333
1.00	Caravan Park Resealing, Line Marking	4130265	10081	0	0	0	0	0
				732,650	758,381	91,009	43,675	47,333
	Infrastructure - Parks & Gardens							
0.00	Electric BBQ For Highbury near Tennis Courts	4110360	10124	10,000	10,000	0	0	0
0.00	Parks Naming Project	4110360	10128	15,000	15,000	0	0	0
0.00	Walk Cycle & Mountain Bike Trails Projects	4110360	10129	200,000	200,000	22,222	0	22,222
				225,000	225,000	22,222	0	22,222
	Infrastructure - Aerodromes							
	RADS Grant Narrogin Airport Patient Transfer Apron	4120460	BC220	69,554	69,554	0	0	0
	Narrogin airport-Patient transfer facility	4120460	BC221	30,000	30,000	5,000	0	5,000
			-	99,554	99,554	5,000		3,444
	Grand Total			7,197,744	8,803,575	1,132,453	426,486	700,967

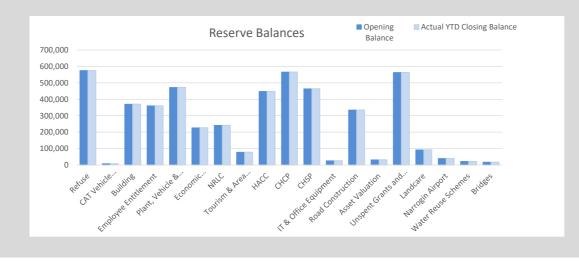
NOTES TO THE STATEMENT OF FINANCIAL ACTIVITY FOR THE PERIOD ENDED 31 OCTOBER 2021

OPERATING ACTIVITIES CASH AND INVESTMENTS

Cash Backed Reserve

Reserve Name	Opening Balance	Current Budget Interest Earned	Actual Interest Earned	Current Budget Transfers In (+)	Actual Transfers In (+)	Current Budget Transfers Out (-)	Actual Transfers Out (-)	Current Budget Closing Balance	Actual YTD Closing Balance
	\$	\$	\$	\$	\$	\$	\$	\$	\$
Refuse	575,351	280	41	38,737		23,848	0	590,520	575,392
CAT Vehicle Replacement	8,492	0	0	8,000	0	10,000	0	6,492	8,492
Building	370,750	180	41	0	0	196,000	0	174,930	370,791
Employee Entitlement	360,581	180	31	0	0	0	0	360,761	360,612
Plant, Vehicle & Equipment	472,420	230	34	425,000	0	677,000	0	220,650	472,453
Economic Development	227,022	110	19	0	0	200,000	0	27,132	227,041
NRLC	241,743	120	24	100,120	0	251,000	0	90,983	241,767
Tourism & Area Promotion	78,521	30	6	0	0	0	0	78,551	78,527
HACC	448,109	134	41	0	0	448,243	0	896,486	448,150
CHCP	566,113	280	18	759,634	0	994,907	0	331,120	566,131
CHSP	464,195	230	27	1,223,070	0	873,384	0	814,111	464,222
IT & Office Equipment	26,311	10	6	0	0	20,000	0	6,321	26,318
Road Construction	335,003	160	29	0	0	0	0	335,163	335,032
Asset Valuation	31,844	10	2	0	0	0	0	31,854	31,846
Unspent Grants and Contributions	563,029	280	16	0	0	376,435	0	186,874	563,045
Landcare	92,363	40	8	0	0	25,000	0	67,403	92,372
Narrogin Airport	40,171	20	0	15,000	2	0	0	55,191	40,173
Water Reuse Schemes	22,145	0	0	17,500	0	35,000	0	4,645	22,145
Bridges	17,500	10	0	48,000	0	39,574	0	25,936	17,500
	4,941,663	2,304	345	2,635,061	2	4,170,391	0	4,305,123	4,942,010

KEY INFORMATION



NOTES TO THE STATEMENT OF FINANCIAL ACTIVITY FOR THE PERIOD ENDED 31 OCTOBER 2021

BUDGET AMENDMENTS

Amendments to original budget since budget adoption. Surplus/(Deficit)

	GL / Job				Non Cash	Increase in	Decrease in	Amended Budget Running
Date	Number	Description	Council Resolution	Classification	Adjustment	Available Cash		Balance
22/09/2021	PA950	Acquisition of Incident Control Vehicle	0921.006	Capital Expenditure			(881,900)	(881,900)
22/09/2021	PA951	Acquisition of General Rescue Utility	0921.006	Capital Expenditure			(110,200)	(992,100)
22/09/2021	3050202	ESL - SES Capital Grant GEN	0921.006	Capital Income		992,100		0
22/09/2021	PA952	Acquisition of Fast Fill Trailer	0921.006	Capital Expenditure			(7,000)	(7,000)
22/09/2021	10134	Narrogin Central BFB 120,000L Water Tank	0921.006	Capital Expenditure			(8,919)	(15,919)
22/09/2021	10135	Nomans Lake BFB 110,000L Water Tank	0921.006	Capital Expenditure			(9,812)	(25,731)
22/09/2021	5050152	FIRE - Grants GEN	0921.006	Capital Income		25,731		0
22/09/2021	IB205	Whinbin Rock Rd Bridge 3125	0921.006	Capital Expenditure			(192,000)	(192,000)
22/09/2021	IB204	Tarwonga Rd Bridge 4551	0921.006	Capital Expenditure			(396,000)	(588,000)
22/09/2021	3120112	ROADC - Other Grants - Roads/Streets GEN	0921.006	Capital Income		588,000		0

Shire of Narrogin

Strategic Projects 2021/22

For the Period Ended 31 October 2021

Project Progress	
Complete	
On Track	
Off Track	
In Trouble	

				1/07/2021	31/10/2021						
Item #	Account Number	GL / Job	Project Description	2020/21 Current Budget	Total Committed Expenditure	Responsible Officer	1st Quarter Jul- Sep	2nd Quarter Oct - Dec	3rd Quarter Jan - Mar	4th Quarter Apr - Jul	Comment
			Governance								
			Members of Council								
1	4040250	FE035	Admin Building CCTV	11,000	_	Frank Ludovico					On Track - Started (Project Commenced)
-	4040230	1 2033	Admin Building CCTV	11,000		Trank Eddovico					on mack started (moject commenced)
			Law, Order, Public Safety								
	4050255	PA950	Acquisition of Incident Control Vehicle	881,900	_	Azhar Awang					Not Started, On Track
	4050255	PA951	Acquisition of General Rescue Utility	110,200	-	Azhar Awang					Not Started, On Track
	4050255	PA952	Acquisition of Fast Fill Trailer	7,000	-	Azhar Awang					
	4050165	10134	Narrogin Central BFB 120,000L Water Tank	8,919	9,434	Azhar Awang					Purchase order raised
	4050165	IO135	Nomans Lake BFB 110,000L Water Tank	9,812	8,186	Azhar Awang					Purchase order raised
			Education & Welfare								
			Home and Community Care (HACC)								
3	4080360	BC052	Relocation of Home & Community Care	900,000	29,355	Frank Ludovico					On Track
			Commonwealth Home Care Packages (CHCP)								
4	4080455	PA010B	Trade NGN847 Mitsubishi Outlander (P10)	38,000	13,305	Frank Ludovico					Purchase Order issued August 2021
5	4080455	PA015B	Replacement for Caddy NGN1155 (P15)	28,000	3,350	Frank Ludovico					Purchase Order issued August 2021
6	4050355	PA014H	NGN219 CATS Vehicle 2021	25,000	26,081	Frank Ludovico					Off track - Purchase Order issued October 2021
/	4080455	PA071A	Purchase new Fleet vehicle (CHCP)	25,000	21,759	Frank Ludovico					Purchase Order issued August 2021
			Harrison						+		
l _		50400	Housing								
/	4090150	BC100	Staff Housing Building (Capital)	500,000	-	Dale Stewart					On Track
			Community Amonities								
			Community Amerities								
8	4100850	BC267	Other Community Amenities Smith Street Ablution Upgrade	110,000	101,937	Azhar Awang					Construction commenced - On Track as per schedule
9	4100850	10078	TWIS Dams	51,500	41,131	Torre Evans					Completed (Payment may not be made)
	4100330	10076	Cemetery	31,300	41,131	Torre Evalis					completed (i dyment may not be made)
1	4100860	10026	Cemetery Upgrade	138,960	2,715	Torre Evans					Started - On Track
			, spg		, -						
			Recreation & Culture								
			Public Halls, Civic Centres								
13	4110160	BC155	Town Hall Fire Panel Replacement	25,000	20,696	Azhar Awang					Purchase Order to be issued - On Track
14	4110160		Parapet Wall Concrete Capping Town Hall	20,000	18,000	Azhar Awang					Completed
15	4110160	BC150	Town Hall Stage Rigging	30,000	-	Azhar Awang					On Track
			Narrogin Regional Leisure Centre								
16	4110260	BC165	Architectural Planning Study Concept Plan NRLC	20,000	-	Azhar Awang					Not Started
17	4110260	BC161	NRLC Building Capital 2018-19	40,000	-	Azhar Awang					Seeking quotes
18	4110255		Manual Pool Vacuum	5,000	-	Azhar Awang					With YMCA Management
19	4110255		Capital Emergency Reparis eg - Pool Filters-YMCA	96,000	-	Azhar Awang					Not Started - only when required
20 21	4110255 4110255	PE073 PE074	Capital Emergency Reparis eg - Pool Liner-YMCA Capital Emergency Reparis eg - Boiler-YMCA	80,000 75,000	-	Azhar Awang Azhar Awang					
22	4110255	IO164	LED Lighting Upper Great Southern Hockey Association	330,000	-	Azhar Awang Azhar Awang					Not Started
~~	4110703	10104	Other Recreation & Sport	330,000	-	Aziiai Awaiig					not started
1	4110360	10124	Electric BBQ For Highbury near Tennis Courts	10,000	7,970	Torre Evans					Purchase Order issued, arriving December
2	4110360		Parks Naming Project	15,000	-	Torre Evans					Not Started
3	4110360		Walk Cycle & Mountain Bike Trails Projects	200,000	-	Azhar Awang					Funds received, MLC to action plan (Not Started)
3	4110365		May St Stormwater Catchment Dam	169,190	-	Torre Evans					Deeds signed, RFQ December

1/07/2021 31/10/2021

				1/07/2021	31/10/2021							
Item #	Account Number	GL / Job	Project Description	2020/21 Current Budget	Total Committed Expenditure	Responsible Officer		1st Quarter Jul- Sep	2nd Quarter Oct - Dec	3rd Quarter Jan - Mar	4th Quarter Apr - Jul	Comment
			Libraries		Expenditure							
27	4110560	10080B	Library Expansion Project Planning	20,000	-	Frank Ludovico						Seeking an Architect - On Track
			Heritage	,								
1	4110660	BC203	ANZAC War memorial repair & restoration	50,000	600	Azhar Awang						Structural report received - RFQ to commence
2	4110650	PE061	Heritage - Laptop Upgrade for Heritage Court House Museum	2,000	1,587	Azhar Awang						On Track
3	4110660	BC207	Fitout of Railway Station Building	50,000	-	Dale Stewart						
4	4110660	BC201	Museum Restoration as per conservation Report	60,000	-	Azhar Awang						Structural report received - RFQ to commence
5	4110600	BC202	Railway Station Restoration Covid Recovery Project	389,000	203,204	Dale Stewart						
			Other Culture									
1	4110860	IO150	Projects Nexis	8,000	-	Azhar Awang						On Track
2	4110860	IO113	Public Art Projects identified by Townscape Committee	25,000	-	Torre Evans						Not started, not identified
			Transport									
			Road to Recovery Funded Road Works- All Re-Seals									
1	4120166	R2R202	Congelin Narrogin Rd- SLK 8.1 - 7.1	30,395	36,560	Torre Evans						Not Started, On Track
2	4120166	R2R110	Florence Ave- SLK 0 - 0.18	4,245	7,696	Torre Evans						Not Started, On Track
3	4120166	R2R053	Goldsmith St- SLK 0 - 0.12	3,520	7,337	Torre Evans						Not Started, On Track
4	4120166	R2R283	Lavator St- SLK 0 - 2.44	60,245	14,213	Torre Evans			1			Not Started, On Track
5	4120166	R2R331	Narrogin Harrismith Rd- SLK 21.2 - 19.7	44,720	60,861	Torre Evans						Not Started, On Track
6	4120166	R2R255	Nomans Lake Siding- SLK 0 - 6.12	65,125	68,229	Torre Evans						Not Started, On Track
7	4120166	R2R333	Ried Rd- SLK 0 - 3.99	48,845	54,128	Torre Evans						Not Started, On Track
8	4120166		Sagar St- SLK 0.1 - 0.84	4,195	7,673	Torre Evans						Not Started, On Track
9	4120166	R2R070	Scadden St- SLK 0 - 0.54	21,355	16,076	Torre Evans						Not Started, On Track
47	4120166	R2R204	Tarwonga Rd- SLK 0.04 - 1.04	35,845	40,476	Torre Evans						Not Started, On Track
48	4120166	R2R127	Tuohy St- SLK 0 - 0.1	2,355 3,255	6,764	Torre Evans						Not Started, On Track
49 50	4120166 4120166	R2R113 R2R002B	Wald St- SLK 0 - 0 Earl St	51,000	7,207	Torre Evans Torre Evans						Not Started, On Track Not Started, On Track
30	4120100	NZNUUZB		31,000	-	TOTTE EVAILS						Not Started, Oil Hack
1	4120167	RRG207	Regional Road Group Works Wagin-Wickepin Road - Renewal (Rural) (RRG)	550,899	393,370	Torre Evans						Started - On Track
2	4120167	RRG331	Narrogin-Harrismith Road - Renewal (Local) (RRG)	236,601	72,684	Torre Evans						Not Started, On Track
2	4120107		Black Spot programme	230,001	72,004	TOTTE EVAILS						Not Started, On Hack
1	4120168	RBS204	Tarwonga Rd (2021/22)	132,000	-	Torre Evans						Not Started, On Track
_	4120100		Muni Funded Roadworks	132,000		TOTTE EVALIS						Not Started, On Mack
1	4120165		Wandering Road - Stabilise Defects (Renewal)	92,996	34,350	Torre Evans						Not Started, On Track
2	4120165	IR108	Leak St - New Seal over gravel (upgrade)	22,574	-	Torre Evans						Not Started, On Track
3	4120165		Chipper St -New Seal over gravel	21,410	-	Torre Evans						Not Started, On Track
4	4120166		Quigley st- New Seal over gravel (Upgrade)	22,950	14,314	Torre Evans						Not Started, On Track
5	4120166		Narrogin Valley Road - Renewal (Rural)	139,916	49,464	Torre Evans						Not Started, On Track
6	4120166	IR213	Chomley Road - Renewal (Rural)	75,658	4,380	Torre Evans						Not Started, On Track
7	4120166	IR258	Spriggs Rd -Gravel re sheet (Renewal)	99,498	-	Torre Evans						Not Started, On Track
8	4120166	IR336	Cannell Road - Renewal (Rural)	161,230	-	Torre Evans						Not Started, On Track
9	4120166	IR065	Booth St - Gravel re sheet (Renewal)	25,060	7,320	Torre Evans						Not Started, On Track
10	4120166	IR261	Marrumucking Rd - Gravel re sheet (Renewal)	100,648	-	Torre Evans						Not Started, On Track
i			Other Transport Capital Projects							ļ	ļ	
1	4120155	PE081	Water Pump For Depot Tanks - 3 Phase/ 3inch Transfer Pump	10,000	-	Torre Evans						Started - On Track
			<u>Drainage Construction</u>						-		1	
1	4120180	ID000	Drainage Easement Falcon St	30,000	-	Azhar Awang/Torre						Draft Agreement Prepared
í			Footwath Comptwestion			Evans			1		-	
4	4420475	15000	Footpath Construction	50.000		Ta 5						Net Charted On Treels
1	4120175	IF003	Ensign St Footpath Construction	50,000	-	Torre Evans			 			Not Started, On Track
2	4120175	IF053	Concrete Paths For Wilbur Park	8,000	-	Torre Evans			-			Not Started, On Track
	4120101	10204	Infrastructure Bridges Tanuanga Pd Bridge 4551	102.000		Torro Fuero			+			Not Started On Track
	4120181 4120181	IB204 IB205	Tarwonga Rd Bridge 4551 Whinbin Rock Rd Bridge 3125	192,000 396,000	-	Torre Evans Torre Evans			1	 		Not Started, On Track Not Started, On Track
	4120181		Plant Replacement Purchases	390,000	-	TOTTE EVAILS			+	 		INOL STATEU, OIT TIACK
1	4120350		Multi Tyre Roller (p8517)	170,000	183,849	Torre Evans				-		Purchase Order issued, delivery not yet
2	4120350	PA8317 PA8215	Flocon (p8215) Roadsealing - Trade old Flocon and purchase new	350,000	349,881	Torre Evans						Purchase Order issued Purchase Order issued
3	4120350		Jet Patcher (p8218)- Straight disposal	330,000	549,661	Torre Evans						Not Started
4	4120350		NGN677 Toro Mower 2018 (WORKS) (PE041)	35,000	37,300	Torre Evans			 			Completed
5	4120350		CEO Vehicle (p1)	70,000	59,062	Torre Evans						Purchase Order issued, delivery in December
, ,	1120000	17.0011	1929 15 (192)	1 ,0,000	33,002	TOTAL EVUID	1			!		- a.

					1/07/2021	31/10/2021						
1		Account Number	GL / Job	Project Description	2020/21 Current Budget	Total Committed Expenditure	Responsible Officer	1st Quarter Jul- Sep	2nd Quarter Oct - Dec	3rd Quarter Jan - Mar	4th Quarter Apr - Jul	Comment
	6	4120350	PA021B	Leading Hand Parks 4*4 vehicle (p21)	35,000	34,654	Torre Evans					Purchase Order issued, no delivery
	7	4120350	PA002L	NGN00 EMDRS Vehicle 2021(1)	55,000	45,292	Torre Evans					Purchase Order issued, no delivery
	8	4120350	PA700L	ONO EMTRS Vehicle 2021 (1)	55,000	-	Torre Evans					Purchase Order issued
	9	4120350	PA006C	Purchase Building Surveyor vehicle (P6)	30,000	22,291	Torre Evans					Purchase Order issued
	10	4120350	PA967H	MO Vehicle (p967)	55,000	53,879	Torre Evans					Completed
	11	4120350	PA8164B	Construction Foreman 4x4 Vehicle (p8164)	45,000	45,590	Torre Evans					Purchase Order issued, no delivery
	12	4120350	PA026C	Maintenance Foreman 4x4 Vehicle (P26)	45,000	46,668	Torre Evans					Purchase Order issued, no delivery
	13	4120350	PA017B	Parks Utility (P17)	30,000	26,045	Torre Evans					Purchase Order issued, no delivery
	87	4120350	PA005K	0NGN EMCCS Vehicle 2021(1)	55,000	45,496	Torre Evans					Purchase Order issued, no delivery
				<u>Aerodromes</u>								
	1	4120460	BC220	Aerodrome Building (Capital)	69,554	-	Torre Evans					Not Started
	2	4120460	BC221	Narrogin airport-Patient transfer facility	30,000	-	Torre Evans					St John Ambulance (on hold for)
				Economic Services Tourism & Area Promotion								
	1	4130260	BC237	Caravan Park - Renewal Development	310,000	79,718	Torre Evans					Started, On Track
	1	4140580	FE101	Other Property & Services Administration Overheads Purchase of Altus HR system	57,000	56.489	Frank Ludovico					Purchase Order issued for Installation in March 2022
	1	4140380	LE 101	Purchase of Artus fix system	57,000	56,489	FIANK LUCOVICO					Purchase Order Issued for Installation in March 2022

Value of Original Budget of Completed Projects: \$161,500
Value of Actuals of Completed Projects: \$150,311
\$ Under / (Over) of Completed Projects: \$11,190
Actual v's Budget of Completed Projects %: 93.07%

Total projects: 87
Total complete: 4
% complete: 5%

10.4 OFFICE OF THE CHIEF EXECUTIVE OFFICER

10.4.1 ELECTED MEMBER TRAINING AND CONTINUING PROFESSIONAL DEVELOPMENT

File Reference	13.5.4							
Disclosure of Interest	The Author has no Impartiality, Financial or Proximity Interests that require disclosure							
Applicant	Shire of Narrogin							
Previous Item Numbers Nil								
Date	15 November 2021							
Author	Dale Stewart – Chief Executive Officer							
Authorising Officer Dale Stewart – Chief Executive Officer								
Attachments 1. Policy 1.8 Elected Members – Conference, Training, Travel and out of pocket Expenses								

Summary

This report recommends that Council review and retain the existing Policy relating to Continuing Professional Development; and reaffirm the preferred service provider for Elected Member Training.

Background

The Local Government Legislation Amendment Act 1995 received the Governor's assent on 5 July 2019. Section 5.128 of the Act requires Councils to adopt a policy in relation to the continuing professional development of Elected Members with a requirement for a Policy to be published on the local government's website.

The Department of Local Government, Sport and Cultural Industries (DLGSC) have subsequently advised that all Council Members will need to complete the Council Member Essentials training course, within 12 months of being elected. The course has been developed to provide Council Members with the skills and knowledge to perform their roles as leaders in their district.

Comment

All Council Members will have to complete the Council Member Essentials course unless, in the previous five years, they have passed the Diploma of Local Government 52756WA (Elected Member) or the course titled LGASS00002 Elected Member Skill Set.

The Council Member Essentials course comprises of the following five units:

- Understanding Local Government (1/2 day) eLearning;
- Serving on Council (1/2 day) eLearning;
- Meeting Procedures (2 days) eLearning;
- Conflicts of interest (1 day) eLearning; and
- Understanding financial reports and budgets (1 day) eLearning.

Courses are provided by the Western Australian Local Government Association (WALGA).

Options	Delivery of training	Individual cost per person
Option 1	3 x individual face-to-face (at WALGA offices) plus 2 eLearning	\$2,240
Option 2	5 x individual eLearning (all 4 courses conducted online)	\$975
Option 3	5 x individual eLearning (all 4 courses conducted online) (unlimited) Sat Band 3	\$5,000 per local government pa

The Shire of Narrogin's Annual Budget includes allowance for the costs associated with Elected Member training, which could be face-to-face or completed online. Council Officers will liaise with Elected Members to arrange mutually convenient training opportunities. The training is valid for five years.

The Officer has recommended that the policy refer to eLearning being the Council's preference, given that this represents a cost saving to the Shire. However, the policy also acknowledges that there may be Elected Members who prefer to receive training face-to-face and/or opportunities to attend training which is being delivered in the region. Individual training requirements can be discussed with the Shire President or Chief Executive Officer.

Should an Elected Member have completed any of the units of training previously, the Elected Member will be required to undertake the on-line assessment component only of the training which will then be auto marked and a Certificate of Achievement automatically issued.

The Administration has recommended WALGA as the Shire's preferred facilitator for the Council Member Essentials training.

Consultation

Officers have consulted with the Department of Local Government, Sport and Cultural Industries (DLGSC) and WALGA.

Statutory Environment

Pursuant to section 5.128 of the Local Government Act 1995 (the Act), all Councils are required to adopt a policy in relation to the continuing professional development of Elected Members, with a requirement that an up-to-date version of the policy be available on the Shire's website and the policy complying with any prescribed policy, if any. There is no current prescribed policy, nor any proposed by the Department, at this time.

Section 5.128 (5) requires a local government to review the policy after each ordinary election.

In addition, section 5.127 of the Act, requires the Shire to report on the training completed by Elected Members each financial year, and that report is to be published on the Shire's website within 1 month after the end of the financial year.

Policy Implications

The current policy with respect to continuing professional development and training is contained in Attachment 1.

Elected Members attendance at Conferences is dealt with separately in accordance with Policies:

- 1.8 Elected Members Conference, Training, Travel and out of pocket Expenses; and
- 8.13 Training, Study and Education.

The current section of the Policy under the heading Procedures states:

"Considerations for approval of the training or professional development activity include:

- The costs of attendance including registration, travel and accommodation, if required;
- The Budget provisions allowed and the uncommitted or unspent funds remaining:
- Any justification provided by the applicant when the training is submitted for approval;
- The benefits to the Shire of the person attending;
- Identified skills gaps of elected members both individually and has a collective;
- Alignment to the Shire's Strategic Objectives; and
- The number of Shire representatives already approved to attend.

Consideration of attendance at training or professional development courses, other than the online Council Member Essentials, which are deemed to be approved, are to be assessed as follows:

- Events for the Shire President must be approved by the Deputy Shire President, in conjunction with the CEO; and
- Events for Councillors must be approved by either the Council or the Shire President, in conjunction with the CEO."

Given that the Chief Executive Officer is aware of at least two Elected Members who have expressed an interest in undertaking the Diploma in Local Government (Elected Member), it is proposed that the paragraph reads as follows:

"Consideration of attendance at training or professional development courses, other than the online Council Member Essentials, or Diploma in Local Government (Elected Member), (payment in arrears on successful completion of each unit), which are both deemed to be approved, are to be assessed as follows:"

Financial Implications

Cost associated with training are allocated in the Members of Council section of the Budget.

Costs associated with accommodation, meals and travel expenses should be taken into consideration for any face-to-face training.

Strategic Implications

Objective	4.	Civic Leadership Objective (Continually enhance the Shire's organisational capacity to service the needs of a growing community)
Outcome:	4.1	An efficient and effective organisation
Strategy:	4.1.1	Continually improve operational efficiencies and provide effective services
Strategy:	4.1.2	Continue to enhance communication and transparency

Voting Requirements

Absolute Majority

OFFICERS' RECOMMENDATION

That with respect to the Continuing Professional Development of Elected Members, pursuant to section 5.128 of the Local Government Act 1995, Council amend Policy 1.8 'Elected Members – Conference, Training, Travel and out of pocket Expenses', as detailed in Attachment 1 such that this paragraph:

"Consideration of attendance at training or professional development courses, other than the online Council Member Essentials, which are deemed to be approved, are to be assessed as follows:"

Is replaced with the following paragraph:

"Consideration of attendance at training or professional development courses, other than the online Council Member Essentials, or Diploma in Local Government (Elected Member), (payment in arrears on successful completion of each unit), which are both deemed to be approved, are to be assessed as follows:"

1.8 Elected Members – Conference, Training, Travel and out of pocket Expenses

Statutory context Local Government Act 1995

Local Government (Administration) Regulations 1996 -

r.30 - Meeting attendance fees

Corporate context Policy 8.13 – Training, Study and Education

History Adopted 26 April 2017

Amended 24 July 2019 Last reviewed 7 June 2021

Policy Statement

 The Shire will meet all reasonable expenses of members incurred whilst attending authorised conferences, seminars and training courses and during other absences from the district on any business authorised by Council or the Chief Executive Officer.

2. Such expenses may include -

- accommodation,
- meals.
- refreshments,
- travel,
- other appropriate out-of-pocket expenses subject to budget allocations.
- 3. Eligible conferences, training, meetings etc

Elected members are to be paid travel costs for the use of private vehicles at the rates determined by the Salaries and Allowance Tribunal Determination each year for any travel to and from Council whilst attending any of the following, as provided by the Regulations r.30 –

- a) Council meetings (ordinary and special)
- b) Meetings of Council appointed committees
- c) Annual and Special Meetings of Electors
- d) Officially called Civic Receptions
- e) Visits by Ministers of the Crown
- f) Council authorised meetings with Government agencies
- g) Other Council called meetings of Councillors and staff
- h) Meetings where the elected member is representing the Shire of Narrogin.

4. Accommodation

Expenses automatically met by Council are limited to accommodation in single/twin or double room, registration fees, meals associated with registration, parking and breakfasts for elected members only.

5. Travel

Unless otherwise authorised by Council, travel expenses will only be paid where -

- a) the elected member is the appointed delegate to the organisation,
- b) to an appointed deputy delegate, where the delegate in unable to attend, and the deputy is performing functions consistent with the principles of section 5.11A(3) and (4) of the Act.

6. Other expenses

Unless otherwise authorised by Council or the Chief Executive Officer, meals, non-alcoholic refreshments, parking, taxi or other out of pocket expenses will be reimbursed to –

- a) persons authorised to attend by Council,
- b) delegate appointed by Council to the meeting or organisation,
- c) deputy delegate appointed by Council, only where attending in the place of the appointed delegate.

7. Accompanying person

Only at the WALGA Annual Convention, or similar event where the elected member's partner is reasonably expected to attend, will the reasonable additional costs incurred by a partner accompanying an elected member at that event, such as breakfasts, attending the official conference dinner, official sundowners, or Shire President or CEO convened dinners, be met by the Shire. All other partner costs, such as lunches, partner tours or evening meals not convened with the Shire President or CEO will be met or reimbursed by the elected member or employee.

- End of Policy

\mathbf{r}	്	+4	25

11.	ELECTED MEMBERS' MOTIONS OF WHICH PREVIOUS NOTICE HAS BEEN GIVEN
	Nil

12. NEW BUSINESS OF AN URGENT NATURE APPROVED BY THE PERSON PRESIDING OR BY DECISION OF THE MEETING

13. CLOSURE OF MEETING

There being no further business to discuss, the Presiding Member declared the meeting closed at ____ pm and pursuant to resolution 1020.012 of 27 October 2020, reminded Councillors of the next Ordinary Meeting of the Council, scheduled for 7.00 pm on Wednesday 15 December 2021, at this same venue.





89 Earl Street, Narrogin
Correspondence to:
PO Box 1145, Narrogin WA 6312
T (08) 9890 0900
E enquiries@narrogin.wa.gov.au
W www.narrogin.wa.gov.au