

AGENDA ORDINARY COUNCIL MEETING

24 MAY 2016

COMMENCING AT 7:30 PM

COUNCIL CHAMBERS THE TOWN OF NARROGIN 89 EARL STREET NARROGIN WA 6312

Meaning of and CAUTION concerning Council's "In Principle" support:

When Council uses this expression it means that: (a) Council is generally in favour of the proposal BUT is not yet willing to give its consent; and (b) Importantly, Council reserves the right to (and may well) either decide against the proposal or to formally support it but with restrictive conditions or modifications.

Therefore, whilst you can take some comfort from Council's "support" you are clearly at risk if you act upon it before Council makes its actual (and binding) decision and communicates that to you in writing.

Disclaimer:

"Warning - Verbal Information & Advice: Given the inherent unreliability and uncertainty that surrounds verbal communication, the Town strongly recommends that, if a matter is of importance to you, then you should NOT act upon or otherwise rely upon any VERBAL information or advice you receive from the Town unless it is first confirmed in writing."

ORDINARY COUNCIL MEETING AGENDA 24 MAY 2016

1. OFFICIAL OPENING/ANNOUNCEMENT OF VISITORS

| 2. | RECORD OF ATTENDANCE/APOLOGIES/APPROVED LEAVE OF ABSENCE |
|----|--|
| 3. | DECLARATION OF INTEREST BY ELECTED MEMBERS AND COUNCIL EMPLOYEES IN MATTERS INCLUDED IN THE MEETING AGENDA |
| 4. | RESPONSE TO PREVIOUS PUBLIC QUESTIONS TAKEN ON NOTICE |
| 5. | PUBLIC QUESTION TIME |
| 6. | APPLICATIONS FOR LEAVE OF ABSENCE |
| 7. | CONFIRMATION OF MINUTES OF PREVIOUS MEETINGS |
| | OFFICER'S RECOMMENDATION |
| | That Council: |
| | Accept the minutes of the Ordinary Council Meeting held 10 May 2016 and be confirmed as an accurate record of proceedings. |
| 8. | ANNOUNCEMENTS BY THE PERSON PRESIDING WITHOUT DISCUSSION |
| 9. | PETITIONS/DEPUTATIONS/PRESENTATIONS/SUBMISSIONS |

10. MATTERS WHICH REQUIRE DECISIONS

| 10.1 | DEVELOP | MENT AND TECHNICAL SERVICES | 4 |
|------|----------|--|------|
| | 10.1.054 | PROPOSED SITE FOR RELOCATION OF JESSIE HOUSE LOT 1721 (RESERVE 49048) HALE ROAD, NARROGIN | |
| | 10.1.055 | PROPOSED TRANSFER STATION – LOT 1633 (RESERV 8410) WHITE ROAD, NARROGIN | |
| | 10.1.056 | PROPOSED LANEWAY CLOSURE – LOT 425 (No.13) FELSPAR STREET NARROGIN | 18 |
| 10.2 | CORPORA | ATE AND COMMUNITY SERVICES | 21 |
| | 10.2.057 | LIST OF ACCOUNTS FOR ENDORSEMENT – APRIL 201 | 6 21 |
| | 10.2.058 | MONTHLY FINANCIAL REPORTS – APRIL 2016 | 30 |
| | 10.2.059 | WRITE OFF OUTSTANDING DEBTS | 66 |
| | 10.2.060 | TENDER FOR THE SALE OF LOTS 106,107,108 FAIRWA | |
| | 10.2.061 | MERGER – FIREBREAKS & FIRE HAZARD REDUCTION NOTICE | 71 |
| | 10.2.062 | MERGER – COMMITTEE MEMBERS AND EXTERNAL REPRESENTATIVES | 77 |
| | 10.2.063 | MERGER – FIRE CONTROL BURNING PERIODS | 83 |

10.1 DEVELOPMENT AND TECHNICAL SERVICES

10.1.054 PROPOSED SITE FOR RELOCATION OF JESSIE HOUSE – LOT 1721 (RESERVE 49048) HALE ROAD, NARROGIN

File Reference: A226650

Disclosure of Interest: Nil

Applicant: Town of Narrogin

Previous Item Nos: Nil

Date: 17 May 2016

Author: Azhar Awang, Executive Manager Development & Regulatory

Services

Attachments

Site Assessments

Proposed Site

Summary

Council is requested to consider the proposed site for the relocation of Jessie House from its current location.

Background

Jessie House is currently located at Lot 1561 (No 20) Clayton Road, Narrogin which is between the Hockey pitch and the Narrogin Leisure Centre. Jessie House is used for the purpose of Narrogin Homecare which provides services such as Home and Community Care for the Community of the Town of Narrogin and a Dementia Secure Centre Based day care facility.

Given its current location within the precinct of the Narrogin Regional Leisure Centre and the inability to expand, it is recommended that Jessie House be relocated to another site.

A working group of the Administration staff was formed comprising of the Chief Executive Officer, Director Corporate and Community Services, Manager of Home and Community Care, Building Surveyor and the Executive Manager Development & Regulatory Services for the purpose of identifying a suitable site for the relocation of Jessie House.

Three (3) sites were nominated which included:

- Lot 264 Park Street (behind the Council Administration Building);
- Lot 123 Earl Street; and
- Site next to the Community Garden at the corner of Herald and Hale Streets, Reserve 49048 (Lot 1721).

Attachment 1 is the method that was used to identify the most suitable site based on zoning and purpose of the reserve, minimum site area required (4000m2), proximity to community services, topography and availability to services (power, electricity and water).

It was agreed by the working group that the area next to the community garden would be the preferred site based on the site requirements and the needs of the community care residents/clients wanting to be close to nature and the environment.

Comment

Zoning

The preferred site for the Jessie House site is currently zoned "Recreation" under the Town of Narrogin *Town Planning Scheme No 2*. A scheme amendment will be required to rezone the area required to "Community Purpose – Home and Community Care". It is also noted that the land is vested to the Town of Narrogin for the purpose of Recreation and this will need to be amended to change the purpose to "Community Purpose – Home and Community Care".

A request will be required to be made to the Department of Lands for the change of purpose. It is also recommended that the Department of Planning be advised of Council's proposal as it may require the land to be rezoned at a later stage.

<u>Area</u>

The proposed site has a total area over 4,000m2 which is required to adequately develop the site for the purpose of Home and Community Care with possible expansions in the future.

Access

The main access on to the property is via Hale Street which is already sealed and fronts onto the predominantly existing residential area.

<u>Site</u>

The proposed site is within close proximity to an existing water course/creek and this will need to be setback at least 30m from the edge of the water course/creek line.

The existing site currently hosts a Community garden and an outside gym for the benefit of the Community. It is proposed to locate the site for the Jessie House next to these facilities.

As the site is an ideal location for the relocation of Jessie House based on the proximity to facilities it is recommended that public advertising be undertaken to surrounding areas of the proposed site for public submissions.

Consultation

- A working group was formed to investigate a new site for the relocation of Jessie House which include the Chief Executive Officer, Director Corporate and Community Services, Executive Manager Development & Regulatory Services, Manager Home and Community Care and the Building Surveyor.
- Public advertising be undertaken to gauge the community response regarding the proposed site for the relocation of Jessie House.

Statutory Environment

Local – Town of Narrogin Town Planning Scheme No 2

6.1 Application for Planning Consent

6.1.1 – A person shall not commence or continue development or change the use of any land zoned or reserved under the Scheme without first having applied for and obtained the planning consent of the Council under the Scheme.

Policy Implications

Nil

Financial Implications

No budget allocation has been provided at this point in time as this is still in the planning stage. It is recommended that a budget allocation of \$30,000 be allocated for the 2016/2017 year for design and construction drawings including specifications for works.

Strategic Implications

The Corporate Business Plan 2012-2022

| | Strategy | Task Allocation | Timeline |
|-----|---|-----------------|----------|
| 2.2 | Continue to support the development of the Aged Care industry, services and support in Narrogin to assist in retaining aged residents within the community. | DCCS | Ongoing |

Voting Requirements

Simple Majority.

OFFICER'S RECOMMENDATION

That Council:

- 1. Endorse the relocation of Jessie House on Lot 1721 (Reserve 49048) Hale Road Narrogin.
- 2. Undertake public advertising to surrounding properties of the proposed relocation of Jessie House on Lot 1721 (Reserve 49048) for the purpose of Home and Community Care for a period of fourteen (14) days. Any submission received will be provided to Council for further considerations.
- 3. In the event that no objections are received regarding the proposed relocation of Jessie House, undertake the following:
 - a. Write to the Department of Lands requesting for a change of purpose of Reserve 49048 (Lot 1721) Hale Road, Narrogin from "Recreation" to "Community Purpose" to allow for the development of Jessie House for the purpose of Home and Community Care to service the aged population of the Town Community and to include power to lease.
 - b. Obtained the service of a qualified licensed Land Surveyor to prepare a survey diagram for the creation of the new reserve for "Community Purpose Home and Community Care".

| | Lot 264 Park Street | Lot 123 Earl Street | Lot 1721 (Reserve 49048) Next to Community Garden Hale Road |
|--|---|---|---|
| Zoning | Central Business | Single Residential (R12.5) | Recreation |
| Use Class *Aged Persons Dwelling Unit/Aged Person's Home/Aged Person's Village/Nursing Home/Convalescent Home/ -All these uses are listed as permitted in 'Other Residential' Zone | Use currently not listed. Clause 2.2.6 provides Council the ability to consider the application for a use that is not listed in the development Table subject to the use meeting the objectives of the respective zoning and to undertake public advertising prior to Council's Consideration | Aged Person's Dwelling – PS Use. Special Approval required from Council. | Not permitted, Scheme amendment will be required to rezone the land |
| Services (Water, Sewer, Power | Yes | Services available, development will require septic system. | Yes |
| Minimum Area 4000m2 | 5000m2 | 27.4 hectares | Greater than 5000m2 |
| Topography | Steep land requiring significant earthworks and retaining wall (cut & fill) \$\$\$\$ | Slight slope of land. Will requiring some levelling of land | Relatively Flat, close to existing Creek/Drain. |
| Proximity to Community Services – Shopping, Hospital, Library, Other senior facilities | All within less than 100m | At least 800m from existing community services. It is noted that the area is designated as a dog exercise area. | At least 500m from existing community facilities |
| Proposed Joint TPS 3 *Aged Persons Dwelling I | Aged Persons Hostel - 'A use' – advertising required prior to Council's consideration | Aged Person's Hostel – D use Council's discretion | Recreation – Not permitted for development. |

^{*}Aged Persons Dwelling Unit is defined in the Residential Design Codes as – A person who is aged 55years or over. None of the other listed use is defined in the TPS 2. The Proposed TPS 3- Defined Aged Person Hostel as premises used for the accommodation of aged persons in independent units and where meals and other facilities are provided.



Attachment 2 - Proposed site

10.1.055 PROPOSED TRANSFER STATION – LOT 1633 (RESERVE 8410) WHITE ROAD, NARROGIN

File Reference: 31.3.4

Disclosure of Interest: Nil

Applicant: Town of Narrogin

Previous Item Nos: Nil

Date: 18 May 2016

Author: Azhar Awang, Executive Manager Development & Regulatory

Services.

Attachments

· Aerial photo of landfill site

- Concept Design for Transfer Station
- Typical Cross Sectional Construction Detail
- · Landform contour plan

Summary

Council is requested to consider the endorsement of the concept plan for the proposed transfer station at the Narrogin Waste Management Facility.

Background

The current practice at the Narrogin Waste Management Facility is that the public are allowed access onto the tip face which is a concern from an Occupational, Health and Safety aspect and a public liability issue.

The purpose of the transfer station is to stop the general public from entering the tip face and to better manage the overall operation of the landfill site.

The proposed concept plan is to create a collection area where all rubbish collected within the Town is disposed in designated bins for the various rubbish such as recycled waste, green waste, general domestic and commercial and industrial waste. These bins once full are then moved by the landfill site operators to the area of the landfill where they are disposed and covered.

The design of the transfer station is to install rows of prefabricated concrete panels to create a retaining wall which will be backfilled to form the traffic area for vehicles loading zone with safe turning circle for vehicles with trailers to manoeuvre and dispose of the rubbish. It is proposed to have the surface of this area bitumen-seaedl to stop dust generated from the vehicular movements. On the other side of the loading zone, which is approximately a drop of 2 metres from the loading zone, a concrete floor will be formed for the placement of rows of skip bins to collect the rubbish which will then be moved to the tip face by the operator once the bin is full.

A handrail and tyre stopper will be put in place as an additional safety feature.

Comment

Zoning

Lot 1633 (Reserve 8410) White Road, Narrogin under the Town of Narrogin *Town Planning Scheme No 2* is currently zoned for "Recreational" and vested to the Town of Narrogin for the purpose of 'Rubbish Disposal Site & Sanitary Depot'. The site has a total area of 23.6931 hectares. The proposed Joint Town Planning Scheme No 3 is to designate this site as "Public Purpose – Waste Disposal" which will reflect the current use of the land.

Based on the location of the landfill site to the surrounding area, a minimum buffer of 500m is required. The buffer requirement will be included as part of the Joint Town Planning Scheme No 3 and it is noted that some of the nearby residential areas do encroach the 500m buffer for the landfill site. On this basis the landfill site cannot be extended as this would further encroach into nearby residential developments.

Licensing

The Department of Environmental Regulation (DER) has issued a license for the site under the operating license number L7085/1997/13 under category 61 (Liquid Waste Facility) and category 64 Class II (Putrescible Landfill Site) with a design capacity of 5,000 tonnes per annum for landfill and 1,000 tonnes per annum for liquid.

The recent works for the removal of contaminated soil from the proposed TAFE site and the Agricultural College site would be close to exceeding the annual threshold of 5,000 tonnes per annum.

Furthermore the Town has received interest from the Shire of Cuballing wanting to have its waste disposed of at the Town of Narrogin Landfill site with an annual capacity between 200 -300 tonnes as the Shire of Cuballing is closing down its Waste Disposal Site and will only have a transfer station for the collection of local waste before transferring it to a registered landfill site.

It is therefore recommended that an application be made to the DER to amend the Town's licence to increase the capacity of the waste from 5000 tonnes per annum to a maximum of 10,000 tonnes per annum. Increasing the capacity does not necessarily mean that the full capacity would be utilised.

It is also recommended that an application be made to DER for a Category 62 – Solid Waste Depot (Transfer station) to reflect the proposal.

Design Capacity of Landfill site

A proposed plan of the final landform of the Narrogin landfill site was prepared by Bowman & Associates Pty Ltd for the Regional Waste Management Group with an ultimate height of 12m above ground level. This would increase the capacity of the landfill to approximately 777,000m3 of air space which would see the landfill site having a lifespan of approximately 70 years. This will require the approval from DER for the filling of land above ground.

The introduction of a transfer station or waste holding area would further improve the lifespan through better management of the site where it is controlled and managed by the site operator.

It is therefore recommended that Council endorse the proposed transfer station/waste holding area and for the appropriate licensing classification to be made to DER.

Consultation

- Aaron Cook Chief Executive Officer
- Shiralee Langford Environmental Health Officer

Statutory Environment

State - Waste Avoidance and Resource Recovery Act 2007, the WARR Regulations 2008 and the WARR Levy Regulations 2008.

Environmental Protection Act 1986

This Act provides for waste avoidance and resource recovery, the establishment of a waste authority, provision of waste services by local governments, provides for levies on waste and related and consequential matters.

Local – Town of Narrogin Town Planning Scheme No 2.

Requirement for a buffer distance from sensitive area to be at a minimum of 500m.

Policy Implications

Nil.

Financial Implications

A budget amount of \$80,000 has been allocated as part of the Regional Tip Site Grants and that this fund needs to be expended by the end of May 2016.

Strategic Implications

The Corporate Business Plan 2012-2022

| | Strategy | Task Allocation | Timeline | Score |
|-----|---|--------------------|----------|-------|
| 5.1 | Investigate and developing, in partnership with neighbouring Councils, a regional waste facility. | CEO/DTES | 2018 | 4 |

Voting Requirements

Simple Majority.

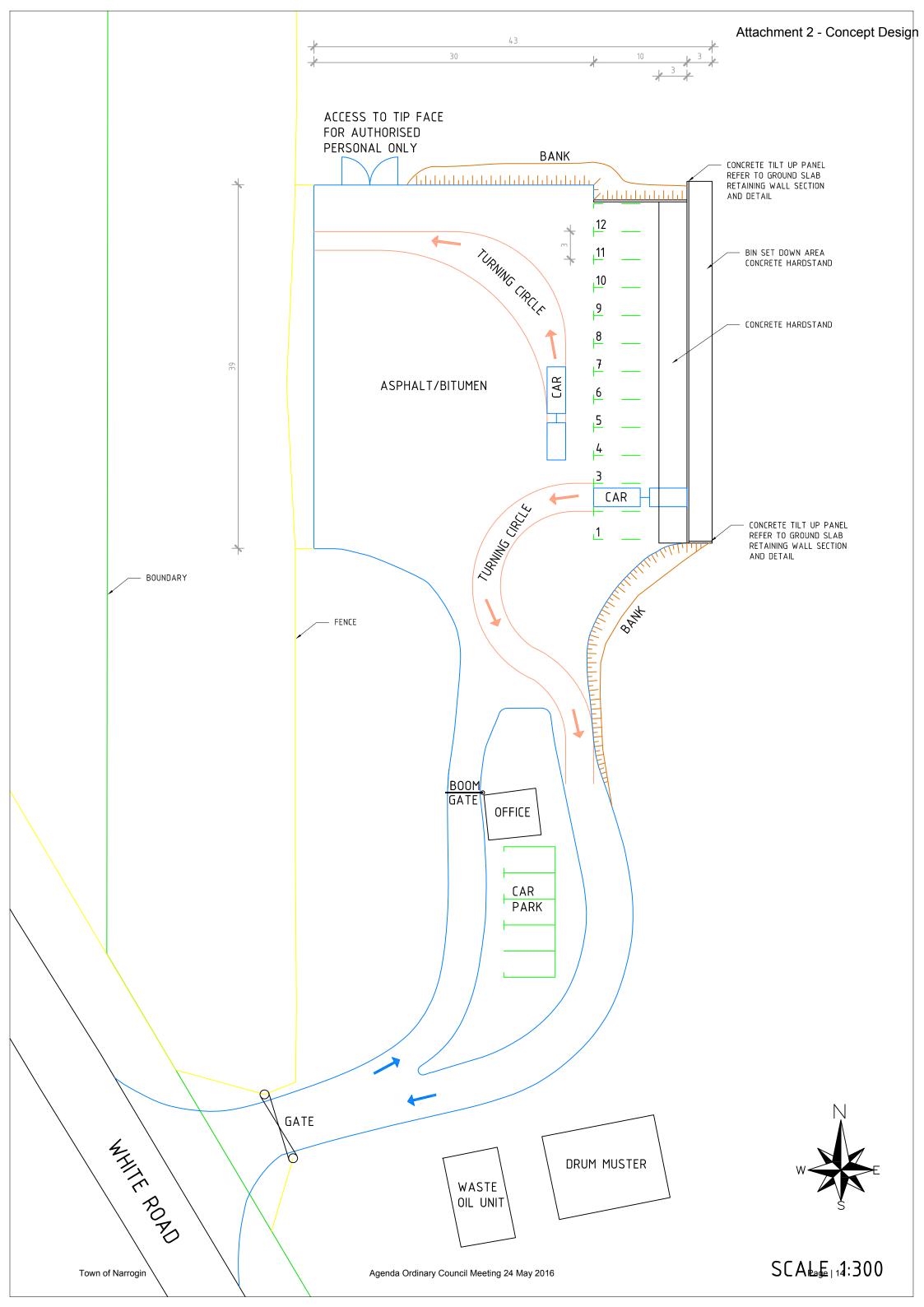
OFFICER'S RECOMMENDATION


That Council:

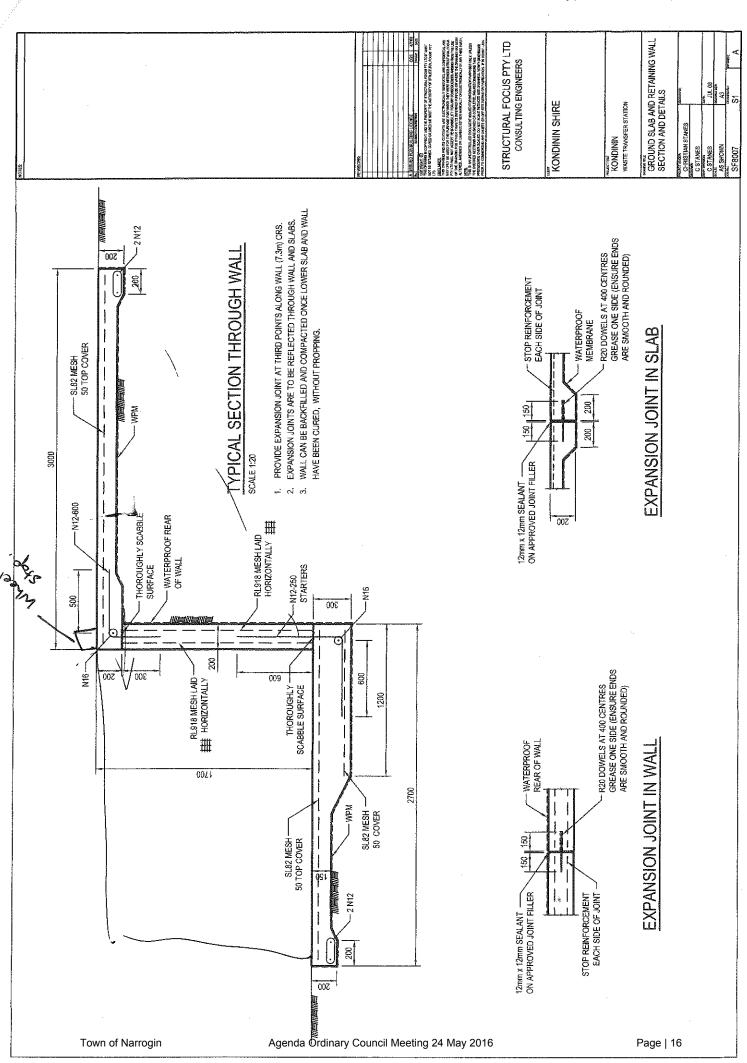
- 1. Endorse the attached concept plan of the Transfer Station /Waste Holding Area at Lot 1633 (Reserve 8410) White Road, Narrogin.
- 2. Submit Works Approval application to the Department of Environmental Regulation for the proposed Transfer Station/Waste Holding Area.
- 3. Make an application to the Department of Environmental Regulation to increase the Narrogin Landfill capacity of waste from 5,000 tonnes per annum to 10,000 tonnes per annum.
- 4. Make an application to the Department of Environmental Regulation to include in the Narrogin Landfill site license category as a Transfer Station/Waste Holding Area Category 62 – Solid Waste Depot with a capacity of 500 tonnes.
- 5. Engage a consultant to prepare and submit documentation for Works Approval and Licence Amendment.

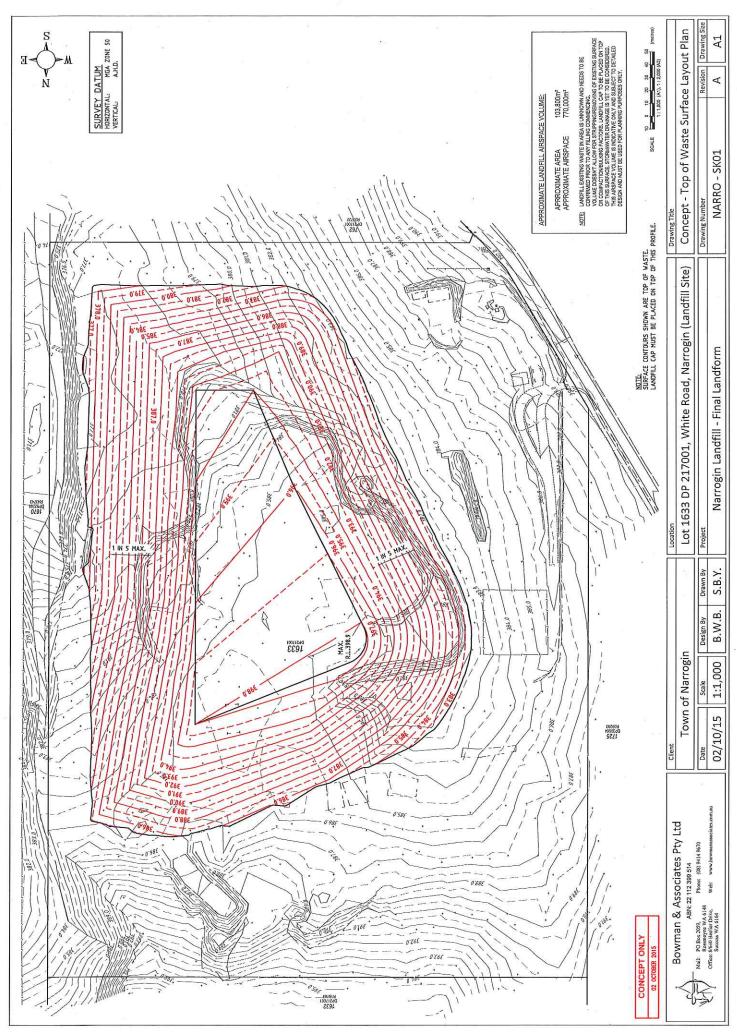


Attachment 1 - Aerial Photo of Landfill Site









10.1.056 PROPOSED LANEWAY CLOSURE – LOT 425 (No.13) FELSPAR STREET NARROGIN

File Reference: 28.7.2

Disclosure of Interest: Nil

Applicant: Nicholas Klaassen

Previous Item Nos: Nil

Date: 17 May 2016

Author: Azhar Awang, Executive Manager Development & Regulatory

Services

Attachments

Aerial Photo

Summary

Council is requested to consider the proposed closure of a laneway located at the rear of Lot 425 (No 13) Felspar Street, Narrogin and extend in a westerly direction to the intersection of Earl Street, Narrogin.

Background

Council has received a request from Mr Nicholas Klaassen of Lot 425 (No 13) Felspar Street, Narrogin seeking Council's permission to close the rear laneway of his property with the option to purchase this piece of laneway.

The area of laneway of interest to Mr Klaassen is approximately 5m wide and 30m in length.

A letter has also been received by Narrogin Toyota who has also expressed an interest in maintaining access onto their property via the laneway as part of their overall development of the dealership.

The laneway currently extends to Earl Street and provides rear access to Narrogin Toyota.

Comment

The laneway is currently of gravel base and backs onto eight (8) properties and all these properties have direct access onto a constructed road to the front of the respective properties. The rear laneway or commonly known as Right of Way (ROW's) provides an alternative access into the individual property. This is particularly the case in the metro area with a medium to high density development where rear access onto the property is encouraged due to the size of the property.

The area to the north of the laneway is predominantly single residential (R12.5), to the east the land use is a mixed of 'Other Commercial' and Residential and to the south is a mixed of 'Other Commercial' and the 'Water Supply Depot'.

The process requires the proposed laneway closure to be advertised for public comment and notifications to adjoining and affected land owners as well as relevant state agencies in accordance with Regulations 6 of the *Land Administration Regulations 1998*.

Consultation

The Town will be required to advertise the proposed closure of the laneway to affected
adjoining landowners and request comments from the relevant service authorities for a
minimum period of 30 days. Upon the closure of the submission period, the proposal is
tabled to Council for its final consideration.

Statutory Environment

Section 52 of the *Land Administration Act 1997* provides that a local government may request the Minister for Lands to acquire a laneway, subject to compliance with the requirements in Regulation 6 of the *Land Administration Regulations 1998*.

Section 56 of the *Land Administration Act 1997* provides that a local government must indemnify the Minister for Lands against any claim for compensation in connection with the proposed laneway closure.

Policy Implications

Nil.

Financial Implications

Costs associated with the laneway closure includes application fees, advertising costs, costs of meeting requirements of relevant service agencies, survey costs and conveyancing costs of up to \$5,000.

Strategic Implications

The retention of the laneway is recommended in most circumstances to ensure efficient movement of pedestrian and traffic through the Town as part of the overall movement patterns.

Voting Requirements

Simple Majority.

OFFICER'S RECOMMENDATION

That Council:

- Pursuant to the requirements of the Transfer of Land Act 1893 and Land Administration Act 1997, advertise its intent to close the Right of Way between Earl Street and Lot 3 (No 16-162 Federal Street, Narrogin.
- 2. At the the closing date of submission, the matter is to be reported to Council including all submissions received during the submissions period for Council's further consideration.



ATTACHMENT 1 - PROPOSED LANEWAY CLOSURE

10.2 CORPORATE AND COMMUNITY SERVICES

10.2.057 LIST OF ACCOUNTS FOR ENDORSEMENT – APRIL 2016

File Reference: 12.1.1

Disclosure of Interest: Nil

Applicant: Nil

Previous Item Nos: Nil

Date: 10 May 2016

Author: Tieneke Lester: Finance Officer - Accounts

Attachments

List of Accounts for Endorsement – April 2016

Summary

Council is requested to endorse the payments as presented in the List of Accounts for Endorsement – April 2016.

Background

Pursuant to *Local Government Act 1995 Section 6.8 (2)(b)*, where expenditure has been incurred by a local government, it is to be reported to the next ordinary meeting of Council.

Comment

The attached "List of Accounts for Endorsement – April 2016" is presented to Council for endorsement. Below is a summary of activity.

| Total Creditor Payments April 2016 Total Payroll Payments April 2016 Total Payments April 2016 | \$511,519.05 \$184,264.58 \$695,783.63 |
|--|--|
| Percentage paid by EFT April 2016 Percentage paid by Cheque April 2016 Percentage paid by Payroll April 2016 | 64% 10% 26% |
| Percentage of Local Suppliers & Wages paid April 2016 Dollar Value spent with Local Suppliers April 2016 | 55% \$385,758.60 |
| Percentage of Non-Local Suppliers April 2016 | 45% |

Please note 'F' is fully funded, 'PF' is partially funded, 'R' is reimbursements and 'I' is insurance claims

Consultation

Rhona Hawkins, Manager of Finance

Statutory Environment

Local Government Financial Regulations (1996) (as amended) 22, 32, and 34 apply.

Policy Implications

Nil

Financial Implications

All expenditure has been approved via adoption of the 2015/16 Annual Budget, or resulting from a Council Motion for a budget amendment.

Strategic Implications

Nil

Voting Requirements

Simple Majority

OFFICER'S RECOMMENDATION

That Council:

Endorse the payments as presented in the List of Accounts for Endorsement for the month of April 2016 for the Municipal Fund totalling \$695,783.63

List of Accounts for Endorsement April 2016

| | Chq/EFT | Date | Name | Description | Amount | Туре | Fund |
|---|---------|------------|----------------------|---|-----------|------|------|
| 1 | EFT5361 | 07/04/2016 | Easifleet | EMPLOYEE COSTS Novated lease toni Reitmajer | -882.04 | | R |
| 2 | EFT5362 | 08/04/2016 | Best Office Systems | ADMIN PHOTOCOPIER Black and Colour Copies 23/02/16 - 23/03/16 | -571.04 | L | |
| 3 | EFT5363 | 08/04/2016 | Coles Supermarket | COLES ACCOUNT Various Department March 2016 | -1433.12 | L | PF |
| 4 | EFT5364 | 08/04/2016 | Narrogin Packaging | Cleaning Products Various Department 23/03/16 | -653.53 | L | |
| 5 | EFT5365 | 08/04/2016 | Courier Australia | FREIGHT Various Department 18/03/16 | -298.20 | | |
| 6 | EFT5366 | 08/04/2016 | Knightline Computers | ADMIN IT Installation New Wired Desktop and RAM | -2920.35 | L | |
| 7 | EFT5367 | 08/04/2016 | Frank Weston & Co | RAILWAY DAM UPGRADE Repairs Railway Dam Footbridge and outdoor gymn | -20234.67 | L | |
| 8 | EFT5368 | 08/04/2016 | Landgate | MERGER Town of Narrogin complete Reserve Report No 1052/15-16 | -196.35 | | F |

| 9 | EFT5369 | 08/04/2016 | Narrogin Earthmoving & Concrete Pty Ltd Atf The Mcnab Family Trust | AGED DISABILITY ACCESS UPGRADE Construction of New Concrete Footpath Fathom Street from Johnson to Glyde Street | -13673.00 | L | F |
|----|---------|------------|--|--|-----------|---|----|
| 10 | EFT5370 | 08/04/2016 | Narrogin Bearing Service | ROAD MAINTENANCE Replacement Toolbox (Insurance Claim) | -1820.50 | L | R |
| 11 | EFT5371 | 08/04/2016 | Ixom Operations Pty Ltd | NRLC / WWTP FREIGHT CHLORINE 920kg Service Fee 01/03/16 - 31/03/16 | -348.50 | | |
| 12 | EFT5372 | 08/04/2016 | Super Civil PTY LTD | PRIVATE WORKS Floreat & Forrest St, Lay Asphalt and Concrete Kerb | -33849.20 | | R |
| 13 | EFT5373 | 08/04/2016 | Octave Holdings Pty Ltd T/as Narrogin Toyota | 1NGN Kluger AWD 2015 Repair and Replace Broken LHS window | -739.93 | L | |
| 14 | EFT5374 | 08/04/2016 | MacDonald Johnston - Bucher Municipal Pty Ltd | 1AEK763 Hino Roadsweeper (P24) (WORKS) Seal Kit and Ram for Sweeper | -1597.85 | | |
| 15 | EFT5375 | 08/04/2016 | Shire of Narrogin | WAGES MECHANIC Fix Various Town Equipment 31/12/15 - 12/01/16 | -824.76 | L | |
| 16 | EFT5376 | 08/04/2016 | Narrogin Panel Beating Service | NGN0 Holden Cruse (P4) (MLC) INSURANCE Excess Fee | -750.00 | L | |
| 17 | EFT5377 | 08/04/2016 | Narrogin Chamber of Commerce | MEMBERS Narrogin Chambers of Commerce Annual Membership 2016/2017 | -165.00 | L | |
| 18 | EFT5378 | 08/04/2016 | Bob Waddell | ADMIN CONSULTANT Assistance with Balancing Trust | -132.00 | | |
| 19 | EFT5379 | 08/04/2016 | Market Creations Pty Ltd | Various Department IT Office 365 Subscription | -612.48 | | |
| 20 | EFT5380 | 08/04/2016 | Marketforce Pty Ltd | MEMBERS ADVERTISING NO 02/03/16 - 03/03/16 | -1990.51 | | |
| 21 | EFT5381 | 08/04/2016 | Melchiorre Plumbing & Gas | Various Department Instalment of RPZD Devices at Stand Pipe | -3510.89 | L | |
| 22 | EFT5382 | 08/04/2016 | WA Library Supplies | LIBRARY FURNITURE Browser Box with Seat Tunnel | -485.00 | | |
| 23 | EFT5383 | 08/04/2016 | Fortune French Hot Bread | TOWNSCAPE CATERING 04/02/16 | -85.00 | L | |
| 24 | EFT5384 | 08/04/2016 | YMCA of Perth Inc. | NRLC YMCA Subsidy for March 2016 | -23118.06 | | |
| 25 | EFT5385 | 08/04/2016 | Fegan Building Surveying | BUILDING Contract Building Surveyor Certificate of Design Compliance x 5 | -2914.39 | | |
| | EFT5386 | 08/04/2016 | YMCA Perth - Narrogin Leisure Centre | OTHGOV CATERING Age Friendly Community Consultation John Higgins Centre | -330.00 | L | F |
| 26 | EFT5387 | 08/04/2016 | Allmark | PLAQUES MEMORIAL PARK Restored Guns | -1611.50 | | |
| 27 | EFT5388 | 08/04/2016 | Conway Highbury Pty Ltd | OTHGOV MERGER Consultancy Service and Travel Allowance March | -16937.90 | | F |
| 28 | EFT5389 | 08/04/2016 | Afi Branding Solutions Pty Ltd | 2016 TOURISM PROMOTION Banners for Anzac Day | -339.02 | | |
| 29 | EFT5390 | 19/04/2016 | Narrogin Hire & Reticulation | GENERAL MAINTENANCE Various Places 01/03/16 | -638.09 | L | |
| 30 | EFT5391 | 19/04/2016 | Best Office Systems | NHC PHOTOCOPIER Black and Colour | -239.27 | L | F |
| 31 | EFT5392 | 19/04/2016 | Great Southern Fuels | Copies 23/2/2016 to 23/3/2016 Monthly Fuel Account Various Department March 2016 | -5417.37 | L | PF |
| 32 | EFT5393 | 19/04/2016 | Narrogin Fruit Market | OTHGOV REFRESHMENT Milk March 2016 | -28.15 | L | |
| 33 | EFT5394 | 19/04/2016 | South West Print Group | ADMIN PRINTING Business Cards Torre Evans | -130.00 | | |
| 34 | EFT5395 | 19/04/2016 | Total Undercar | NGN10179 Mercedes Sprinter (P11) (NHC) Van New Tyre | -172.60 | L | F |

| 36 | EFT5396 | 19/04/2016 | MAKIT Narrogin Hardware | HARDWARE Various Department 22/03/16 | -1329.64 | L | |
|----|---------|------------|--|--|-----------|---|----|
| 37 | EFT5397 | 19/04/2016 | Frank Weston & Co | SMALL PLANT REPAIRS (P38) Steel for Trailer | -115.54 | L | |
| 38 | EFT5398 | 19/04/2016 | Parry's Pty Ltd | ANIMAL UNIFORM PPE Shirt and Jeans | -839.57 | L | |
| 39 | EFT5399 | 19/04/2016 | Narrogin Earthmoving & Concrete Pty Ltd Atf The Mcnab Family Trust | AGED DISABILITY ACCESS UPGRADE Additional Kerb Ramps | -8167.50 | L | F |
| 40 | EFT5400 | 19/04/2016 | A.K.C Pty Ltd T/as Baileys Fertilisers | CLAYTON ROAD OVAL FERTILISING Soil Testing | -218.90 | | |
| 41 | EFT5401 | 19/04/2016 | WA Country Health Service | NHC MOW February 2016 1 Course x 118, 2 Courses x 243 | -6633.58 | | F |
| 42 | EFT5402 | 19/04/2016 | Octave Holdings Pty Ltd T/as Narrogin Toyota | NGN1 1555 Renault Kangoo (P15) (NHC) Carry Out 42,000km Service | -584.78 | L | F |
| 43 | EFT5403 | 19/04/2016 | CY O'Connor Institute | NHC TRAINING Work Effectively with Culturally Diverse Clients and Co- workers | -98.52 | L | F |
| 44 | EFT5404 | 19/04/2016 | Farmworks Rural Pty Ltd | AIRSTRIP & GROUND MAINTENANCE Chemical for Airport Spraying | -356.08 | L | |
| 45 | EFT5405 | 19/04/2016 | T-Quip | NGN677 Toro Zero Turn Ride on Mower (P59) Freight Belts and Rollers | -9.65 | | |
| 46 | EFT5406 | 19/04/2016 | MP & BE Walliss | SMALL PLANT (P38) Fitting Lawn Mower Belt | -93.50 | L | |
| 47 | EFT5407 | 19/04/2016 | Austral Mercantile Collections Pty Ltd | RATES DEBTS COLLECTION March 2016 | -3783.65 | | R |
| 48 | EFT5408 | 19/04/2016 | Covs Parts Pty Ltd | NGN752 Isuzu Tip Truck (P41) (WORKS) Mirror Clamp Assy Britax and Freight | -32.96 | L | |
| 49 | EFT5409 | 19/04/2016 | AMPAC Debt Recovery Pty Ltd | RATES DEBT COLLECTION Ampac Expenses March 2016 | -1109.72 | | R |
| 50 | EFT5410 | 19/04/2016 | Landmark Products Pty Ltd | AGED DISABILITY ACCESS Public Seating in Heritage Green, Manor Red and Freight | -16362.50 | | F |
| 51 | EFT5411 | 21/04/2016 | Department of Human Services | Payroll deductions | -854.16 | | |
| 52 | EFT5412 | 21/04/2016 | Easifleet | EMPLOYEE COSTS Novated Lease Toni Reitmajer | -882.04 | | R |
| 53 | EFT5413 | 21/04/2016 | Ray White Narrogin | EMDRS STAFF HOUSING RENTAL 46 Doney Street 30/03/16 - 26/04/16 | -1200.00 | L | |
| 54 | EFT5414 | 21/04/2016 | Narrogin Packaging | TOWN HALL MAINTENANCE Replenish Cleaning Products and Equipment | -102.25 | L | |
| 55 | EFT5415 | 21/04/2016 | Australia Post | ADMIN / NHC POSTAGE March 2016 | -513.60 | L | PF |
| 56 | EFT5416 | 21/04/2016 | Knightline Computers | ADMIN IT HP Elite Desk 800 G1 Small Form Factor PC with extra 4Gb RAM each | -7648.95 | L | |
| 57 | EFT5417 | 21/04/2016 | Cafe 27 | COUNCIL REFRESHMENT Meeting 23/02/16 | -286.00 | L | |
| 58 | EFT5418 | 21/04/2016 | Hancocks Home Hardware | TOWN HALL MAINTENANCE Replenish Cleaning Products and Equipment | -55.90 | L | |
| 59 | EFT5419 | 21/04/2016 | Landgate | PLANNING ENQUIRY A134100 Doney St Easement | -24.60 | | |
| 60 | EFT5420 | 21/04/2016 | Parry's Pty Ltd | REFUSE SITE UNIFORMS Shirts and Pants | -119.00 | L | |
| 61 | EFT5421 | 21/04/2016 | Narrogin Earthmoving & Concrete Pty Ltd Atf The Mcnab Family Trust | CEMETERY GRAVE DIGGING Sand for Graves 10/02/16 | -880.00 | L | |
| 62 | EFT5422 | 21/04/2016 | Westrac Pty Ltd | NO4141 Caterpillar 432E Backhoe Loader (P23) Tiger Teeth for Backhoe | -387.42 | | |

| 63 | EFT5423 | 21/04/2016 | Ballards of Narrogin | ANIMAL POUND Food 20kg | -70.00 | L | |
|----------|---------|------------|---|--|-----------|---|----|
| 64 | EFT5424 | 21/04/2016 | Moore Stephens (WA) Pty Ltd | OTHGOV TRAINING Management Reporting Workshop 23-24 May 2016 for DCCS & MF | -3850.00 | | |
| 65 | EFT5425 | 21/04/2016 | Aaron Joseph Cook | REIMBURSEMENT CEO Contractual Expenses Rent April 2016 | -3925.42 | L | |
| 66 | EFT5426 | 21/04/2016 | Narrogin Electrical Services | ADMIN BUILDING SWIPE CARD Access | -4470.40 | L | |
| 67 | EFT5427 | 21/04/2016 | Thing-A-Me-Bobs | OTHGOV FUNCTION Citizenship Ceremony Gift Bags | -14.95 | L | |
| 68 | EFT5428 | 21/04/2016 | Narrogin Liquor Store | COUNCIL REFRESHMENT Meeting | -96.98 | L | |
| 69 | EFT5429 | 21/04/2016 | Narrogin Betta Home Living | TOWN HALL MAINTENANCE Replenish Cleaning Products and Equipment | -75.96 | L | |
| 70 | EFT5430 | 21/04/2016 | Narrogin and District Senior Citizens Centre | NHC HIRE Senior Citizen Hall 2, 16 & 30 March 2016 | -615.00 | L | F |
| 71 | EFT5431 | 21/04/2016 | Kulker Plumbing Service | TOWN HALL/HARRIS ST PLUMBING Toilets Repairs, Freight & Labour | -465.09 | L | |
| 72 | EFT5432 | 21/04/2016 | Narrogin Nursery, Café & Gallery | NHC PUMP for Water Fountain and Plants | -120.00 | L | F |
| 73 | EFT5433 | 21/04/2016 | Allans Bobcat and Truck Hire | DRAINAGE WORKS UPGRADE Construct New Drain at Narrogin Hire | -3234.00 | L | |
| 74 | EFT5434 | 21/04/2016 | Edwards Motors Pty Ltd | 002NGN Holden Malibu (MOF) (PA047B)15,000Km Service | -225.05 | L | |
| 75 | EFT5435 | 21/04/2016 | Mechanical & Diesel Services | 1EUF156 Hino Road Sweeper (P24) (WORKS) Repairs to Broom 28/01/16 | -2852.85 | L | |
| 76 | EFT5436 | 21/04/2016 | Great Southern Waste Disposal | REFUSE COLLECTION March 2016 | -43737.60 | L | |
| 77 | EFT5437 | 21/04/2016 | Public Transport Authority | TRANSWA TICKETS March 2016 | -919.13 | | |
| 78 | EFT5438 | 21/04/2016 | Octave Holdings Pty Ltd T/as Narrogin Toyota | ROAD EQUIPMENT New Hedge Trimmer | -450.00 | L | |
| 79 | EFT5439 | 21/04/2016 | CY O'Connor Narrogin Campus | NHC TRAINING Implementation of Individualised and Support Individual Health & Emotion Wellbeing for Marianne Gill | -221.71 | L | F |
| 80 | EFT5440 | 21/04/2016 | Country Paint Supplies | LIBRARY GENERAL Plastic Drop Sheets Dust Covers | -98.35 | L | |
| 81 | EFT5441 | 21/04/2016 | Air Response | NHC MAINTENANCE Carry Out Air conditioners Service | -100.00 | L | F |
| 82 | EFT5442 | 21/04/2016 | Goodyear Dunlop Tyres Pty Ltd | NGN752 Isuzu Tip Truck (P41) (WORKS) Purchase 2 Truck Tyres | -636.91 | L | |
| 83 | EFT5443 | 21/04/2016 | Narrogin Gasworx | AUSTRALIA DAY COMMUNITY BREAKFAST Venue Decorations Helium Filled Balloons | -100.00 | L | |
| 84 | EFT5444 | 21/04/2016 | T-Quip | NGN1 1845 Toro JD GM7210 (P45) (Mower) Pulleys for Mower | -233.55 | | |
| 85 | EFT5445 | 21/04/2016 | New Security Installations Pty Ltd | ADMIN BUILDING Supply & Install Weatherproof Smart Card Reader with Card Keys | -2139.06 | | PF |
| | EFT5446 | 21/04/2016 | Fairway Carriers | ROAD MAINTENANCE FREIGHT for Patching Materials | -590.00 | L | |
| 86 | EFT5447 | 21/04/2016 | LGIS Workcare | ADMIN INSURANCE Regional Risk Co- ordinator Program 2015/16 | -7745.10 | | |
| 87 88 | EFT5448 | 21/04/2016 | Bob Waddell | OTHGOV MERGER Consulting Assistance with System Configuration | -10989.00 | | F |
| 89 | EFT5449 | 21/04/2016 | Greenway Enterprises | TREES MAINTENANCE Supply 4 Boxes Root Director and Freight | -1227.60 | | |

| 90 | EFT5450 | 21/04/2016 | Cannon Hygiene Australia Pty Ltd | SANITARY YEARLY CHARGES Various Building April 2016 | -1722.33 | | |
|-----|---------|------------|--|--|----------|---|---|
| 91 | EFT5451 | 21/04/2016 | A & A Corasaniti Building Contractors Pty Ltd | CLAYTON ROAD OVAL ENTRANCE Ticket Station | -5183.00 | L | F |
| 92 | EFT5452 | 21/04/2016 | Upper Great Southern Hockey | REC OFFICER Contribution to RSA Course 08/04/16 | -220.00 | | F |
| 93 | EFT5453 | 21/04/2016 | YMCA of Perth Inc | NRLC SALARIES Leave Payment as per Agreement | -461.43 | | |
| 94 | EFT5454 | 21/04/2016 | Quick Corporate | ADMIN STATIONERY April 2016 | -836.68 | | |
| 95 | EFT5455 | 21/04/2016 | Fegan Building Surveying | BUILDING Contract Building Surveyor Certificate of Design Compliance x 3 | -973.50 | | |
| 96 | EFT5456 | 21/04/2016 | Mark Broun | Rates refund for assessment A131300 29 Dellar Street NARROGIN WA 6312 | -1200.00 | L | R |
| 97 | EFT5457 | 21/04/2016 | City of Albany | HEALTH TRAINING Mosquito Management | -275.00 | | |
| 98 | EFT5458 | 21/04/2016 | YMCA Perth - Narrogin Leisure Centre | REGIONAL TALENT DEVELOPMENT Centre Hire Fees in February | -2998.41 | L | R |
| 99 | EFT5459 | 21/04/2016 | Dan Turner | RAILWAY DAM PEDESTRIAN BRIDGE MAINTENANCE Structural Report and Supervision of Repairs | -880.00 | L | |
| 100 | EFT5460 | 21/04/2016 | David Gray & Co Pty Ltd | SUNDRY DRY PARK 2 x Steel Bins | -1728.80 | | |
| 101 | EFT5461 | 21/04/2016 | P & C Electrical Contracting Pty Ltd | TOWN HALL ELECTRICAL Repair GPO in Art Storage Room and Check Error Code on Samsung A/C | -104.00 | L | |
| 102 | EFT5462 | 21/04/2016 | Advanced Nursery | TREES MAINTENANCE Plants and | -3767.00 | | |
| 103 | EFT5463 | 21/04/2016 | Talis Consulting's Pty Ltd Atf Talis Unit Trust | Freight OTHGOV MERGER Data Capture and 15 Year Works Program Town & Shire Data Base Merge | -7260.00 | | F |
| 104 | EFT5464 | 21/04/2016 | Bird's Silos & Shelters | OTHGOV MERGER Supply 10 Mini Silos | -4400.00 | | F |
| 105 | EFT5465 | 21/04/2016 | Afi Branding Solutions Pty Ltd | TOURISM PROMOTION BANNERS 2 x Teardrop Flags National Youth Week Event | -630.63 | | |
| 106 | EFT5466 | 21/04/2016 | Conveyor Belt Recycling | NRLC MAINTENANCE Supply Conveyor belt for In ground Pool | -1100.00 | | |
| 107 | EFT5467 | 21/04/2016 | RJ'S Car Wash | 002NGN Holden Malibu (P47) (MF) Car Detailing | -100.00 | L | |
| | EFT5469 | 29/04/2016 | Narrogin Hire & Reticulation | ROAD MAINTENANCE Retic Valve Locator | -3386.80 | L | |
| 108 | EFT5470 | 29/04/2016 | Best Office Systems | HERITAGE IT Avision Flatbed Scanner | -3535.00 | L | |
| 110 | EFT5471 | 29/04/2016 | Ray White Narrogin | EMDRS STAFF HOUSING RENTAL 46 Doney Street 27/04/16 - 24/05/16 | -1200.00 | L | |
| 111 | EFT5472 | 29/04/2016 | Courier Australia | FREIGHT ADMIN/LIBRARY 04/03/16 | -381.53 | | |
| 112 | EFT5473 | 29/04/2016 | Narrogin Retravision | NHC LG Stereo for Cottage | -299.00 | L | F |
| 113 | EFT5474 | 29/04/2016 | Knightline Computers | ADMIN IT Upgrade PC's Software, Install Additional RAM & IT Support | -2799.85 | L | |
| 114 | EFT5475 | 29/04/2016 | Susan Farrell | COUNCIL LAUNDRY Linen 26/04/16 | -40.00 | L | |
| 115 | EFT5476 | 29/04/2016 | Road Signs Australia - Bibby Financial Services Australia Pty Ltd | WWT MAINTENANCE Signs for TWIS Plant | -150.70 | | |
| 116 | EFT5477 | 29/04/2016 | Narrogin Meals On Wheels | NHC MOW x 326 March 2016 | -567.24 | L | F |
| 117 | EFT5478 | 29/04/2016 | Colin John Bastow | REIMBURSEMENT DCCS ELECTRICITY Jan - Mar 2016 | -203.70 | L | |

| 118 | EFT5479 | 29/04/2016 | Narrogin Electrical Services | FAIRWAY DEPOT ELECTRICAL Install Lights, Power GPO and Labour | -1139.61 | L | |
|-----|----------|------------|--|---|----------|---|----|
| 119 | EFT5480 | 29/04/2016 | Thing-A-Me-Bobs | OTHGOV FUNCTIONS Citizenship Ceremony Gifts | -14.50 | L | |
| 120 | EFT5481 | 29/04/2016 | Narrogin Liquor Store | OTHGOV REFRESHMENTS Council Meeting | -115.97 | L | |
| 121 | EFT5482 | 29/04/2016 | Mechanical & Diesel Services | 1EUF156 Hino Road Sweeper (P24) (WORKS) Repair Gear Box, Brooms and Clean Out Air Control Valve | -7620.80 | L | |
| 122 | EFT5483 | 29/04/2016 | RJ Smith Engineering | LIBRARY WATER 15lt x 5 Bottles | -85.00 | L | |
| | EFT5484 | 29/04/2016 | P & F Kulker Building Contractors | TREES PLANTING Excavator Hire | -250.00 | L | |
| 123 | EFT5485 | 29/04/2016 | Octave Holdings Pty Ltd T/as Narrogin Toyota | SMALL PLANT Bar and Chains for Chainsaw | -342.93 | L | |
| | EFT5486 | 29/04/2016 | MacDonald Johnston - Bucher Municipal Pty Ltd | 1EUF156 Hino Road Sweeper (P24) (WORKS) Toggle Switch | -238.82 | | |
| 125 | EFT5487 | 29/04/2016 | Wormald | NRLC FIRE EQUIPMENT 6 Monthly Service April 2016 | -2384.80 | | |
| 127 | EFT5488 | 29/04/2016 | Ikes Home Improvement & Glass Centre | MACKIE PARK/LIBRARY MAINTENANCE Repair Broken Windows | -487.85 | | |
| 128 | EFT5489 | 29/04/2016 | Bob Waddell | OTHGOV MERGER Consulting Assistant with System Configuration | -132.00 | | F |
| 129 | EFT5490 | 29/04/2016 | G & M Detergents | NCP CLEANING Hygiene Sanitary Bins Annual Agreement | -660.00 | | |
| | EFT5491 | 29/04/2016 | Department of Environment and Conservation | REFUSE SITE LICENCE Waste Management Facilities Annual Fee 2016-2017 | -1025.89 | | |
| 130 | EFT5492 | 29/04/2016 | T Yuen Construction | NRLC MAINTENANCE Repair Roof leaks | -643.50 | L | |
| 132 | EFT5493 | 29/04/2016 | The Perth Mint | OTHGOV Citizenship Ceremony Coins Gifts for 2016 | -117.21 | | |
| 133 | EFT5494 | 29/04/2016 | Food with Flair | OTHCUL PROJECT LAUNCH Remembering Them Catering | -300.00 | | |
| 134 | EFT5495 | 29/04/2016 | Josiah Samuel Farrell | REIMBURSEMENT BUILDING TRAINING Allowance for J.Farrell | -172.55 | L | |
| 135 | EFT5496 | 29/04/2016 | The Sound Man | OTHCUL EVENT Youthweek Stage and Sound Technician Hire | -1500.00 | L | |
| 136 | EFT5497 | 29/04/2016 | P & C Electrical Contracting Pty Ltd | MUSEUM BUILDING MAINTENANCE Replace Broken Fluro Tubes | -304.80 | L | |
| 137 | EFT5498 | 29/04/2016 | Australian Safety Engineers | WWTP MAINTENANCE Service SCBA Gear | -1073.71 | | |
| 138 | EFT5499 | 29/04/2016 | Go Books | LIBRARY Book Purchases 02/12/15 | -116.28 | | |
| 139 | EFT5500 | 29/04/2016 | Azhar Awang | REIMBURSEMENT EMDRS ELECTRICITY Feb - Apr 2016 | -110.50 | L | |
| 140 | EFT5501 | 29/04/2016 | Coates Artisan | PLAQUES MEMORIAL PARK Plinths for Mounting | -1100.00 | | |
| 140 | EFT5502 | 29/04/2016 | Urban Youth Effect | OTHCUL YOUTHWEEK Music Performances and Workshops | -2700.00 | | |
| 142 | DD1415.1 | 01/04/2016 | Telstra | TELEPHONE Mobiles Various Feb - March 2016 | -40.86 | | PF |
| 143 | DD1442.1 | 22/04/2016 | Water Corporation | WATER CORPORATION Various Department March 2016 | -6863.59 | | |
| 144 | DD1442.2 | 22/04/2016 | Synergy | ELECTRICITY Various Premises Jan - Mar 2016 | -5742.90 | | |
| 145 | DD1461.1 | 29/04/2016 | Telstra | TELEPHONE Landline Various April 2016 | -2218.50 | | PF |

| 146 | DD1461.2 | 29/04/2016 | Synergy | ELECTRICITY Various Department Feb - Apr 2016 | -5283.20 | | |
|-----|----------|------------|---|---|-----------|---|---|
| 147 | DD1470.1 | 29/04/2016 | Origin Energy Retail Limited | NRLC LPG Bulk 23/03/16 | -20823.55 | | |
| 148 | DD1470.2 | 29/04/2016 | Synergy | NRLC ELECTRICITY Mar - Apr 2016 | -20143.45 | | |
| 149 | DD1470.3 | 29/04/2016 | Water Corporation | WATER CORPORATION Various Department Mar -Apr 2016 | -18563.61 | | |
| 150 | DD1472.1 | 29/04/2016 | Origin Energy Retail Limited | NRLC LPG Bulk Supply 25/04/16 | -11732.25 | | |
| 151 | DD1474.1 | 29/04/2016 | Origin Energy Retail Limited | NCP LPG Bulk Supply 02/02/16 | -92.45 | | |
| 152 | 45338 | 08/04/2016 | Sandra May McQueen REIMBURSEMENT Private Works Over Payment of Invoice 5287 | | -200.00 | | R |
| 153 | 45339 | 08/04/2016 | Joanne Gail McWilliams Rates refund for assessment A133400 43 Doney Street NARROGIN WA 6312 | | -382.35 | L | R |
| 154 | 45340 | 08/04/2016 | Irene Caroline Tilbrook | Rates refund for assessment A209900 13 JERSEY STREET NARROGIN WA 6312 | -753.08 | | R |
| 155 | 45341 | 14/04/2016 | Town of Narrogin - Petty Cash- Admin | REIMBURSEMENT Petty Cash CATS, 1/03/16 TO 31/03/16 | -180.00 | | R |
| 156 | 45342 | 19/04/2016 | Narrogin Homecare - Petty Cash | NHC PETTY CASH March 2016 | -140.05 | L | F |
| 157 | 45343 | 21/04/2016 | Town Of Narrogin | TRANSWA COMMISSION March 2016 | -174.07 | | R |
| 158 | 45344 | 21/04/2016 | Western Australian Planning Commission (Department of Planning) | PLAN - CONSULTANT Subdivision Application Fee Lot 25 Federal St | -3044.94 | | |
| | 45345 | 21/04/2016 | Jan Russell Shepherd Rates refund for assessment A179910 15 Florence Avenue NARROGIN WA 6312 | | -268.73 | L | R |
| 159 | 45347 | 26/04/2016 | Narrogin Earthmoving & Concrete Pty Ltd Atf The Mcnab Family Trust AGED DISABILITY ACCESS UPGRADE Federal Street Footpath | | -13530.00 | L | F |
| 161 | 45348 | 28/04/2016 | Narrogin Earthmoving & Concrete Pty Ltd Atf The Mcnab Family Trust AGED DISABILITY ACCESS UPGRADE Motorcycle Parking Bay at Council Car Park | | -2409.00 | L | F |
| 162 | 45349 | 28/04/2016 | Narrogin Earthmoving & Concrete Pty Ltd Atf The Mcnab Family Trust | AGED DISABILITY ACCESS UPGRADE Smith Street Footpath | -1771.00 | L | F |
| 163 | 45350 | 28/04/2016 | Narrogin Earthmoving & Concrete Pty Ltd Atf The Mcnab Family Trust | AGED DISABILITY ACCESS UPGRADE Earl Street Footpath | -9464.40 | L | F |
| 164 | 210416 | 21/04/2016 | Australian Taxation Office | BAS March 2016 | -37111.76 | | |
| 165 | DD1443.1 | 06/04/2016 | AustralianSuper | Superannuation contributions | -411.70 | | |
| 166 | DD1443.2 | 06/04/2016 | BT Super For Life | Superannuation contributions | -230.79 | | |
| 167 | DD1443.3 | 06/04/2016 | Onepath Custodians Pty Ltd | Superannuation contributions | -158.91 | | |
| 168 | DD1443.4 | 06/04/2016 | Sunsuper | Superannuation contributions | -242.98 | | |
| 169 | DD1443.5 | 06/04/2016 | MLC MasterKey | Superannuation contributions | -173.56 | | |
| 170 | DD1443.6 | 06/04/2016 | Care Super | Superannuation contributions | -128.90 | | |
| 171 | DD1443.7 | 06/04/2016 | Colonial First State | Superannuation contributions | -183.71 | | |
| 172 | DD1443.8 | 06/04/2016 | Media Super | Superannuation contributions | -166.25 | | |
| 173 | DD1443.9 | 06/04/2016 | Host Plus | Superannuation contributions | -145.47 | | |
| 174 | DD1444.1 | 20/04/2016 | AustralianSuper | Superannuation contributions | -335.69 | | |
| 175 | DD1444.2 | 20/04/2016 | BT Super For Life | Superannuation contributions | -2168.78 | | |
| 176 | DD1444.3 | 20/04/2016 | MLC Nominees | Payroll deductions | -271.00 | | |
| 177 | DD1444.4 | 20/04/2016 | Onepath Custodians Pty Ltd | Superannuation contributions | -158.91 | | |
| 178 | DD1444.5 | 20/04/2016 | Sunsuper | Superannuation contributions | -242.98 | | |
| 179 | DD1444.6 | 20/04/2016 | MLC MasterKey | Superannuation contributions | -173.56 | | |

| 180 | DD1444.7 | 20/04/2016 | ANZ Australian Staff Superannuation Scheme | Superannuation contributions | -212.34 | |
|-----|-----------|------------|---|------------------------------|------------|---|
| 181 | DD1444.8 | 20/04/2016 | BT Business Super | Superannuation contributions | -48.89 | |
| 182 | DD1444.9 | 20/04/2016 | ANZ Super Advantage | Superannuation contributions | -45.72 | |
| 183 | DD1443.10 | 06/04/2016 | Qsuper | Superannuation contributions | -94.05 | |
| 184 | DD1443.11 | 06/04/2016 | WA Local Government Super Plan | Payroll deductions | -9632.76 | |
| 185 | DD1443.12 | 06/04/2016 | Australian Ethical Superannuation | Superannuation contributions | -1312.10 | |
| 186 | DD1443.13 | 06/04/2016 | MLC Nominees | Superannuation contributions | -287.03 | |
| 187 | DD1443.14 | 06/04/2016 | St Andrews Retirement Plan | Superannuation contributions | -69.09 | |
| 188 | DD1443.15 | 06/04/2016 | Rearden Campbell Superanuation Fund | Superannuation contributions | -184.11 | |
| 189 | DD1443.16 | 06/04/2016 | Concept One Superannuation Plan | Superannuation contributions | -196.52 | |
| 190 | DD1443.17 | 06/04/2016 | Hesta Superannuation | Superannuation contributions | -103.13 | |
| 191 | DD1443.18 | 06/04/2016 | Commonwealth Bank | Superannuation contributions | -286.83 | |
| 192 | DD1444.10 | 20/04/2016 | Colonial First State | Superannuation contributions | -183.71 | |
| 193 | DD1444.11 | 20/04/2016 | Media Super | Superannuation contributions | -166.25 | |
| 194 | DD1444.12 | 20/04/2016 | WA Local Government Super Plan | Payroll deductions | -9976.49 | |
| 195 | DD1444.13 | 20/04/2016 | Rest Superannuation | Superannuation contributions | -64.14 | |
| 196 | DD1444.14 | 20/04/2016 | Qsuper | Superannuation contributions | -139.65 | |
| 197 | DD1444.15 | 20/04/2016 | St Andrews Retirement Plan | Superannuation contributions | -62.99 | |
| 198 | DD1444.16 | 20/04/2016 | Rearden Campbell Superanuation Fund | Superannuation contributions | -184.11 | |
| 199 | DD1444.17 | 20/04/2016 | Colonial First State Investments | Superannuation contributions | -87.63 | |
| 200 | DD1444.18 | 20/04/2016 | Host Plus | Superannuation contributions | -179.61 | |
| 201 | DD1444.19 | 20/04/2016 | Concept One Superannuation Plan | Superannuation contributions | -196.52 | |
| 202 | DD1444.20 | 20/04/2016 | Hesta Superannuation | Superannuation contributions | -109.73 | |
| 203 | DD1444.21 | 20/04/2016 | Commonwealth Bank | Superannuation contributions | -286.83 | |
| | | | | | -511519.05 | |
| | | | | | | • |

| Pay date | Nett Paid | | | |
|--------------|---------------------------------------|---------------------------|------------------------------|------------|
| 6/04/2016 | \$90,323.77 | Cheque Total | \$69,429.38 | 10% |
| 20/04/2016 | \$93,940.81 | EFT Total | \$442,089.67 | 64% |
| -, - , | , | Payroll Total | \$184,264.58 | 26% |
| total | \$184,264.58 | Total | \$695,783.63 | |
| | | | | |
| | | | | |
| F | Funded | Local Suppliers | \$201,494.02 | 29% |
| F PF R | Funded Partially Funded Reimbursement | Local Suppliers Employees | \$201,494.02 \$184,264.58 | 29% 26% |
| PF | Partially Funded | • • | | |
| PF | Partially Funded Reimbursement | • • | | |

10.2.058 MONTHLY FINANCIAL REPORTS – APRIL 2016

File Reference: 12.8.1

Disclosure of Interest: Nil

Applicant: Nil

Previous Item Nos: Nil

Date: 19 May 2016

Author: Rhona Hawkins – Manager Finance

Attachments

• Monthly Financial Report for the period ended April 2016

Background

Council is requested to review the April 2016 Monthly Financial Reports.

Summary

In accordance with the *Local Government Financial Management Regulations (1996), Regulation 34*, the Town is to prepare a monthly Statement of Financial Activity for approval by Council.

Comment

The April 2016 Monthly Financial Reports are presented for review and it is noted that capital expenditure is lower than anticipated but works are expected to be completed by year end.

Consultation

Colin Bastow, Director of Corporate and Community Services

Statutory Environment

Local Government Financial Regulations (1996) (as amended) 22, 32, and 34 apply.

Policy Implications

Nil

Financial Implications

All expenditure has been approved via adoption of the 2015/16 Annual Budget, or resulting from a Council Motion for a budget amendment.

Strategic Implications

Nil

Voting Requirements

Simple Majority

OFFICER'S RECOMMENDATION

That Council:

Receive the April 2016 Monthly Financial Reports as presented.



MONTHLY FINANCIAL REPORT

FOR THE PERIOD ENDED 30 APRIL 2016

TABLE OF CONTENTS

Statement of Financial Activity by Nature and Type

Statement of Financial Activity by Statutory Reporting Progam

| Note 1 | Significant Accounting Policies |
|---------|------------------------------------|
| Note 2 | Graphical Representation |
| Note 3 | Surplus/(Deficit) Position |
| Note 4 | Cash and Investments |
| Note 5 | Major Variances |
| Note 6 | Budget Amendments |
| Note 7 | Receivables |
| Note 8 | Rating Information |
| Note 9 | Grants |
| Note 10 | Cash Backed Reserves |
| Note 11 | Capital Disposals and Acquisitions |

LOCAL GOVERNMENT ACT 1995 LOCAL GOVERNMENT (FINANCIAL MANAGEMENT) REGULATIONS 1996

Note 12

Note 13

Trust

Information on Borrowings

TOWN OF NARROGIN STATEMENT OF FINANCIAL ACTIVITY (Nature or Type) FOR THE PERIOD ENDED 30 APRIL 2016

| | Note | Adopted Annual Budget | Revised Annual Budget 4 | YTD Budget (a) | YTD Actual (b) | Var. \$ (b)-(a) 3 | Var. % (b)-(a)/(b) 300% | |
|--|------|-----------------------------|----------------------------------|----------------------|----------------------|-------------------------|-------------------------------|----------|
| Operating Revenues | | \$ | \$ | \$ | \$ | \$ | % | |
| Grants, Subsidies and Contributions | 9 | 2,314,125 | 2,314,125 | 1,868,159 | 2,189,405 | 321,246 | 15% | • |
| Profit on Asset Disposal | 11 | 4,130 | 4,130 | 3,430 | 1,214 | (2,216) | (183%) | 1 |
| Fees and Charges | | 1,404,129 | 1,404,129 | 1,275,616 | 1,382,714 | 107,098 | 8% | 1 |
| Interest Earnings | | 131,800 | 131,800 | 112,060 | 189,309 | 77,249 | 41% | A |
| Other Revenue | | 155,000 | 155,000 | 129,160 | 117,074 | (12,086) | (10%) | |
| Total (Excluding Rates) | | 4,009,184 | 4,009,184 | 3,388,425 | 3,879,715 | 491,290 | | |
| Operating Expense | | | | | | | | 1 |
| Employee Costs | | (3,930,336) | (3,930,336) | (3,289,200) | (2,934,669) | 354,531 | 12% | ▼ |
| Materials and Contracts | | (3,724,392) | (3,724,392) | (3,110,359) | (3,437,292) | (326,933) | (10%) | 1 |
| Utilities Charges | | (669,822) | (669,822) | (574,566) | (530,375) | 44,191 | 8% | 1 |
| Depreciation (Non-Current Assets) | | (1,324,892) | (1,324,892) | (1,104,010) | (1,059,007) | 45,003 | 4% | 1 |
| Interest Expenses | | (44,846) | (44,846) | (37,360) | (29,636) | 7,724 | 26% | 1 |
| Insurance Expenses | | (187,334) | (187,334) | (186,475) | (192,862) | (6,387) | (3%) | 1 |
| Loss on Asset Disposal | 11 | (63,735) | (63,735) | (53,080) | (60,861) | (7,781) | (13%) | 1 |
| Other Expenditure | | (215,034) | (215,034) | (205,364) | (159,548) | 45,816 | 29% | ▼ |
| Total | | (10,160,390) | (10,160,390) | (8,560,414) | (8,404,250) | 156,164 | | 1 |
| Funding Balance Adjustment | | | | | | | | 1 |
| Add Back Depreciation | | 1,324,892 | 1,324,892 | 1,104,010 | 1,059,007 | (45,003) | (4%) | 1 |
| Adjust (Profit)/Loss on Asset Disposal | 11 | 59,605 | 59,605 | 49,650 | 59,647 | 9,997 | 17% | 1 |
| Movement in Leave Reserve (Added Back) | | 0 | 0 | 0 | 5,908 | 5,908 | 100% | 1 |
| Net Operating (Ex. Rates) | | (4,766,709) | (4,766,709) | (4,018,329) | (3,399,972) | 618,356 | | |
| Capital Revenues | | | | | | | | 1 |
| Grants, Subsidies and Contributions | 9 | 869,088 | 869,088 | 724,220 | 5,936,314 | 5,212,094 | 88% | |
| Proceeds from Disposal of Assets | 11 | 247,000 | 247,000 | 227,000 | 199,932 | (27,068) | (14%) | |
| Proceeds from New Debentures | 13 | 450,000 | 450,000 | 450,000 | 0 | (450,000) | (100%) | ▼ |
| Proceeds from Sale of Investments | | 0 | 0 | 0 | 0 | 0 | | 1 |
| Proceeds from Advances | | 0 | 0 | 0 | 0 | 0 | | 1 |
| Self-Supporting Loan Principal | | 0 | 0 | 0 | 0 | 0 | | 1 |
| Transfer from Reserves | 10 | 2,906,885 | 2,906,885 | 0 | 0 | 0 | | 1 |
| Total | | 4,472,973 | 4,472,973 | 1,401,220 | 6,136,246 | 4,735,026 | | 1 |
| Capital Expenses | | | | | | | | 1 |
| Land and Buildings | 11 | (1,247,879) | (1,247,879) | (365,000) | (120,721) | 244,279 | 202% | ▼ |
| Plant and Equipment | 11 | (589,848) | (589,848) | (469,848) | (533,190) | (63,342) | (12%) | A |
| Furniture and Equipment | 11 | (63,000) | (63,000) | (55,000) | (22,663) | 32,337 | 143% | ▼ |
| Infrastructure Assets - Roads | 11 | (459,252) | (459,252) | (459,252) | (261,713) | 197,539 | 75% | ▼ |
| Infrastructure Assets - Footpaths | 11 | (50,000) | (50,000) | (50,000) | 0 | 50,000 | 100% | ▼ |
| Infrastructure Assets - Drainage | 11 | (50,000) | (50,000) | (50,000) | (18,688) | 31,312 | 168% | ▼ |
| Infrastructure Assets - Other | 11 | (1,308,472) | (1,308,472) | (363,472) | (444,465) | (80,993) | (18%) | A |
| Repayment of Debentures | 13 | (144,809) | (144,809) | (86,115) | (86,955) | (840) | (1%) | 1 |
| Transfer to Reserves | 10 | (733,990) | (733,990) | (725,650) | (75,745) | 649,905 | 858% | ▼ |
| Total | | (4,647,250) | (4,647,250) | (2,624,337) | (1,564,140) | 1,060,197 | | 1 |
| Net Capital | | (174,277) | (174,277) | (1,223,117) | 4,572,106 | 5,795,223 | | |
| Total Net Operating + Capital | | (4,940,986) | (4,940,986) | (5,241,446) | 1,172,133 | 6,413,579 | | |
| Rate Revenue | | 2 202 160 | 2 202 170 | 2 202 020 | 2 220 750 | (E4.054) | (20/2 | |
| Opening Funding Surplus(Deficit) | | 3,293,160 | 3,293,160 1,650,598 | 3,293,030 | 3,238,759 | (54,271) | (2%) | |
| opening runuing out plus(Deficit) | | 1,647,827 | 1,050,598 | 1,650,598 | 1,650,598 | 0 | 0% | |
| Closing Funding Surplus(Deficit) | 3 | 1 | 2,772 | (297,818) | 6,061,491 | 6,359,308 | | |

TOWN OF NARROGIN STATEMENT OF FINANCIAL ACTIVITY (Statutory Reporting Program) FOR THE PERIOD ENDED 30 APRIL 2016

| | Note | Adopted Annual Budget | Revised Annual Budget 4 | YTD Budget (a) | YTD Actual (b) | Var. \$ (b)-(a) | Var. % (b)-(a)/(b) 300% | Var |
|---|----------|-----------------------------|----------------------------------|------------------------|------------------------|---------------------|-------------------------------|------------------|
| Operating Revenues | 11000 | \$ | \$ | \$ | \$ | \$ | % | |
| Governance | | 5,100 | 5,100 | 80 | 462,589 | 462,509 | 100% | |
| General Purpose Funding | | 783,915 | 783,915 | 606,144 | 708,011 | 101,867 | 14% | \blacktriangle |
| Law, Order and Public Safety | | 31,500 | 31,500 | 28,210 | 39,584 | 11,374 | 29% | |
| Health | | 7,500 | 7,500 | 6,830 | 4,788 | (2,042) | (43%) | |
| Education and Welfare | | 1,402,564 | 1,402,564 | 1,169,775 | 6,551,170 | 5,381,395 | 82% | |
| Housing Community Amenities | | 7,800 974,121 | 7,800 974,121 | 6,500 910,381 | 6,600 916,524 | 100 6,143 | 2% 1% | |
| Recreation and Culture | | 922,139 | 922,139 | 765,065 | 356,815 | (408,250) | (114%) | \blacksquare |
| Transport | | 459,156 | 459,156 | 382,610 | 427,789 | 45,179 | 11% | \blacktriangle |
| Economic Services | | 231,401 | 231,401 | 192,830 | 230,871 | 38,041 | 16% | \blacktriangle |
| Other Property and Services | | 53,076 | 53,076 | 44,220 | 111,288 | 67,068 | 60% | A |
| Total (Excluding Rates) | | 4,878,272 | 4,878,272 | 4,112,645 | 9,816,029 | 5,703,384 | | |
| Operating Expense | | (4 (50 400) | (4.650.400) | (4.40.454) | (4.40.4.505) | 201011 | 2501 | _ |
| Governance | | (1,658,132) | (1,658,132) | (1,419,451) | (1,134,537) | 284,914 | 25% | X |
| General Purpose Funding Law, Order and Public Safety | | (166,081) (261,860) | (166,081) (261,860) | (139,228) (220,222) | (164,729) (190,081) | (25,501) 30,141 | (15%) 16% | |
| Health | | (125,838) | (125,838) | (105,572) | (83,469) | 22,103 | 26% | |
| Education and Welfare | | (1,503,469) | (1,503,469) | (1,258,062) | (2,254,755) | (996,693) | (44%) | lack |
| Housing | | 0 | 0 | (354) | 0 | 354 | 100% | - |
| Community Amenities | | (1,261,878) | (1,261,878) | (1,053,424) | (913,431) | 139,993 | 15% | ▼ |
| Recreation and Culture | | (2,567,973) | (2,567,973) | (2,170,629) | (2,101,528) | 69,101 | 3% | |
| Transport | | (1,517,366) | (1,517,366) | (1,265,737) | (1,136,539) | 129,198 | 11% | ▼ |
| Economic Services | | (1,017,699) | (1,017,699) | (848,027) | (525,852) | 322,175 | 61% | ▼ |
| Other Property and Services | | (80,093) | (80,093) | (79,708) | 100,671 | 180,379 | (179%) | |
| Total | | (10,160,390) | (10,160,390) | (8,560,414) | (8,404,249) | 156,164 | | |
| Funding Balance Adjustment Add back Depreciation | | 1,324,892 | 1,324,892 | 1,104,010 | 1,059,007 | (45,003) | (4%) | |
| Adjust (Profit)/Loss on Asset Disposal | 10 | 59,605 | 59,605 | 49,650 | 59,647 | 9,997 | 17% | |
| Movement in Leave Reserve (Added Back) | 10 | 0 | 0 | 0 | 5,908 | 5,908 | 100% | |
| Net Operating (Ex. Rates) | | (3,897,621) | (3,897,621) | (3,294,109) | 2,536,343 | 5,830,452 | | |
| Capital Revenues | | | | | | | | |
| Proceeds from Disposal of Assets | 10 | 247,000 | 247,000 | 227,000 | 199,932 | (27,068) | (14%) | |
| Proceeds from New Debentures | 12 | 450,000 | 450,000 | 450,000 | 0 | (450,000) | (100%) | ▼ |
| Proceeds from Sale of Investments | | 0 | 0 | 0 | 0 | 0 | | |
| Proceeds from Advances | | 0 | 0 | 0 | 0 | 0 | | |
| Self-Supporting Loan Principal | | 0 | 0 | 0 | 0 | 0 | | |
| Transfer from Reserves | 9 | 2,906,885 | 2,906,885 | 0 | 0 | 0 | | |
| Total | 1 | 3,603,885 | 3,603,885 | 677,000 | 199,932 | (477,068) | | |
| Capital Expenses Land and Buildings | 10 | (1 247 070) | (1 247 070) | (265,000) | (120.724) | 244 270 | 2020/ | |
| Plant and Equipment | 10 10 | (1,247,879) (589,848) | (1,247,879) (589,848) | (365,000) (469,848) | (120,721) (533,190) | 244,279 (63,342) | 202% (12%) | |
| Furniture and Equipment | 10 | (63,000) | (63,000) | (55,000) | (22,663) | 32,337 | 143% | |
| Infrastructure Assets - Roads | 10 | (459,252) | (459,252) | (459,252) | (261,713) | 197,539 | 75% | • |
| Infrastructure Assets - Footpaths | 10 | (50,000) | (50,000) | (50,000) | 0 | 50,000 | 100% | ▼ |
| Infrastructure Assets - Drainage | 10 | (50,000) | (50,000) | (50,000) | (18,688) | 31,312 | 168% | ▼ |
| Infrastructure Assets - Other | 10 | (1,308,472) | (1,308,472) | (363,472) | (444,465) | (80,993) | (18%) | ▲ |
| Repayment of Debentures | 12 | (144,809) | (144,809) | (86,115) | (86,955) | (840) | (1%) | _ |
| Transfer to Reserves | 9 | (733,990) | (733,990) | (725,650) | (75,745) | 649,905 | 858% | ▼ |
| Total | | (4,647,250) | (4,647,250) | (2,624,337) | (1,564,140) | 1,060,197 | | |
| Net Capital | | (1,043,365) | (1,043,365) | (1,947,337) | (1,364,208) | 583,129 | | |
| Total Net Operating + Capital | | (4,940,986) | (4,940,986) | (5,241,446) | 1,172,135 | 6,413,580 | | |
| Rate Revenue Opening Funding Surplus(Deficit) | | 3,293,160 1,647,827 | 3,293,160 1,650,598 | 3,293,030 1,650,598 | 3,238,759 1,650,598 | (54,271) | (2%) 0% | |
| opening I unumg out plus(Deficit) | | 1,047,027 | 1,050,598 | 1,030,398 | 1,050,598 | | U%0 | |
| Closing Funding Surplus(Deficit) | 3 | 1 | 2,772 | (297,818) | 6,061,492 | 6,359,310 | | |

TOWN OF NARROGIN NOTES TO THE STATEMENT OF FINANCIAL ACTIVITY FOR THE PERIOD ENDED 30 APRIL 2016

1. SIGNIFICANT ACCOUNTING POLICIES

financial activity are:

(a) Basis of Accounting

This statement is a special purpose financial report, prepared in accordance with applicable Australian Australian Accounting Standards, other mandatory professional reporting requirements and the Local Government Act 1995 (as amended) and accompanying regulations (as amended).

(b) The Local Government Reporting Entity

All Funds through which the Council controls resources to carry on its functions have been included in this statement.

In the process of reporting on the local government as a single unit, all transactions and balances between those funds (for example, loans and transfers between Funds) have been eliminated.

All monies held in the Trust Fund are excluded from the statement, but a separate statement of those monies appears at Note 12.

(c) Rounding Off Figures

All figures shown in this statement are rounded to the nearest dollar.

(d) Rates, Grants, Donations and Other Contributions

Rates, grants, donations and other contributions are recognised as revenues when the local government obtains control over the assets comprising the contributions. Control over assets acquired from rates is obtained at the commencement of the rating period or, where earlier, upon receipt of the rates.

(e) Goods and Services Tax

In accordance with recommended practice, revenues, expenses and assets capitalised are stated net of any GST recoverable. Receivables and payables are stated inclusive of applicable GST.

(f) Cash and Cash Equivalents

Cash and cash equivalents comprise cash at bank and in hand and short-term deposits that are readily convertible to known amounts of cash and which are subject to an insignificant risk of changes in value.

For the purposes of the Cash Flow Statement, cash and cash equivalents consist of cash and cash equivalents as defined above, net of outstanding bank overdrafts. Bank overdrafts are included as short-term borrowings in current liabilities.

(g) Trade and Other Receivables

Trade receivables, which generally have 30 - 90 day terms, are recognised initially at fair value and subsequently measured at amortised cost using the effective interest rate method, less any allowance for uncollectible amounts.

Collectability of trade receivables is reviewed on an ongoing basis. Debts that are known to be uncollectible are written off when identified. An allowance for doubtful debts is raised when there is objective evidence that they will not be collectible.

(h) Inventories

General

Inventories are valued at the lower of cost and net realisable value. Net realisable value is the estimated selling price in the ordinary course of business less the estimated costs of completion and the estimated costs of necessary to make the sale.

Inventories held from trading are classified as current even if not expected to be realised in the next 12 months.

TOWN OF NARROGIN NOTES TO THE STATEMENT OF FINANCIAL ACTIVITY FOR THE PERIOD ENDED 30 APRIL 2016

1. SIGNIFICANT ACCOUNTING POLICIES (Continued)

Land Held for Resale

Land purchased for development and/or resale is valued at the lower of the cost and net realisable value. Cost includes the cost of acquisition, development and interest incurred on the financing of that land during its development. Interest and holding charges incurred after development is complete are recognised as expenses.

Revenue arising from the sale of property is recognised in the operating statement as at the time of signing a binding contract of sale.

Land held for resale is classified as current except where it is held as non-current based on Council's intentions to release for sale.

(i) Fixed Assets

All assets are initially recognised at cost. Cost is determined as the fair value of the assets given as consideration plus costs incidental to the acquisition. For assets acquired at no cost or for nominal consideration, cost is determined as fair value at the date of acquisition. The cost of non-current assets constructed by the local government includes the cost of all materials used in the construction, direct labour on the project and an appropriate proportion of variable and fixed overhead.

Certain asset classes may be revalued on a regular basis such that the carrying values are not materially different from fair value. Assets carried at fair value are to be revalued with sufficient regularity to ensure the carrying amount does not differ materially from that determined using fair value at reporting date.

(j) Depreciation of Non-Current Assets

All non-current assets having a limited useful life are systematically depreciated over their useful lives in a manner which reflects the consumption of the future economic benefits embodied in those assets.

Depreciation is recognised on a straight-line basis, using rates which are reviewed each reporting period. Major depreciation rates and periods are:

Buildings50 to 100 yearsFurniture and Equipment10 yearsPlant and Equipment5 to 15 years

Sealed roads and streets

clearing and earthworks not depreciated construction/road base 50 years

original surfacing and major re-surfacing

- bituminous seals 20 years

Gravel roads

clearing and earthworksnot depreciatedconstruction/road base50 yearsgravel sheet12 years

Formed roads (unsealed)

clearing and earthworks not depreciated construction/road base 50 years Footpaths - slab 40 years

Capitalisation Threshold

Plant, Property and Equipment (excluding Buildings) items to 5,000 or greater, and Building and Infrastructure items to 10,000 or greater.

1. SIGNIFICANT ACCOUNTING POLICIES (Continued)

(k) Trade and Other Payables

provided to the local government prior to the end of the financial year that are unpaid and arise when the Shire becomes obliged to make future payments in respect of the purchase of these goods and services. The amounts are unsecured and are usually paid within 30 days of recognition.

(l) Employee Benefits

The provisions for employee benefits relates to amounts expected to be paid for long service leave,

- (i) Wages, Salaries, Annual Leave and Long Service Leave (Short-term Benefits) be settled within 12 months represents the amount the Shire has a present obligation to pay resulting from employees services provided to balance date. The provision has been calculated at nominal amounts based on remuneration rates the Shire expects to pay and includes related on-costs.
- (ii) Annual Leave and Long Service Leave (Long-term Benefits)

 The liability for long service leave is recognised in the provision for employee benefits and measured as the the reporting date using the project unit credit method. Consideration is given to expected future wage and salary levels, experience of employee departures and periods of service. Expected future payments are discounted using market yields at the reporting date on national government bonds with terms to maturity and currency that match as closely as possible, the estimated future cash outflows. Where the Shire does not have the unconditional right to defer settlement beyond 12 months, the liability is recognised as a current liability.

(m) Interest-bearing Loans and Borrowings

All loans and borrowings are initially recognised at the fair value of the consideration received less directly attributable transaction costs.

After initial recognition, interest-bearing loans and borrowings are subsequently measured at amortised cost using the effective interest method. Fees paid on the establishment of loan facilities that are yield related are included as part of the carrying amount of the loans and borrowings.

(n) Borrowing Costs

Borrowing costs are recognised as an expense when incurred except where they are directly attributable capitalised as part of the cost of the particular asset.

Provisions are recognised when: The council has a present legal or constructive obligation as a result of past events; it is more likely than not that an outflow of resources will be required to settle the obligation; and the amount has been reliably estimated. Provisions are not recognised for future operating losses. is determined by considering the class of obligations as a whole. A provision is recognised even if the likelihood of an outflow with respect to any one of item included in the same class of obligations may be small.

(o) Current and Non-Current Classification

In the determination of whether an asset or liability is current or non-current, consideration is given to the time when each asset or liability is expected to be settled. The asset or liability is classified as current if it is expected to be settled within the next 12 months, being the Council's operational cycle. In the case of liabilities where Council does not have the unconditional right to defer settlement beyond 12 months, such as vested long service leave, the liability is classified as current even if not expected to be settled within the next 12 months. Inventories held for trading are classified as current even if not expected to be realised in the next 12 months except for land held for resale where it is held as non current based on Council's intentions to release for sale.

(p) Nature or Type Classifications

Rates

All rates levied under the Local Government Act 1995. Includes general, differential, specific area rates, minimum rates, interim rates, back rates, ex-gratia rates, less discounts offered. Exclude administration fees, interest on instalments, interest on arrears, service charges and sewerage rates.

Operating Grants, Subsidies and Contributions

Refer to all amounts received as grants, subsidies and contributions that are not non-operating grants.

1. SIGNIFICANT ACCOUNTING POLICIES (Continued)

(p) Nature or Type Classifications (Continued)

Non-Operating Grants, Subsidies and Contributions

Amounts received specifically for the acquisition, construction of new or the upgrading of non-current assets paid to a local government, irrespective of whether these amounts are received as capital grants, subsidies, contributions or donations.

Profit on Asset Disposal

Profit on the disposal of assets including gains on the disposal of long term investments. Losses are disclosed under the expenditure classifications.

Fees and Charges

Revenues (other than service charges) from the use of facilities and charges made for local government services, sewerage rates, rentals, hire charges, fee for service, photocopying charges, licences, sale of goods or information, fines, penalties and administration fees. Local governments may wish to disclose more detail such as rubbish collection fees, rental of property, fines and penalties, other fees and charges.

Service Charges

Service charges imposed under Division 6 of Part 6 of the Local Government Act 1995. Regulation 54 of the Local Government (Financial Management) Regulations 1996 identifies these are television and radio broadcasting, underground electricity and neighbourhood surveillance services. Exclude rubbish removal charges. Interest and other items of a similar nature received from bank and investment accounts, interest on rate installments, interest on rate arrears and interest on debtors.

Interest Earnings

Interest and other items of a similar nature received from bank and investment accounts, interest on rate instalments, interest on rate arrears and interest on debtors.

Other Revenue / Income

Other revenue, which can not be classified under the above headings, includes dividends, discounts, rebates etc.

Employee Costs

All costs associate with the employment of person such as salaries, wages, allowances, benefits such as vehicle and housing, superannuation, employment expenses, removal expenses, relocation expenses, worker's compensation insurance, training costs, conferences, safety expenses, medical examinations, fringe benefit tax, etc.

Materials and Contracts

All expenditures on materials, supplies and contracts not classified under other headings. These include supply of goods and materials, legal expenses, consultancy, maintenance agreements, communication expenses, advertising expenses, membership, periodicals, publications, hire expenses, rental, leases, postage and freight etc. Local governments may wish to disclose more detail such as contract services, consultancy, information technology, rental or lease expenditures.

Utilities (Gas, Electricity, Water, etc.)

Expenditures made to the respective agencies for the provision of power, gas or water. Exclude expenditures incurred for the reinstatement of roadwork on behalf of these agencies.

Insurance

All insurance other than worker's compensation and health benefit insurance included as a cost of employment.

Loss on asset disposal

Loss on the disposal of fixed assets.

Depreciation on non-current assets

Depreciation expense raised on all classes of assets.

1. SIGNIFICANT ACCOUNTING POLICIES (Continued)

(p) Nature or Type Classifications (Continued)

Interest expenses

Interest and other costs of finance paid, including costs of finance for loan debentures, overdraft accommodation and refinancing expenses.

Other expenditure

Statutory fees, taxes, provision for bad debts, member's fees or levies including WA Fire Brigade Levy and State taxes. Donations and subsidies made to community groups.

(q) Statement of Objectives

In order to discharge its responsibilities to the community, the Council has developed a set of operational and financial objectives. These objectives have been established both on an overall basis and for each of its broad activities/programs.

Council operations as disclosed in this statement encompass the following service orientated activities/programs:

GOVERNANCE

Members of Council, Civic Functions, Executive Support, Human Resources & Payroll, Security Services, Administration Support, Records Management, Information Technology and Financial Control.

GENERAL PURPOSE FUNDING

All Rate Revenue and Penalties, General Purpose Grant, Pensioners Deferred Rates Grant and Interest Revenue.

LAW, ORDER, PUBLIC SAFETY

Fire Prevention, Animal Control, General Ranger Services, Emergency Services.

HEALTH

Maternal and Infant Health, Preventative Services (Immunisation), Inspections, Pest Control.

HOUSING

The Town does not have any staff or other residential housing.

COMMUNITY AMENITIES

Sanitation Household Refuse, Refuse Site, Sewerage, Protection of the Environment, Town Planning, Cemeteries, Bus Shelters.

RECREATION AND CULTURE

Public Halls and Civic Centres, Aquatic Centre, Beaches, Recreation Grounds (Active and Passive), Arts, Leisure Development, Libraries, Museum, Arts Centre.

TRANSPORT

Road Maintenance, Footpaths, Bridges, Street Trees, Street Lighting, Cycle ways, Vehicle Crossovers, Depots, Parking.

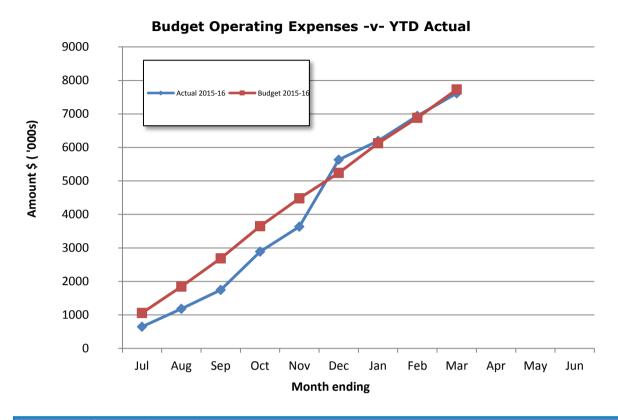
ECONOMIC SERVICES

Rural Services, Tourism, Building Control, Economic Development.

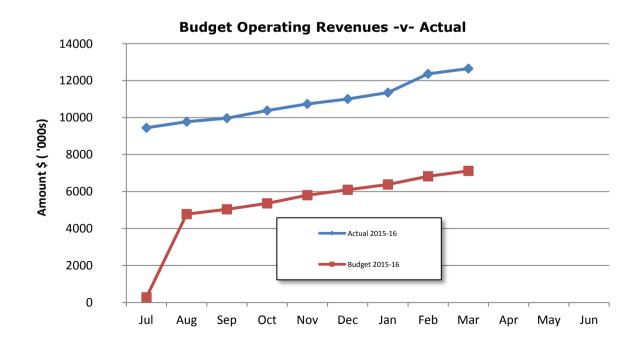
OTHER PROPERTY & SERVICES

Private Works, Stocks and Miscellaneous Items.

Note 2 - Graphical Representation - Source Statement of Financial Activity

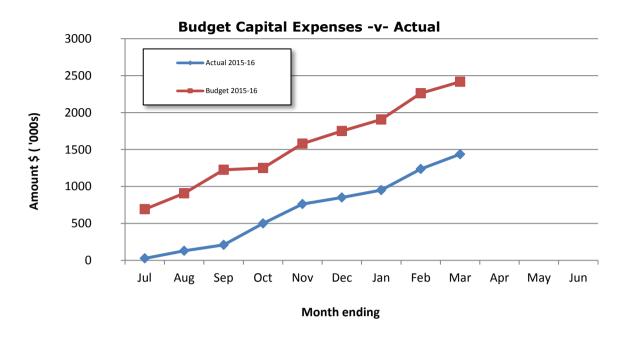


Comments/Notes - Operating Expenses



Comments/Notes - Operating Revenues

Note 2 - Graphical Representation - Source Statement of Financial Activity



Comments/Notes - Capital Expenses

Note 3: SURPLUS/(DEFICIT) POSITION

| _ | | - |
|-----|--------|--------|
| (Tr | ırrent | Assets |

Cash Unrestricted Cash Restricted

Receivables - Rates and Rubbish, ESL, Excess Rates

Receivables -Other

Less: Current Liabilities

Payables Loan Liability Provisions

Net Current Asset Position

Less: Cash Restricted

Add Back: Component of Leave Liability not

Required to be funded

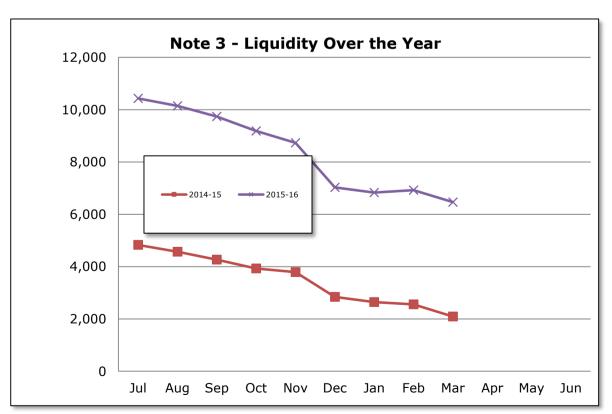
Add Back: Current Loan Liability

Adjustment for Trust Transactions Within Muni

Net Current Funding Position

| | 1 0311110-3 | urpius (Negat | ive-belieft) |
|------|-------------|---------------|------------------|
| • | | | |
| | 30/04/2016 | 31/03/2016 | 30/04/2015 |
| | | | Same Period Last |
| Note | This Period | Last Period | Year |
| | \$ | \$ | \$ |
| | | | |
| 4 | 5,917,289 | 6,202,664 | 1,827,367 |
| 4 | 4,243,545 | 4,167,800 | 2,596,408 |
| 7 | 316,671 | 358,944 | 268,750 |
| 7 | 251,107 | 356,416 | 355,881 |
| | 10,728,611 | 11,085,824 | 5,048,406 |
| | | | |
| | | | |
| | (307,576) | (330,434) | (261,932) |
| | (57,855) | (61,341) | (56,873) |
| | (448,020) | (448,020) | (425,541) |
| | (813,451) | (839,795) | (744,346) |
| | | | |
| | 9,915,160 | 10,246,029 | 4,304,060 |
| | | | |
| | (4,243,545) | (4,167,800) | (2,596,408) |
| | | | |
| | 332,021 | 326,113 | 214,342 |
| | 57,855 | 61,341 | 56,873 |
| | 0 | 0 | 0 |
| | | | |
| | 6,061,492 | 6,465,684 | 1,978,868 |
| | | | |

Positive=Surplus (Negative=Deficit)



Comments - Net Current Funding Position

The Net Current Funding Position above includes Karinya Grant funds of \$3,975,741. The adjusted position is therefore \$2,085,751.

Note 4: CASH AND INVESTMENTS

| | Interest | Unrestricted | Restricted | Trust | Total | Institution | Maturity |
|---|----------|---|------------|--------|---|-------------|------------|
| | Rate | \$ | \$ | \$ | Amount \$ | | Date |
| (a) Cash Deposits Municipal Account Cash Floats - Admin Library Homecare NRLC - Till 1 Refuse Site Caravan Park Petty Cash - Admin Library | 1.75% | 1,938,807 1,200 150 100 0 100 100 300 200 | | | 1,938,807 1,200 150 100 0 100 100 300 200 | NAB | On-Call |
| Homecare CATS Reserve Account Trust Account | 1.75% | 350 240 | | 99,389 | 350 240 0 99,389 | NAB NAB | On-Call |
| (b) Term Deposits Karinya Grant - Restricted Reserve Term Deposit | 2.84% | 3,975,741 | 4,243,545 | | 3,975,741 4,243,545 0 0 | NAB | 27/05/2016 |
| (c) Investments | | | | | | | |
| Total | | 5,917,289 | 4,243,545 | 99,389 | 10,260,222 | | |

Comments/Notes - Investments

Note 5: MAJOR VARIANCES

Comments/Reason for Variance

5.1 OPERATING REVENUE (EXCLUDING RATES) - PROGRAM

5.1.1 GOVERNANCE

Permanent - Reimbursement income higher than anticipated due to Shire of Cuballing reimbursement for LG Dinner and CEO purchase of mobile phone.

Permanent - Insurance rebates for Advertising \$703, Wages Adjustment \$6,302, Claims Experience \$1,920, Valuation Costs \$20,500, and 2014/15 Surplus \$21,409

Permanent - Grant received for Amalgamation/Merger \$400,000

5.1.2 GENERAL PURPOSE FUNDING

Permanent - Reimbursement of debt collection is higher than anticipated.

5.1.3 LAW, ORDER AND PUBLIC SAFETY

Permanent - Fire prevention fines and penalties higher than expected.

Permanent - State Emergency Management Committee Grant \$10,000.

5.1.4 HEALTH

Permanent - Regulatory Fees and Charges and Penalties are lower than anticipated for this time of year.

5.1.5 EDUCATION AND WELFARE

Permanent - Grant Funding for the Dementia Wing at Narrogin Cottage Homes \$5,137,000

5.1.6 HOUSING

Nil

5.1.7 COMMUNITY AMENITIES

Nil

5.1.8 RECREATION AND CULTURE

Timing - Budget for grant income for Skate Park and Hockey Upgrade, not received as per budget.

5.1.9 TRANSPORT

Permanent - Roads to Recovery funds higher than anticipated \$67,120

5.1.10 ECONOMIC SERVICES

Permanent - Building Licence fees are higher than expected.

Permanent - Contribution from Caravan Park caretakers for rent \$10,000

Permanent - Fees and charges from Caravan Park higher due to more patronage.

5.1.11 OTHER PROPERTY AND SERVICES

Permanent - More private works has been carried out.

Note 5: MAJOR VARIANCES

Comments/Reason for Variance

5.2 OPERATING EXPENSES - PROGRAM

5.2.1 GOVERNANCE

Timing - Expenditure on Structural Reform (Merger) lower than anticipated.

5.2.2 GENERAL PURPOSE FUNDING

Permanent - Annual and Long Service Leave payout for previous Finance Officer - Rates.

Permanent - Debt collection expenses are higher than anticipated but offset by income reimbursement.

5.2.3 LAW, ORDER AND PUBLIC SAFETY

Timing - ESL payable on Town Buildings has not be paid as yet.

Timing - Fire Prevention salaries and wages is lower than expected.

Timing - Maintenance at the Animal Pound has occurred earlier than expected.

5.2.4 HEALTH

Timing - Health Salaries and Wages lower than budgetted.

5.2.5 EDUCATION AND WELFARE

Timing - Expenditure under the Home and Community Care Program is lower than anticipated.

Timing - Expenditure under the Home Care Packages is lower than anticipated.

Permanent - Partial funds paid to Karinya \$1,200,000

5.2.6 HOUSING

Nil

5.2.7 COMMUNITY AMENITIES

Timing - Waste disposal expenditure is lower than expected due to not receiving the Contractors invoices prior to closing off for the month.

Timing - Townscape expenditure has not occurred as per budget.

5.2.8 RECREATION AND CULTURE

Permanent - Salaries and wages paid to Leisure centre staff.

Timing - Expenditure on Utilities at the Leisure centre are lower than expected.

5.2.9 TRANSPORT

Timing - Maintenance expenditure on Roads is lower than anticipated.

5.2.10 ECONOMIC SERVICES

Timing - Caravan Park maintenance is lower than expected.

Timing - TAFE Project expenditure is lower than expected.

5.2.11 OTHER PROPERTY AND SERVICES

Timing - due to Public Works Overheads and Plant Operation Costs this will be rectified.

Note 5: MAJOR VARIANCES

Comments/Reason for Variance

5.3 CAPITAL REVENUE

5.3.1 PROCEEDS FROM DISPOSAL OF ASSETS

Nil

5.3.2 PROCEEDS FROM NEW DEBENTURES

Nil

5.3.3 PROCEEDS FROM SALE OF INVESTMENT

Nil

5.3.4 PROCEEDS FROM ADVANCES

Nil

5.3.5 SELF-SUPPORTING LOAN PRINCIPAL

Nil

5.3.6 TRANSFER FROM RESERVES (RESTRICTED ASSETS)

Timing - Reserve transfers will be completed as part of the end of year processes.

Note 5: MAJOR VARIANCES

Comments/Reason for Variance

5.4 CAPITAL EXPENSES

5.4.1 LAND HELD FOR RESALE

Nil

5.4.2 LAND AND BUILDINGS

Nil

5.4.3 PLANT AND EQUIPMENT

Nil

5.4.4 TOOLS

Nil

5.4.5 FURNITURE AND EQUIPMENT

Nil

5.4.6 INFRASTRUCTURE ASSETS - ROADS

Nil

5.4.7 INFRASTRUCTURE ASSETS - FOOTPATHS

Ni

5.4.9 INFRASTRUCTURE ASSETS - DRAINAGE

Nil

5.4.10 INFRASTRUCTURE ASSETS - PARKS AND OVALS

Nil

5.4.11 INFRASTRUCTURE ASSETS - OTHER

Nil

5.4.12 PURCHASES OF INVESTMENT

Nil

5.4.13 REPAYMENT OF DEBENTURES

Nil

5.4.14 ADVANCES TO COMMUNITY GROUPS

Nil

5.4.15 TRANSFER TO RESERVES (RESTRICTED ASSETS)

Timing - Reserve transfers will be completed as part of the end of year processes.

5.5 OTHER ITEMS

Nil

5.5.1 RATE REVENUE

Nil

5.5.2 OPENING FUNDING SURPLUS(DEFICIT)

Nil

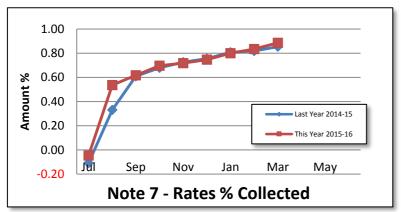
Note 6: BUDGET AMENDMENTS/VARIATION TO SURPLUS/(DEFICIT)

Amendments to original budget since budget adoption. Surplus/(Deficit)

| | Description | Council Resolution | Classification | No Change - (Non Cash Items) Adjust. | Increase in Available Cash | Decrease in Available Cash | Amended Budget Running Balance |
|---------------------|--|-----------------------|--------------------------|---|----------------------------------|----------------------------------|---|
| | | | | \$ | \$ | \$ | \$ |
| | Budget Adoption | | Opening Surplus(Deficit) | | | | 1 |
| | Variation between adopted budget opening position and actual | | Opening Surplus(Deficit) | | 2,771 | | 2,772 |
| | | | Opening Surplus(Deficit) | | | | 2,772 |
| Closing Fund | ing Surplus (Deficit) | | | 0 | 2,771 | 0 | 2,772 |

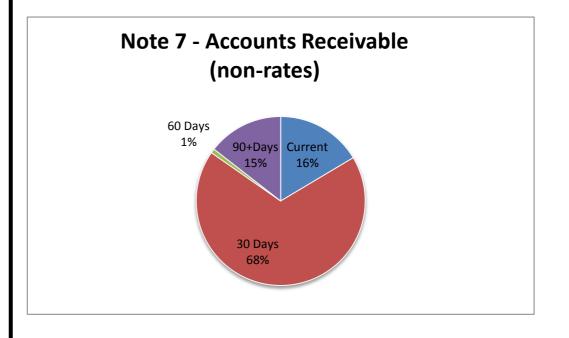
Note 7: RECEIVABLES

| Receivables - Rates and Rubbish | Current 30/04/16 | |
|--|------------------|----------|
| | \$ | |
| Previous Year | 330,637 | |
| Rates Levied this year (YTD) | 3,292,120 | (Note 8) |
| Movement in Excess Rates | (53,361) | |
| Domestic Refuse Collection Charges | 388,848 | |
| Domestic Services (Additional) | 3,377 | |
| Commercial Collection Charge | 41,280 | |
| Commercial Collection Charge (Additional) | 44,604 | |
| Total Rates and Rubbish (YTD) | 3,716,868 | |
| <u>Less</u> Collections to date | (3,624,668) | |
| Equals Outstanding | 422,837 | |
| Net Rates Collectable | | |
| % Collected | 89.55% | |
| Pensioner Deferred Rates | (101,595) | |
| Pensioner Deferred ESL | | |
| rensioner Deferred ESL | (4,570) | |
| Total Rates and Rubbish, ESL, Excess Rates | 316,671 | (Note 3) |



Comments/Notes - Receivables Rates and Rubbish

| Receivables - Sundry Debtors | Current | 30 Days | 60 Days | 90+Days | | | | | | | |
|--|---------|-----------------|----------------|----------|--|--|--|--|--|--|--|
| | \$ | \$ | \$ | \$ | | | | | | | |
| | 40,121 | 166,564 | 2,034 | 35,348 | | | | | | | |
| Total Outstanding | | | _ | 244,067 | | | | | | | |
| Amounts shown above include GST (where applicable) | | | | | | | | | | | |
| Rates Pensioner Rebate Claims | | | | 4,515 | | | | | | | |
| GST Input | | | | 42,524 | | | | | | | |
| Provision For Doubtful Debts | | | _ | (40,000) | | | | | | | |
| | Total F | Receivables - (| Other (Note 3) | 251,106 | | | | | | | |



Comments/Notes - Receivables General

TOWN OF NARROGIN NOTES TO THE STATEMENT OF FINANCIAL ACTIVITY For the Period Ended 30 April 2016

| Note 8: RATING INFORMATION RATE TYPE | Rate in \$ | Number of Properties | Rateable Value \$ | Rate Revenue \$ | Interim Rates \$ | Back Rates \$ | Total Revenue \$ | Amended Budget Rate Revenue \$ | Amended Budget Interim Rate \$ | Amended Budget Back Rate \$ | Amended Budget Total Revenue \$ |
|---------------------------------------|---------------|----------------------------|-------------------------|-----------------------|------------------------|---------------------|------------------------|---|---|--------------------------------------|--|
| General Rate | | | | | | | | | | · | |
| GRV | 0.10057 | 1,943 | 28,275,680 | 2,843,685 | 2,777 | 0 | 2,846,462 | 2,843,685 | 2,362 | 0 | 2,846,047 |
| UV - Mining Tenement | 0.77937 | 1 | 1,328 | 1,035 | (1,035) | 0 | 0 | 1,035 | 0 | 0 | 1,035 |
| Sub-Totals | | 1,944 | 28,277,008 | 2,844,720 | 1,742 | 0 | 2,846,462 | 2,844,720 | 2,362 | 0 | 2,847,082 |
| | Minimum | | | | | | | | | | |
| Minimum Payment | \$ | | | | | | | | | | |
| GRV | 1,006 | 443 | 3,264,542 | 445,658 | 0 | 0 | 445,658 | 445,658 | 420 | 0 | 446,078 |
| UV - Mining Tenement | 1,006 | 0 | 0 | 0 | 0 | 0 | 0 | 0 | 0 | 0 | 0 |
| Sub-Totals | | 443 | 3,264,542 | 445,658 | 0 | 0 | 445,658 | 445,658 | 420 | 0 | 446,078 |
| Total Rates Levied (Note 7) | | | | | | | 3,292,120 | | | | 3,293,160 |
| Discounts | | | | | | | 0 | | | | 0 |
| Rates Adjustments | | | | | | | 0 | | | | 0 |
| Movement in Excess Rates | | | | | | | (53,361) | | | | 0 |
| Amount from General Rates | | | | | | | 3,238,759 | | | | 3,293,160 |
| Ex Gratia Rates | | | | | | | 0 | | | | 350 |
| Specified Area Rates | | | | | | | 0 | | | | 0 |
| Totals | | | | | | | 3,238,759 | | | | 3,293,510 |

Comments - Rating Information

Note 9: GRANTS AND CONTRIBUTIONS

| Program/Details | Provider | Approval | 2015-16 | Variations | Revised | Rec | oup Status |
|--|--|----------|-----------|--------------------------|-----------|-----------|--------------|
| | | | Budget | Additions (Deletions) | Grant | Received | Not Received |
| | | (Yes/No) | \$ | \$ | \$ | \$ | \$ |
| GENERAL PURPOSE FUNDING | | | | | | | |
| RATES - Reimbursement of Debt Collection Costs (Inc GST) | | Yes | 0 | (80) | (80) | 392 | (472) |
| RATES - Reimbursement of Debt Collection Costs (Exc GST) | | Yes | (10,000) | (28,587) | (38,587) | (36,539) | (2,048) |
| GENGRANT - Financial Assistance Grant - General | Grants Commission (Untied) | Yes | (549,320) | | (549,320) | (405,964) | (143,356) |
| GENGRANT - Financial Assistance Grant - Roads | Grants Commission (Roads) | Yes | (70,595) | | (70,595) | (52,934) | (17,661) |
| MEMBERS | | | | | | | |
| MEMBERS - Reimbursements | Reimbursements | Yes | 0 | (1,123) | (1,123) | (1,123) | (0) |
| OTHER GOVERNANCE | | | | | | | |
| OTHGOV - Reimbursements | Reimbursements | Yes | (5,000) | (48,967) | (53,967) | (54,201) | 234 |
| OTHGOV - Grant Funding - Council | | Yes | 0 | | 0 | 0 | 0 |
| OTHGOV - Grant Funding - Council | | Yes | 0 | (400,000) | (400,000) | (400,000) | 0 |
| LAW, ORDER, PUBLIC SAFETY | | | | | | | |
| FIRE - Reimbursements | FESA (SES) | Yes | 0 | | 0 | 0 | 0 |
| ESL - SES Subsidy (Operating) Grant | FESA (SES Subsidy) | Yes | (6,000) | | (6,000) | (5,400) | (600) |
| OLOPS - LEMC Contribution | | Yes | (5,000) | | (5,000) | (5,000) | 0 |
| OLOPS - State Emergency Management Grants | | Yes | 0 | (10,000) | (10,000) | (10,000) | 0 |
| EDUCATION & WELFARE | | | | | | | |
| HACC - Recurrent Grant Funding | Dept. of Heath & Ageing | Yes | (828,371) | | (828,371) | (840,797) | 12,426 |
| HACC - Contributions & Donations | Dept. of Heath & Ageing | Yes | 0 | (3,636) | (3,636) | (3,636) | 0 |
| HACC - Other Grants | Dept. of Heath & Ageing | Yes | 0 | (697) | (697) | (697) | (0) |
| CHCP - Recurrent Grant Funding | Dept. of Heath & Ageing | Yes | (203,000) | | (203,000) | (134,773) | (68,227) |
| CHCP - Reimbursements | Dept. of Heath & Ageing | Yes | | (967) | (967) | (967) | (0) |
| CHSP - Recurrent Grant Funding | Bethanie Care | Yes | (80,000) | (39,875) | (119,875) | (170,301) | 50,426 |
| AGEDSNRS - Reimbursements | Reimbursements | Yes | (2,075) | | (2,075) | (436) | (1,639) |
| AGEDOTHER - Baptist Care Contributions | Neurodegenerative Conditions Co- | Yes | (9,000) | | (9,000) | 0 | (9,000) |
| AGEDOTHER - PATS Voucher Income | ordinating Care Program Neurodegenerative Conditions Co- ordinating Care Program | Yes | (2,000) | | (2,000) | (1,371) | (629) |

Note 9: GRANTS AND CONTRIBUTIONS

| Program/Details | Provider | Approval | 2015-16 | Variations | Revised | Rec | oup Status |
|---|----------------------------------|----------|-----------|--------------------------|-------------|-------------|--------------|
| | | | Budget | Additions (Deletions) | Grant | Received | Not Received |
| | | (Yes/No) | \$ | \$ | \$ | \$ | \$ |
| AGEDOTHER - CATS Contributions & Donations (inc GST) | Dept. of Veterans Affairs/CATS | Yes | (4,000) | | (4,000) | (2,000) | (2,000) |
| 110220111211 01110 0011111211101101101101101101101101101101 | Travel Rebate | 100 | (1,000) | | (1,000) | (=,000) | (=,000) |
| AGEDOTHER - CATS Contributions & Donations (inc GST) | Donations | Yes | 0 | (2,500) | (2,500) | (2,500) | 0 |
| AGEOTHER - CATS Contributions & Donations (Ex GST) | Fees | Yes | 0 | (100) | (100) | (200) | 100 |
| AGEOTHER - Commonwealth Carers Respite Fees & Charges | Fees | Yes | (2,827) | | (2,827) | 0 | (2,827) |
| AGEOTHER - Juniper Community Income | Juniper Community Income | Yes | (32,000) | | (32,000) | (19,538) | (12,462) |
| AGEDOTHER - Grant Funding | Juniper Community Income | Yes | 0 | (6,337,000) | (6,337,000) | (5,175,741) | (1,161,259) |
| AGEDOTHER - Aged Friendly Communities Regional Grant | Juniper Community Income | Yes | (16,666) | (10,000) | (26,666) | (26,667) | 1 |
| WELFARE - Contributions & Donations | Donations | Yes | (550) | | (550) | 0 | (550) |
| WELFARE - Grants | Donations | Yes | (110,000) | | (110,000) | (455) | (109,545) |
| WELFARE - Grants | Donations | Yes | 0 | (42,000) | (42,000) | (42,000) | 0 |
| COMMUNITY AMENITIES | | | | | | | |
| SAN - Contributions & Donations | Shire of Narrogin | Yes | (12,000) | | (12,000) | (9,000) | (3,000) |
| SAN - Reimbursements | Shire of Narrogin | Yes | 0 | (3,692) | (3,692) | (3,692) | (0) |
| COM AMEN - Contributions & Donations | Shire of Narrogin (incl Toilets) | Yes | (8,700) | (5,927) | (14,627) | (14,627) | (0) |
| COM AMEN - Grants | Shire of Narrogin (incl Toilets) | Yes | (27,771) | | (27,771) | (27,772) | 1 |
| RECREATION AND CULTURE | | | | | | | |
| HALLS - Reimbursements | Reimbursements | Yes | (230) | (210) | (440) | (440) | 0 |
| HALLS - Contributions & Donations | Shire of Narrogin | Yes | (15,200) | (210) | (15,200) | (11,400) | (3,800) |
| NRRC - Pool Subsidy | Dept Sport and Recreation | Yes | 0 | (32,000) | (32,000) | (32,000) | 0 |
| NRRC - Reimbursements | Reimbursements | Yes | 0 | (10,208) | (10,208) | (9,506) | (702) |
| NRRC - Contributions & Donations | Shire of Narrogin | Yes | (39,500) | (==,===) | (39,500) | (29,625) | (9,875) |
| REC - Grants - Kids Sports | Dept Sport and Recreation | Yes | (35,000) | | (35,000) | (35,000) | 0 |
| REC - Grants - Regional Talent Program | Dept Sport and Recreation | Yes | (29,000) | | (29,000) | (25,000) | (4,000) |
| REC - Reimbursements - Other Recreation | Reimbursements | Yes | (61,980) | | (61,980) | (58,858) | (3,122) |
| REC - Grants - Other Recreation | Dept Sport and Recreation | Yes | (20,000) | (3,056) | (23,056) | (23,056) | (0) |
| REC - Grants - Other Recreation | Dept Sport and Recreation | Yes | (200,000) | (3,030) | (200,000) | (20,000) | (200,000) |
| REC - Contributions & Donations | Shire Contribution | Yes | (38,600) | | (38,600) | (29,950) | (8,650) |
| REC - Contributions & Donations | Shire Contribution | Yes | (400,000) | | (400,000) | 0 | (400,000) |

Note 9: GRANTS AND CONTRIBUTIONS

| Program/Details | Provider | Approval | 2015-16 | Variations | Revised | Rec | oup Status |
|--|-------------------------------|----------|-------------|-------------|--------------|-------------|--------------|
| | | | Budget | Additions | Grant | Received | Not Received |
| | | | | (Deletions) | | | |
| | | (Yes/No) | \$ | \$ | \$ | \$ | \$ |
| | | | | | | | |
| LIB - Reimbursements Lost Books | Reimbursements | Yes | (500) | | (500) | 0 | (500) |
| LIB - Contributions & Donations | Reimbursements | Yes | (37,000) | | (37,000) | (24,000) | |
| LIB - Contributions & Donations | Reimbursements | Yes | 0 | (16) | (16) | (36) | |
| LIB - Grant - Regional Library Services | State Government | Yes | (5,000) | | (5,000) | 5,061 | (10,061) |
| LIB - Other Grants | | Yes | 0 | (4,300) | (4,300) | (4,300) | 0 |
| HERITAGE - Contributions & Donations | | Yes | (4,000) | | (4,000) | (3,000) | (1,000) |
| OTHCUL - Contributions & Donations - Other Culture | Shire of Narrogin | Yes | (4,000) | | (4,000) | (3,000) | (1,000) |
| OTHCUL - Grants - Other Culture | | Yes | 0 | | 0 | (1,000) | 1,000 |
| OTHCUL - Grants - Other Culture | Arts Storage Grant | Yes | 0 | (38,058) | (38,058) | (38,058) | 0 |
| OTHCUL - Grant Narrogin Litter Twitter Project | | Yes | 0 | | 0 | 0 | 0 |
| TRANSPORT | | | | | | | |
| ROADC - Regional Road Group Grants (MRWA) | Main Roads WA (RRG) | Yes | (123,088) | | (123,088) | (64,895) | (58,193) |
| ROADC - Roads to Recovery Grant | Roads to Recovery | Yes | (146,000) | (67,120) | (213,120) | (213,120) | |
| ROADM - Direct Road Grant (MRWA) | Main Roads WA (Direct/Lights) | Yes | (31,500) | (2,700) | (34,200) | (34,200) | |
| ROADM - Street Lighting Subsidy | Main Roads WA (Direct/Lights) | Yes | (5,000) | (=,: = =) | (5,000) | 0 | (5,000) |
| ROADM - Reimbursements | Main Roads WA (Direct/Lights) | Yes | 0 | | 0 | (1,414) | |
| ECONOMIC CEDIFICES | | | | | | | |
| ECONOMIC SERVICES TOUR Primburgoments (Fug CST) | Reimbursements | Yes | _ | (10,000) | (10,000) | (11,000) | 1,000 |
| TOUR - Reimbursements (Exc GST) | | Yes | (2.740) | (10,000) | | | |
| ECONOM - Reimbursements | Reimbursements | Yes | (2,740) | | (2,740) | 310 | (3,050) |
| OTHER PROPERTY AND SERVICES | | | | | | | |
| PWO - Other Reimbursements | Reimbursements | Yes | 0 | (2,418) | (2,418) | (1,284) | (1,134) |
| ADMIN - Reimbursements | Reimbursements | Yes | 0 | (1,981) | (1,981) | (1,980) | |
| SAL - Reimbursement - Workers Compensation | Reimbursements | Yes | 0 | (27,032) | (27,032) | (27,032) | |
| TOTALC | | | (2.102.212) | (7.124.250) | (10.217.462) | (0.125.710) | (2,191,744) |
| TOTALS | 1 | | (3,183,213) | (7,134,250) | (10,317,463) | (8,125,719) | [2,191,/44] |

Comments - Grants and Contributions

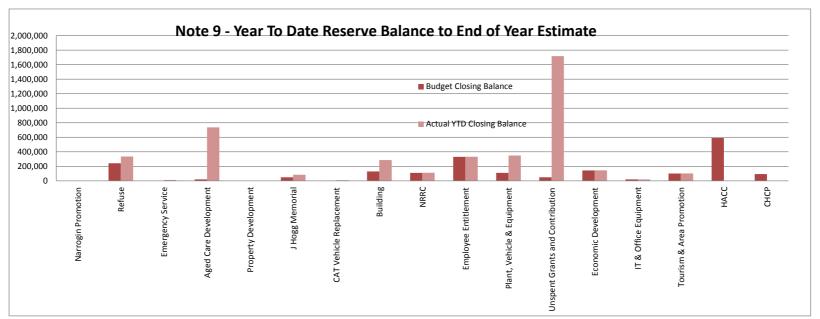
Note 9: GRANTS AND CONTRIBUTIONS

| Program/Details | Provider | Approval | 2015-16 | Variations | Revised | Rec | oup Status |
|-----------------|----------|----------|---------|-------------|---------|----------|--------------|
| | | | Budget | Additions | Grant | Received | Not Received |
| | | | | (Deletions) | | | |
| | | (Yes/No) | \$ | \$ | \$ | \$ | \$ |
| | | | | | | | |

The above table of grants and contributions is not exhaustive but does contain that activity deemed important enough for inclusion in this table.

Note 10: Cash Backed Reserve

| Name | Opening Balance | Budget Interest Earned | Actual Interest Earned | Budget Transfers In (+) | Actual Transfers In (+) | Budget Transfers Out (-) | Actual Transfers Out (-) | Transfer out Reference | Budget Closing Balance | Actual YTD Closing Balance |
|---------------------------------|--------------------|------------------------------|------------------------------|-------------------------------|-------------------------------|--------------------------------|--------------------------------|---------------------------|---------------------------|----------------------------------|
| | | \$ | \$ | \$ | \$ | \$ | \$ | | \$ | \$ |
| Narrogin Promotion | 0 | 0 | 0 | 0 | 0 | 0 | 0 | | 0 | 0 |
| Refuse | 329,707 | 3,852 | 5,984 | 0 | 0 | 91,000 | 0 | | 242,559 | 335,691 |
| Emergency Service | 12,945 | 151 | 227 | 0 | 0 | 13,096 | 0 | | 0 | 13,172 |
| Aged Care Development | 723,880 | 9,765 | 13,180 | 0 | 0 | 712,990 | 0 | | 20,655 | 737,060 |
| Property Development | 0 | 0 | 0 | 0 | 0 | 0 | 0 | | 0 | 0 |
| J Hogg Memorial | 82,787 | 967 | 1,515 | 0 | 0 | 35,000 | 0 | | 48,754 | 84,302 |
| CAT Vehicle Replacement | 8,842 | 103 | 151 | 0 | 0 | 6,000 | 0 | | 2,945 | 8,993 |
| Building | 281,792 | 3,292 | 5,151 | 0 | 0 | 155,000 | 0 | | 130,084 | 286,943 |
| NRRC | 109,410 | 1,278 | 1,969 | 0 | 0 | 0 | 0 | | 110,688 | 111,379 |
| Employee Entitlement | 326,113 | 3,810 | 5,908 | 0 | 0 | 0 | 0 | | 329,923 | 332,021 |
| Plant, Vehicle & Equipment | 342,821 | 4,005 | 6,211 | 0 | 0 | 236,752 | 0 | | 110,074 | 349,032 |
| Unspent Grants and Contribution | 1,687,047 | 19,711 | 30,677 | 0 | 0 | 1,657,047 | 0 | | 49,711 | 1,717,724 |
| Economic Development | 142,454 | 1,664 | 2,575 | 0 | 0 | 0 | 0 | | 144,118 | 145,029 |
| IT & Office Equipment | 20,000 | 234 | 379 | 0 | 0 | 0 | 0 | | 20,234 | 20,379 |
| Tourism & Area Promotion | 100,000 | 1,168 | 1,818 | 0 | 0 | 0 | 0 | | 101,168 | 101,818 |
| HACC | 0 | | 0 | 590,812 | 0 | 0 | 0 | | 590,812 | 0 |
| СНСР | 0 | | 0 | 93,178 | 0 | 0 | 0 | | 93,178 | 0 |
| | 4,167,798 | 50,000 | 75,745 | 683,990 | 0 | 2,906,885 | 0 | | 1,994,903 | 4,243,543 |



Note 11: CAPITAL DISPOSALS AND ACQUISITIONS

| | Act | ual | | | | | Current Bu | dget | | |
|---------|------------|----------|----------|--|----------|---------|------------|------------|-----------|----------|
| | | | | Diamarala | | | This Yea | | | |
| | | | Profit | Disposals | Original | Revised | YTD | | Variance | ė |
| Cost | Accum Depr | Proceeds | (Loss) | | Budget | Budget | Budget | Actual | (Under)Ov | /er |
| \$ | \$ | \$ | \$ | | \$ | \$ | \$ | \$ | \$ | |
| | | | | OTHGOV - Proceeds on Disposal of Assets | | | | | | |
| 48,784 | 4,063 | 35,455 | (9,266) | Proceeds on Disposal - CEO Vehicle | 40,000 | 40,000 | 40,000 | 35,454.55 | () | |
| 35,684 | 3,568 | 24,628 | (7,487) | Proceeds on Disposal - DCCS Vehicle | 27,000 | 27,000 | 27,000 | 24,628.41 | (2,372) | ▼ |
| | | | | ANIMAL - Proceeds on Disposal of Assets | | | | | | |
| 29,655 | 2,470 | 16,818 | (10,367) | Proceeds on Disposal - Ranger Vehicle | 20,000 | 20,000 | 20,000 | 16,818.18 | (3,182) | ▼ |
| | | | | HACC - Proceeds on Disposal of Assets | | | | | | |
| 18,750 | 4,866 | 12,273 | (1,611) | Proceeds on Disposal - Toyota Camry Altise | 10,000 | 10,000 | 10,000 | 12,272.73 | 2,273 | A |
| | | | | AGEDOTHER - Proceeds on Disposal of Assets | | | | | | |
| 23,909 | 2,188 | 13,636 | (8,085) | Proceeds on Disposal CAT (1) Vehicle | 14,000 | 14,000 | 14,000 | 13,636.36 | (364) | ▼ |
| | | | | PLANT - Proceeds on Disposal of Assets | | | | | | |
| 31,116 | 3,896 | 22,349 | (4,870) | Proceeds on Disposal - DTES Vehicle | 27,500 | 27,500 | 27,500 | 22,349.45 | (5,151) | ▼ |
| 0 =,==0 | 3,010 | , | 0 | Proceeds on Disposal - Sweeper Truck | 20,000 | 20,000 | 0 | 0.00 | | 111 |
| 0 | 1,214 | 0 | 1,214 | Proceeds on Disposal - Road Sweeper Upgrade | 0 | 0 | 0 | 0.00 | 0 | 111 |
| 32,995 | 6,992 | 20,000 | (6,003) | Proceeds on Disposal - Multi-Terrain Bobcat | 18,000 | 18,000 | 18,000 | 20,000.00 | 2,000 |) 🔺 |
| 25,455 | 5,307 | 16,364 | (3,784) | Proceeds on Disposal - Mitsubishi Triton (Works Foreman) | 20,000 | 20,000 | 20,000 | 16,363.64 | (3,636) | |
| 19,913 | 4,315 | 11,364 | (4,234) | Proceeds on Disposal - Mitsubishi Triton (Leading Hand) | 20,000 | 20,000 | 20,000 | 11,363.64 | (8,636) | |
| | | | | BUILD - Proceeds on Disposal of Assets | | | | | | |
| | | | 0 | • | 0 | 0 | 0 | 0.00 | 0 | 111 |
| | | | | ADMIN - Proceeds on Disposal of Assets | | | | | | |
| 21,588 | 1,975 | 14,744 | (4,869) | Proceeds on Disposal of Manager of Finance Vehicle | 16,500 | 16,500 | 16,500 | 14,743.64 | (1,756) | ▼ |
| | | | | COMMUNITY - Proceeds on Disposal of Assets | | | | | | |
| 17,000 | 4,414 | 12,301 | (285) | Proceeds on Disposal - MLC Vehicle NGN0 | 14,000 | 14,000 | 14,000 | 12,301.27 | (1,699) | ▼ |
| | | | | | | | | | | |
| 304,847 | 45,268 | 199,932 | (59,647) | Totals | 247,000 | 247,000 | 227,000 | 199,931.87 | (27,068) | ,] |

Comments - Capital Disposal

| | | | | | | | Current Bu | | | |
|--------|--------------|---------------|-------|-----------------------------|--------------------|-------------------|---------------|-----------|-----------------------|----------|
| | Contribution | s Information | | Communications | | | This Yea | ır | | |
| Grants | Reserves | Borrowing | Total | Summary Acquisitions | Original Budget | Revised Budget | YTD Budget | Actual | Variance (Under)Ov | |
| \$ | \$ | \$ | \$ | | \$ | \$ | | \$ | \$ | |
| | | | | | | | | | | |
| | | | | Inventories | | | | | | |
| 0 | 0 | 0 | 0 | Land for Resale | 0 | 0 | 0 | 0 | 0 | 111 |
| 0 | 0 | 0 | 0 | Land and Buildings | 1,247,879 | 1,247,879 | 365,000 | 120,721 | (244,279) | ▼ |
| | | | | Property, Plant & Equipment | | | | | | |
| 0 | 0 | 0 | 0 | Plant & Equipment | 589,848 | 589,848 | 469,848 | • | | |
| 0 | 0 | 0 | 0 | Furniture & Equipment | 63,000 | 63,000 | 55,000 | 22,663 | (32,337) | ▼ |
| | | | | Infrastructure | | | | | | |
| 0 | 0 | 0 | 0 | Roads | 459,252 | 459,252 | 459,252 | 261,713 | (197,539) | ▼ |
| 0 | 0 | 0 | 0 | Footpaths | 50,000 | 50,000 | 50,000 | 0 | (50,000) | , ▼ |
| 0 | 0 | 0 | 0 | Drainage | 50,000 | 50,000 | 50,000 | 18,688 | (31,312) | |
| 0 | 0 | 0 | 0 | Parks & Ovals | 0 | 0 | 0 | 0 | 0 | 111 |
| 0 | 0 | 0 | 0 | Townscape | 0 | 0 | 0 | 0 | | 111 |
| 0 | 0 | 0 | 0 | Other Infrastructure | 1,308,472 | 1,308,472 | 363,472 | 444,465 | 80,993 | A |
| 0 | 0 | 0 | 0 | Totals | 3,768,451 | 3,768,451 | 1,812,572 | 1,401,441 | (411,131) | Н— |

Comments - Capital Acquisitions

| | Contri | butions | | | | | Current Bu This Yea | | | |
|--------|----------|-----------|-------------|--|------------------------------|------------------------------|-------------------------|------------------|-----------------|-----|
| | Contri | Dutions | | Land & Buildings | Original | Revised | YTD | | Variance | o |
| Grants | Reserves | Borrowing | Total | | Budget | Budget | Budget | Actual | (Under)O | |
| \$ | \$ | \$ | \$ | | \$ | \$ | \$ | \$ | \$ | |
| | | | 0 0 0 | OTHGOV - Capital Administration Building Administration Building (Capital) Building Renovation Administration Records Storage Shed | 450,000 300,000 20,000 | 450,000 300,000 20,000 | 250,000 100,000 0 | 0 50,268 0 | | |
| | | | 0 | ANIMAL - Building (Capital) Animal Pound Building (Capital) | 15,000 | 15,000 | 15,000 | 19,565 | 4,565 | 5 |
| | | | 0 | WELFARE - Building (Capital) Disability Toilet - Changing Places | 140,000 | 140,000 | 0 | 0 | C | 111 |
| | | | 0 | SAN - Building (Capital) Regional Tip Site | 80,000 | 80,000 | 0 | 0 | C | 111 |
| | | | 0 | COM AMEN - Building (Capital) - Other Community Ameni | ities 0 | 0 | 0 | 0 | C | 111 |
| | | | 0 | HALLS - Building (Capital) Town Hall (Federal St) Building Capital | 20,500 | 20,500 | 0 | 17,467 | 17,467 | 7 |
| | | | 0 | NRRC - Building (Capital) | 0 | 0 | 0 | 0 | C | 111 |
| | | | 0 0 | REC - Other Rec Facilities Building (Capital) Clayton Road Oval Buildings Capital Bannister Street Oval Buildings Capital | 20,000 7,000 | 20,000 7,000 | 0 | 21,987 2,326 | 21,987 2,326 | |
| | | | 0 | LIB - Building (Capital) Library Building (Capital) | 50,379 | 50,379 | 0 | 7,314 | 7,314 | 1 |
| | | | 0 | AERO - Building (Capital) Fairway Depot Building (Capital) | 70,000 | 70,000 | 0 | 0 | C | 111 |
| | | | 0 | AERO - Building (Capital) | 0 | 0 | 0 | 0 | C | 111 |
| | | | 0 | TOUR - Building (Capital) Caravan Park Renovations | 75,000 | 75,000 | 0 | 1,793 | 1,793 | 3 |
| 0 | 0 | 0 | 0 | Totals | 1,247,879 | 1,247,879 | 365,000 | 120,721 | (244,279) | ı T |

| | | | | | | | Current Bud | dget | | |
|--------|----------|-----------|-------|---|----------|---------|-------------|---------|-----------|----------------|
| | Contr | butions | | Dl t 0 F t t | | | This Year | r | | |
| | | | | Plant & Equipment | Original | Revised | YTD | | Variance | |
| Grants | Reserves | Borrowing | Total | | Budget | Budget | Budget | Actual | (Under)Ov | er |
| \$ | \$ | \$ | \$ | | \$ | \$ | \$ | \$ | \$ | |
| | | | | OTHGOV - Capital Plant & Equipment | | | | | | |
| | | | 0 | 1NGN CEO Vehicle | 49,000 | 49,000 | 49,000 | 46,358 | (2,642) | |
| | | | 0 | 0NGN DCCS Vehicle | 37,500 | 37,500 | 37,500 | 33,719 | (3,781) | ▼ |
| | | | | ANIMAL - Plant & Equipment (Capital) | | | | | | |
| | | | 0 | NGN417 RO Vehicle 2015 | 35,000 | 35,000 | 35,000 | 32,300 | (2,700) | ▼ |
| | | | | OLOPS - Plant & Equipment (Capital) - OLOPS | | | | | | |
| | | | 0 | Emergency Generator | 13,096 | 13,096 | 13,096 | 14,776 | 1,680 | • |
| | | | | HACC - Plant & Equipment (Capital) | | | | | | |
| | | | 0 | Trailer Enclosed (HACC) | 5,000 | 5,000 | 5,000 | 0 | (5,000) | ▼ |
| | | | 0 | NGN839 2015 Nissan Altima ST (CHCP) | 24,000 | 24,000 | 24,000 | 22,545 | (1,455) | |
| | | | | AGEDOTHER - Plant & Equipment (Capital) | ,,,,,, | , | , | , | ()) | |
| | | | 0 | NGN219 CATS Vehicle | 24,000 | 24,000 | 24,000 | 22,380 | (1,620) | ▼ |
| | | | | PLANT - Plant & Equipment (Capital) | | | | | | |
| | | | 0 | NGN00 DTES Vehicle | 37,500 | 37,500 | 37,500 | 33,002 | (4,498) | \blacksquare |
| | | | 0 | Mower Zero Turn Toro Ride On | 34,580 | 34,580 | 34,580 | 26,225 | (8,355) | ▼ |
| | | | 0 | Bobcat CAT Skid Steer Loader | 65,000 | 65,000 | 65,000 | 65,544 | 544 | |
| | | | 0 | Bobcat Cold Planer | 30,172 | 30,172 | 30,172 | 30,172 | 0 | 111 |
| | | | 0 | Sweeper Truck 2015 | 120,000 | 120,000 | 0 | 110,000 | 110,000 | |
| | | | 0 | Works Foreman Vehicle 2015 | 35,000 | 35,000 | 35,000 | 33,182 | (1,818) | ▼ |
| | | | 0 | Leading Hand Vehicle 2015 | 30,000 | 30,000 | 30,000 | 20,455 | (9,545) | ▼ |
| | | | | ADMIN - Plant and Equipment (Capital) | | | | | | |
| | | | 0 | 002 NGN MF Vehicle | 25,000 | 25,000 | 25,000 | 22,959 | (2,041) | ▼ |
| | | | | COMMUNITY - Plant & Equipment (Capital) | | | | | | |
| | | | 0 | NGN 0 MLC Vehicle | 25,000 | 25,000 | 25,000 | 19,574 | (5,426) | ▼ |
| | | | | | | | | | | |
| 0 | 0 | 0 | 0 | Totals | 589,848 | 589,848 | 469,848 | 533,190 | 63,342 | |

| | | | | | | | Current Bu | dget | | |
|--------|----------|-----------|-------|---|--------------------|-------------------|---------------|--------|-----------------------|----------------------------|
| | Contri | butions | | Franciscus O Farriage and | | | This Yea | r | | |
| Grants | Reserves | Borrowing | Total | Furniture & Equipment | Original Budget | Revised Budget | YTD Budget | Actual | Variance (Under)Ov | |
| \$ | \$ | \$ | \$ | | \$ | \$ | \$ | \$ | \$ | |
| | | | 0 | OTHGOV - Capital Furniture & Equipment Corporate Additional Server CHCP - Furniture & Equipment (Capital) | 25,000 | 25,000 | 25,000 | 3,024 | (21,976) | • |
| | | | 0 | Mobile Works Solution (HACC) LIB - Building (Capital) | 10,000 | 10,000 | 10,000 | 0 | (10,000) | ▼ |
| | | | 0 | Library Front Counter | 8,000 | 8,000 | 0 | 0 | 0 | $\uparrow\uparrow\uparrow$ |
| | | | 0 | Library Solar Power & Heating | 20,000 | 20,000 | | 19,639 | (361) | ▼ |
| | | | | | | | | | | |
| 0 | 0 | 0 | 0 | Totals | 63,000 | 63,000 | 55,000 | 22,663 | (32,337) | _ |

| | | , | | | | | Current Bu | | | |
|--------|----------|-----------|-------|---|----------|---------|------------|---------|-----------|------------------|
| | Contri | butions | | Roads | | | This Yea | r | | |
| | | | | 110440 | Original | Revised | YTD | | Variance | |
| Grants | Reserves | Borrowing | Total | | Budget | Budget | Budget | Actual | (Under)Ov | er |
| \$ | \$ | \$ | \$ | | \$ | \$ | \$ | \$ | \$ | |
| | | | | ROADC - Roads (Capital) - Council Funded | | 44.600 | | | | _ |
| | | | 0 | Earl Street - Renewal (Local) | 11,600 | 11,600 | 11,600 | 0 | (11,600) | |
| | | | 0 | Daglish Road - Renewal (Local) | 30,740 | 30,740 | 30,740 | 0 | (30,740) | |
| | | | 0 | Falcon Street - Renewal (Local) | 15,600 | 15,600 | 15,600 | 0 | (15,600) | |
| | | | 0 | Jersey Street - Renewal (Local) | 19,600 | 19,600 | 19,600 | 0 | (19,600) | |
| | | | 0 | Fathom Street - Renewal (Local) | 18,700 | 18,700 | 18,700 | 0 | (18,700) | |
| | | | 0 | Francis Street - Renewal (Local) | 12,800 | 12,800 | 12,800 | 0 | (12,800) | \blacksquare |
| | | | 0 | Dellar Street | 14,400 | 14,400 | 14,400 | 0 | (14,400) | |
| | | | 0 | Argus Street | 0 | 0 | 0 | 47,220 | 47,220 | |
| | | | 0 | | 0 | 0 | 0 | 0 | 0 | 111 |
| | | | | ROADC - Roads (Capital) - Roads to Recovery | | | | | | |
| | | | 0 | Gray Street - Renewal (R2R) | 35,380 | 35,380 | 35,380 | 29,067 | (6,313) | \blacksquare |
| | | | 0 | Havelock Street - Renewal (R2R) | 60,900 | 60,900 | 60,900 | 46,493 | (14,407) | |
| | | | 0 | Johnson Street - Rewewal (R2R) | 26,680 | 26,680 | 26,680 | 28,127 | 1,447 | |
| | | | 0 | Sydney Hall Way - Renewal (R2R) | 28,220 | 28,220 | 28,220 | 23,271 | (4,949) | |
| | | | 0 | Fortune Street - Renewal (R2R) | 0 | 0 | . 0 | 16,745 | 16,745 | |
| | | | 0 | Daglish Street - Renewal (R2R) | 0 | 0 | 0 | 21,333 | 21,333 | |
| | | | 0 | Falcon Street - Renewal (R2R) | 0 | 0 | 0 | 13,487 | 13,487 | |
| | | | 0 | Jersey Street - Renewal (R2R) | 0 | 0 | 0 | 14,656 | 14,656 | |
| | | | 0 | Francis Street - Renewal (R2R) | 0 | 0 | 0 | 5,148 | 5,148 | |
| | | | 0 | Dellar Street - Renewal (R2R) | 0 | 0 | 0 | 10,265 | 10,265 | |
| | | | 0 | Zonai ou cot Nonomai (Nam) | 0 | 0 | 0 | 0 | | 111 |
| | | | · · | ROADC - Roads (Capital) - Regional Road Group | | o | O | o | · · | 1 1 |
| | | | 0 | Forrest Street (Renewal) - RRG | 184,632 | 184,632 | 184,632 | 5,902 | (178,730) | $ \mathbf{v} $ |
| | | | U | ROADC - Roads (Capital) - Black Spot | 104,032 | 104,032 | 104,032 | 3,702 | (170,730) | * |
| | | | 0 | NOADC - NOAUS (Capital) - DIACK SPOL | | 0 | 0 | 0 | 0 | 111 |
| | | | U | DOADC Boods (Conital) Flood Domos | ا | ۰Į | U | U | U | ' ' ' |
| | | | 0 | ROADC - Roads (Capital) - Flood Damage | | | 0 | 0 | 0 | |
| 0 | 0 | 0 | 0 | Totals | 459,252 | 459,252 | 459,252 | 261,713 | (197,539) | 111 |
| U | U | U | U | TULdIS | 459,252 | 459,454 | 459,252 | 201,/13 | (197,539) | J |

| | | | | | | | Current Bu | dget | | |
|--------|----------|-----------|-------|---|--------------------|-------------------|---------------|--------|-----------------------|---|
| | Contri | butions | | Ecotoatha | | | This Yea | r | | |
| Grants | Reserves | Borrowing | Total | Footpaths | Original Budget | Revised Budget | YTD Budget | Actual | Variance (Under)Ov | |
| \$ | \$ | \$ | \$ | ROADC - Footpaths (Capital) Footpaths (Capital) - (SPARE) | \$ 50,000 | | | | \$ (50,000) | • |
| 0 | 0 | 0 | 0 | Totals | 50,000 | 50,000 | 50,000 | 0 | (50,000) | |

| | | | | | | | Current Bu | dget | | |
|--------|----------|-----------|--------------|---|--------------------|-------------------|-------------------|-----------------------|-----------------------|--|
| | Contri | butions | | Drainage | | | This Yea | ır | | |
| Grants | Reserves | Borrowing | Total | Diamage | Original Budget | Revised Budget | YTD Budget | Actual | Variance (Under)Ov | |
| \$ | \$ | \$ | \$ 0 0 | ROADC - Drainage (Capital) Drainage Works Drainage - Mokine Road | \$ 50,000 0 | \$ 50,000 0 | \$ 50,000 0 | \$ 16,427 2,262 | \$ (33,573) 2,262 | |
| 0 | 0 | 0 | 0 | Totals | 50,000 | 50,000 | 50,000 | 18,688 | (31,312) | |

| | | | | | | | Current Bu | ıdget | | |
|--------|----------|-----------|-------|--|-----------|-----------|------------|---------|-----------|----------|
| | Contri | butions | | Other Infrastructure | | | This Yea | ır | | |
| | | | | | Original | Revised | YTD | | Variance | |
| Grants | Reserves | Borrowing | Total | | Budget | Budget | Budget | Actual | (Under)Ov | /er |
| \$ | \$ | \$ | \$ | | \$ | \$ | \$ | \$ | \$ | |
| | | | | AGEDOTHER - Infrastructure Other (Capital) | 4000=0 | 4000=0 | 4000=0 | | | |
| | | | 0 | Aged Disability Access Upgrade | 108,872 | 108,872 | 108,872 | 115,779 | 6,907 | ′ |
| | | | 0 | SAN - Inrastructure Other (Capital) | 44.000 | 44.000 | 44.000 | 4 000 | 66.0643 | _ |
| | | | 0 | White Road Refuse Site Upgrade | 11,000 | 11,000 | 11,000 | 4,039 | (6,961) | |
| | | | 0 | Refuse Site Transfer Station | 50,000 | 50,000 | 0 | 0 | 0 | 111 |
| | | | 0 | SEW - Infrastructure Other (Capital) | | 0 | 0 | 2.205 | 2.205 | , |
| | | | 0 | TWIS Distribution Pipes Replacement | 0 | 0 | 0 | 2,307 | 2,307 | |
| | | | 0 | Waste Water Treatment Facility | 50,000 | 50,000 | 0 | 2,514 | 2,514 | - ▲ |
| | | | 0 | COM AMEN - Infrastructure Other (Capital) - Other Comm | | | 0.600 | _ | (0, (0.0) | |
| | | | 0 | Gnarojin Park Toilets Improved Access | 8,600 | | 8,600 | 0 | (8,600) | |
| | | | 0 | Cemetery Toilets and Niche Wall | 6,500 | 6,500 | 6,500 | 5,549 | (951) | ▼ |
| | | | 0 | HALLS - Infrastructure Other (Capital) | 20.000 | 22.222 | 20.000 | 40.000 | (4.0.000) | _ |
| | | | 0 | Town Hall Outdoor Furniture | 20,000 | 20,000 | 20,000 | 10,000 | (10,000) | ▼ |
| | | | 0 | NRRC - Infrastructure Other (Capital) | 400.000 | 400.000 | | | | |
| | | | 0 | NRRC Infrastructure Other (Capital) | 400,000 | 400,000 | 0 | 0 | 0 | 111 |
| | | | | REC - Plant & Equipment (Capital) | | | | | | |
| | | | 0 | Playground Equipment | 0 | 0 | 0 | 0 | | 111 |
| | | | 0 | Fox Lair | 10,000 | 10,000 | 10,000 | 9,921 | (79) | ▼ . |
| | | | 0 | Clayton Road Oval Entrance | 30,000 | 30,000 | 0 | 24,969 | 24,969 | |
| | | | 0 | Heritage Trail | 11,000 | 11,000 | 11,000 | 0 | (11,000) | |
| | | | 0 | Bowling Club Replace Fence and Footpath | 25,000 | 25,000 | 25,000 | 36,545 | 11,545 | |
| | | | 0 | Playground Equipment | 60,000 | 60,000 | 60,000 | 66,218 | 6,218 | |
| | | | 0 | Outdoor Gym Roof | 7,500 | 7,500 | 7,500 | 7,500 | (0) | ▼ |
| | | | | REC - Infrastructure Other (Capital) | | | | | | |
| | | | 0 | Town Clock | 35,000 | 35,000 | 0 | 0 | 0 | |
| | | | 0 | Railway Dam | 10,000 | 10,000 | 0 | 11,650 | 11,650 | |
| | | | 0 | Skate Park Design and Plan | 16,000 | 16,000 | 0 | 6,973 | 6,973 | |
| | | | 0 | Skate Park Construction | 334,000 | 334,000 | 0 | 0 | 0 | 111 |
| | | | 0 | Thomas Hogg Oval Electrical Upgrade | 35,000 | 35,000 | 35,000 | 86,454 | 51,454 | A |
| | | | | ROADC - Infrastructure Other (Capital) | | | | | | |
| | | | 0 | Street Lighting | 10,000 | 10,000 | 0 | 4,558 | 4,558 | |
| | | | 0 | Carpark | 40,000 | 40,000 | 40,000 | 37,556 | (2,444) | ▼ |
| | | | | TOUR - Infrastructure Other (Capital) | | | | | | 1_ |
| | | | 0 | Banner Poles | 20,000 | 20,000 | 20,000 | 5,135 | (14,866) | |
| | | | 0 | NCP Fence | 10,000 | 10,000 | 0 | 6,798 | 6,798 | 8 ▲ |
| | | | | | | | | | | |
| 0 | 0 | 0 | 0 | Totals | 1,308,472 | 1,308,472 | 363,472 | 444,465 | 80,993 | <u> </u> |

Note 12: TRUST FUND

Not included in this statement are as follows:

| Trust Items | Opening Balance 1-Jul-15 | Amount Received | Amount Paid | Closing Balance 30-Apr-16 |
|-----------------------------|-----------------------------|--------------------|----------------|---------------------------------|
| | \$ | \$ | \$ | \$ |
| DoT Licensing | 0 | 0 | 0 | 0 |
| TransWA | 0 | 0 | 0 | 0 |
| Councillor Nomination Fees | 0 | 320 | (320) | 0 |
| Cultural Development | 4,820 | 0 | 0 | 4,820 |
| Public Open Space Bonds | 49,560 | 23,039 | 0 | 72,599 |
| Trust Other | 250 | 250 | 0 | 500 |
| Crossover/Footpath | 8,150 | 7,150 | (50) | 15,250 |
| Town Hall Facility Bonds | 3,175 | 2,425 | (2,150) | 3,450 |
| Musical Society | 300 | 0 | 0 | 300 |
| Narrogin Abbatoir Committee | 480 | 0 | 0 | 480 |
| Meat Inspection | 1,990 | 0 | 0 | 1,990 |
| | 68,725 | 33,184 | (2,520) | 99,389 |

Note 13: INFORMATION ON BORROWINGS

| | Principal | Ne | N | Prin | cipal | Prin | cipal | Inte | rest |
|--|-----------|-------------------------|-------------------------|-------------------------|-------------------------|-------------------------|-------------------------|-------------------------|-------------------------|
| | 1-Jul-15 | Loai | 18 | Repay | ments | Outst | anding | Repay | ments |
| Debenture Repayments | | 2015-16 Budget \$ | 2015-16 Actual \$ | 2015-16 Budget \$ | 2015-16 Actual \$ | 2015-16 Budget \$ | 2015-16 Actual \$ | 2015-16 Budget \$ | 2015-16 Actual \$ |
| Governance | | · | • | * | • | • | * | • | * |
| Loan 125 - Corporate Software & Server Upgrade | 136,333 | 0 | 0 | 43,952 | 21,795 | 92,381 | 114,538 | 4,177 | 2,339 |
| Loan 128 - Administration Building Upgrade | 0 | 450,000 | 0 | 0 | 0 | 450,000 | 0 | 0 | 0 |
| Recreation & Culture | | | | | | | | | |
| Loan 121B - Narrogin Regional Recreation Complex | 398,598 | 0 | 0 | 41,157 | 34,136 | 357,441 | 364,462 | 21,314 | 18,168 |
| Loan 126 - Town Hall Renovations | 233,370 | 0 | 0 | 25,420 | 14,119 | 207,950 | 219,251 | 8,765 | 2,977 |
| Economic Services | | | | | | | | | |
| Loan 124 - Commercial Property | 65,323 | 0 | 0 | 24,983 | 12,308 | 40,340 | 53,015 | 3,532 | 2,137 |
| Loan 127 - Industrial Land Purchase | 159,841 | 0 | 0 | 9,297 | 4,597 | 150,544 | 155,244 | 7,058 | 4,015 |
| | | | | | | | | | |
| | 993,465 | 450,000 | 0 | 144,809 | 86,955 | 1,298,656 | 906,510 | 44,846 | 29,636 |

⁽SS) Self supporting loan financed by payments from third parties.

⁽SAR) Self Supporting Loan where financed by combination of Specified Area Rate and payment from third parties.

All other loan repayments are to be financed by general purpose revenue.

10.2.059 WRITE OFF OUTSTANDING DEBTS

File Reference: 12.7.1

Disclosure of Interest: Nil

Applicant: Nil

Previous Item Nos: Nil

Date: 19 May 2016

Author: Rhona Hawkins, Manager Finance

Attachments

Nil

Summary

That Council authorise the write-off of the following Narrogin Home Care outstanding invoices totalling \$1,999.00.

| Invoice No | Amount (\$) | Last Service Date | Age of Debt | Comment |
|--------------|----------------|-------------------------|----------------|--|
| 1,041/50,308 | 680.00 | 19/12/2013 | 883 | No longer resides in Narrogin, unable to locate. |
| 593/50,298 | 69.50 | 01/04//2014 | 780 | Numerous contact but no remittance. |
| 447/50,296 | 146.00 | 14/05/2013 | 1102 | Numerous contact but no remittance. |
| 525/50,300 | 42.00 | 2/09/2014 | 626 | Unable to locate. |
| 1,031/50,312 | 356.00 | 3/12/2013 | 899 | No longer resides in Narrogin. Lives in Narrogin but not responding to numerous contact. |
| 674/50,282 | 332.50 | 14/01/2015 | 492 | Numerous contact but no remittance. |
| 1,049/50,313 | 199.00 | 7/01/2014 | 864 | Unable to locate. |
| 383/50,304 | 174.00 | Unknown | Unknown | Deceased |
| | | | | |

\$1,999.00

Background

The Town has recently carried out a review of all outstanding Home Care debts. Those debts that have been identified as uncollectable due to their size or their inability to locate the debtor have been recommended to Council for write off.

Comment

The outstanding debts are small in nature and a considerable amount of staff hours have been spent following up on the debts to no avail. There is very little supportive documentation on file therefore it may be difficult to substantiate the debt in a court of law.

A thorough review of outstanding debts has now been completed and procedures have been put in place to ensure follow up with clients is carried out on a regular basis.

Consultation

- Colin Bastow, Director of Corporate Services
- Lynne Yorke, Manager Community Care
- Cheryl King, Administration Coordinator, Home Care

Statutory Environment

Local Government Act 1995 Section 6.12 (1) (c) states that "a local government may write off any amount of money, which is owed to the local government."

Policy Implications

Nil

Financial Implications

There will be minimal impact on the Town's financial position as the debts are small in nature and deemed to be uncollectable.

Strategic Implications

Nil

Voting Requirements

Simple Majority

OFFICER'S RECOMMENDATION

That Council:

Authorise the write-off of the following outstanding invoices totalling \$1,999.00.

| Invoice No | Amount | Last Service Date | Age of Debt | Comment |
|--------------|--------|-------------------------|----------------|--|
| 1,041/50,308 | 680.00 | 19/12/2013 | 883 | No longer resides in Narrogin, unable to locate. |
| 593/50,298 | 69.50 | 01/04//2014 | 780 | Numerous contact but no remittance. |
| 447/50,296 | 146.00 | 14/05/2013 | 1102 | Numerous contact but no remittance. |
| 525/50,300 | 42.00 | 2/09/2014 | 626 | Unable to locate. |
| 1,031/50,312 | 356.00 | 3/12/2013 | 899 | No longer resides in Narrogin. Lives in Narrogin but not responding to numerous contact. |
| 674/50,282 | 332.50 | 14/01/2015 | 492 | Numerous contact but no remittance. |
| 1,049/50,313 | 199.00 | 7/01/2014 | 864 | Unable to locate. |
| 383/50,304 | 174.00 | Unknown | Unknown | Deceased |
| | | | | |

1,999.00

10.2.060 TENDER FOR THE SALE OF LOTS 106,107,108 FAIRWAY ST NARROGIN

File Reference: Tender 15/16-03

Disclosure of Interest: Nil

Applicant: Chief Executive Officer

Previous Item Nos: 9 February 2016

Date: 19 May 2016

Author: Mr Aaron Cook – Chief Executive Officer.

Attachments

Tenderers offer page of the Tender document.

Summary

It is presented to Council to accept or reject the tender received for Lots 106,107,108 Fairway St (Fairway St).

Background

The tender for the sale of the Fairway Street property was approved by Council in late 2015 with the last agenda item being presented in February 2016 which has been advertised in the West Australian and the Narrogin Observer.

Comment

The Town only received one tender from Landmark Operations Limited. The tender provided a purchase price of the land of \$350,000 inclusive of GST if the contamination approval is reduced and a lesser amount of \$270,000 would apply if this was refused by the Department.

This tendered price is below the expected value of the land and, as such, this places Council in a situation of needing to make a decision to sell at a perceived discounted sale price to ensure that a large development is progressed that will benefit Narrogin, or reject the tender.

As is stated in the Financial Implications, once the property is sold the new owner will be obligated to pay rates on the property which Council is currently not receiving and this will continue into the long term future.

If the tender is to be rejected it is proposed that Council endorse the Mayor and the CEO to meet with representatives from Landmark to negotiate a higher sale price and the outcome of these negotiations will be presented to Council for further consideration.

Consultation

Nil

Statutory Environment

Local Government Act 1995 Section 3.58 Disposing of property.

Policy Implications

Nil

Financial Implications

The sale of the property will provide Council with a cash injection of \$350,000 including GST; however, this amount is less than the expected sale amount and could be seen as a loss to the Town. It should be noted that if the property is sold Council will receive a stream of rates into the long term future.

Strategic Implications

The potential sale of the land assists in Council developing a section of the Town site that otherwise is drab and needs attention and the development will create a larger rating income from the area and potentially provide additional employment.

However, the sale of the property for an amount that is less than an honest expected value is under capitalising on a valuable asset and this property could be sold in the future to another interested party for a higher amount but this time frame for sale could be considerable.

Voting Requirements

Simple Majority

OFFICER'S RECOMMENDATION

That Council:

- 1) Advise Landmark Operations Limited that the tender for the sale of lots 106,107 and 108 Fairway Street be deferred, and
- 2) Endorse the Mayor and Chief Executive Officer to meet with the representatives of Landmark Operations Limited to negotiate a more suitable financial return for the sale of Lots 106,107 and 108 Fairway St Narrogin and the outcome of the negotiation be reported to Council for its approval.

TENDER SUBMISSION FORM 3.5

All Tenderers are required to provide the following information:

| Tenderers offer / Purchase price for the Land if approved to be reclassified for contamination to | \$350,000 |
|---|--|
| "remediated for restricted use". Inclusive of GST. | INCLUSIVE OF GST |
| Tenderers offer / Purchase price for the Land if not approved to be reclassified and remains with the | \$ 270,000 |
| current contamination memorial. Inclusive of GST. | INCLUSIVE OF GST |
| Outline the proposed use / business operated from the land once purchased? | LANDMARK BRANCH Office |
| Outline what will occur with the existing buildings and infrastructure located on site? | THIS HAS YET TO BE DETERMINED, HOWEVER IT IS INTENDED TO UTILISE SOME STRUCTURES IF VIABLE TO DO SO. |
| Preferred date for settlement to be completed? | 31/01/1 |
| Date of finalized construction of the proposed buildings if applicable? | 30/C ^Q / 17. |

| Date of proposed opening of the new business? | 110117 |
|--|---|
| Please estimate the potential development costs on the land once purchased? | \$750,000. |
| Will there be any new employment created due to the purchase and use of this land? | THIS IS NOT ANTICIPATED. |
| Outline any community benefits from your entity purchasing and conducting business on this land? | RELOCATION OF COR GXISTING ORCHATIONS FROM THE CENTILE OF TOLON TO AN INDUSTIZIAL LOCATION |

10.2.061 MERGER – FIREBREAKS & FIRE HAZARD REDUCTION NOTICE

File Reference: 15.4.38

Disclosure of Interest: Nil

Applicant: Nil

Previous Item Nos: Nil

Date: 19 May 2016

Author: Niel Mitchell, Project Manager Merger.

Attachments

Draft Firebreaks and Fire Hazard Reduction Notice

Summary

The purpose of this report is to seek the endorsement of Council for the proposed Firebreaks and Fire Hazard Reduction Notice to be issued under the Bush Fires Act 1954.

Background

With the merger of the Shire and Town of Narrogin it is appropriate that firebreaks and fire hazard reduction measures be considered for consistency.

Comment

Currently there are a range of differences between the Shire and Town of Narrogin Firebreaks Notices, and the proposed draft aligns these into a single Notice.

There are some inconsistencies in the current Notices, including –

- Reference to both metric and imperial areas although tiny, there is a difference. All reference to imperial measurements should be deleted;
- The Town in some areas currently require 4 metre firebreaks, whereas the Shire has a standard of 2.5 metres for boundary breaks or 6 metres around structures;
- Shire Notice states a maximum penalty of \$1,000, whereas the Act provides for up to \$5,000, and \$10,000 in some instances.

In very large part, the proposed Notice reflects the existing Firebreaks Notice for the Shire with some generally minor changes –

- all definitions placed at the beginning of the Notice,
- removal of all Imperial measurements, as they are not the same as metric,
- cl.2.5(a) harvest and movement of vehicles ban to be applied to Christmas Day, Boxing Day and New Year's Day,
- cl.3(a) area for residential type lots reduced from 4,050 to 4,000m² and height of grass to be maintained to 10 cm rather than 7.5 cm
- cl.4 –open air fires not permitted whatsoever during the prohibited period
- c.5 where a property has an approved Fire Management Plan, they may be exempted from the requirements of the Notice.

The Act requires that notice be given by post to each landowner or occupier, or by notice in the Government Gazette and advertising. The simplest way to notify is by publication in the

Gazette and the Narrogin Observer, rather than individual notice to every landowner and occupier.

The required detail in the Notice and additional information should not be mixed. Several factors should be borne in mind –

- the Notice should only include matters that will remain in force and unaltered for multiple years;
- as a statutory and enforceable notice, the wording circulated needs to be the same as that published;
- exclude any variables, such as years (2016, 2017 etc) and names of persons, phone numbers etc.
- any change to Notice requirements will require to be re-published in the Gazette and locally;
- changes to additional information can be made at any time.

Dates are subject to the Burning Periods resolution and have to be Gazetted and local public notice given.

Currently -

- Shire 31 October to 15 May inclusive
- Town 1 November to 31 May inclusive

The current end dates for both appears late, going beyond the currently Gazetted prohibited burning and restricted period close dates. It is suggested that the start of the firebreaks period be aligned with commencement of the prohibited period (ie by 1 November) and cease with end of restricted burning period (until 1 May).

The Ranger has advised that the proposed dates are workable, but has expressed concern regarding the firebreaks width of 2.5 metres in the urban areas and on rural residential properties, many of which exceed 4,000m². At the moment, the Town requires 4 metre firebreaks throughout their area, whereas the current Shire has stipulated 2.5 metre firebreaks.

The concerns expressed could be addressed by -

1) removing Rural Residential zoning from clause 2, and inserting a new clause in the Notice dealing with land zoned rural residential only, and which has the effect of –

LAND ZONED RURAL RESIDENTIAL

- 3.1 Firebreaks are to be at least 4 metres wide.
- 3.2 Where the area of land is 4,000m² in area or less all flammable material on the land shall be reduced to a height of less than 10 centimetres
- 3.3 All other provisions of clause 2 apply.

Following clauses would then be renumbered, with the width of firebreaks required in clause 3(b)(ii) being increased to 4 meters as well.

- 2) amending clause 3 so that -
 - remove Rural Resident from clause 2 and include in clause 3
 - cl.3(b)(ii) width required is increased to 4 metres
 - increase the size of properties the clause is applicable to.

Option 2 does not address outlying buildings that may be on Rural Residential property.

The Shire has generally circulated a Notice with the rates, and while the Town has not been doing so, relying on advertising in the Narrogin Observer, it is suggested that this be considered for the coming season.

A draft Notice for publication is attached. The draft Information Sheet attached is not to be Gazetted nor published with the Notice, but is simply general information that is updated each year and made available to the community.

Arrangements are underway with Telstra to transfer the existing Fire Information Hotline to Earl Street Offices, with a request to retain the existing number of 9881 4988.

Please note that the dates highlighted are subject to final determination after resolution of the restricted and prohibited burning period dates.

In order for Firebreaks and Fuel Hazard Reduction Notice, public notice etc to be completed in good time for commencement of the restricted period and firebreaks Notice, the Town Council as the continuing entity will need to initiate the process before the end of June.

At the Shire Council meeting on 19 May 2016, a number of changes were made to the draft submitted to them –

- clause 2.5(a) automatic ban to include Boxing Day, as well as Christmas Day and New Year's Day
- clause 3(b)(ii) retain firebreaks widths as 2.5 metres throughout the whole district.

The suggestion to retain 4 metre firebreaks in the urban area and extend to rural residential was firmly opposed.

The dates agreed by the Shire Council at their meeting, and now recommended by them to the Town are –

All firebreaks – 1 November to 1 May inclusive

The attached draft Firebreaks and Fire Hazard Reduction Notice has been amended to include the Shire Council's recommendations for public holiday bans and firebreak width. There is no date specific impact of burning periods on the Notice.

Consultation

- Aaron Cook, CEO, Shire and Town of Narrogin
- · Guy Maley, Ranger
- Transition Working Group meeting of 10 May 2016
- Shire of Narrogin Council meeting of 19 May 2016l

Statutory Environment

Bush Fires Act 1954 s.33(1) – Local government may give notice of measures to be taken to prevent the spread of fire

Policy Implications

Nil

Financial Implications

Cost of publication in the Government Gazette and local public notice.

Strategic Implications

Assist with merger transition arrangements

Voting Requirements

Simple Majority

OFFICER'S RECOMMENDATION

That Council:

- 1. approve the Firebreaks and Fire Hazard Reduction period from 1 November to 1 May inclusive;
- 2. approve the attached Firebreaks and Fire Hazard Reduction Notice; and
- 3. authorise publication in the Government Gazette and giving of local public notice so as to apply to the merged Shire of Narrogin.

Bushfires Act 1954 FIREBREAK AND FUEL HAZARD REDUCTION NOTICE SHIRE OF NARROGIN

Pursuant to the powers contained in Section 33 of the Bush Fires Act 1954, you are hereby required to install firebreaks clear of all flammable material or take alternative approved measures, and to undertake fuel hazard reduction measures <u>before 1 November and thereafter maintain the firebreaks and measures up to and including 1 May the following year</u>, in accordance with the following –

1. **DEFINITIONS**

- ban on the movement of all vehicles includes machinery and the operation of internal combustion engines within the Shire or a part of the Shire and during a time as specified in a Notice or broadcast with the exception of the movement of vehicles and machinery on constructed gazetted roads, internal vehicle access and yards;
- **firebreak** means a strip of land cleared to the specified width by ploughing, cultivating, scarifying, burning or otherwise clearing;
- **flammable material** includes bush (as defined in the Bushfires Act), timber, boxes, cartons, paper and like flammable materials, rubbish and also any combustible matter, but does not include green standing trees, or growing bushes and plants in gardens, or lawns;
- harvest ban applies on the operation of all grain harvesting machines including swathing, baling or slashing machines within the Shire or part of the Shire and during a time, as specified in a notice or broadcast;
- harvesting includes grain harvesting, swathing, baling or slashing of stubble or hay in any crop;
 internal vehicle access is defined as a trafficable surface, free of all flammable material, a minimum of width of four metres, and with overhanging vegetation pruned back so as not to come into contact with parts of a vehicle;
- **mobile fire fighting unit** is defined as having a minimum water carrying capacity of four hundred (400) litres, fitted with a hose and pump capable of delivering water through an adjustable nozzle in the spray and jet configurations; and
- **yard** is defined as an area, greater than four metres wide, with a constructed, trafficable surface, free of all flammable material save live standing trees.

2. LAND ZONED GENERAL AGRICULTURE, RURAL SMALLHOLDING & RURAL RESIDENTIAL

2.1 Firebreaks -

- (a) at least 2.5 metres wide shall be maintained inside and within 20 metres of the boundary of all land; and surrounding such other positions as is necessary to divide land in excess of 400 hectares into area not exceeding 400 hectares, each completely surrounded by a firebreak.
- (b) at least 6 metres wide shall completely encircle all buildings and haystacks.
- (c) fuel tanks, whether containing fuel or not, shall have the ground surface cleared to a distance of 6 metres from and encircling the tank/s of all flammable material.
- 2.2 Fire Fighting Equipment
 - Where the land owners total land holding is 100 hectares or greater a readily mobile operational fire fighting unit containing a minimum of 400 litres of water on standby and available for inspection is required during the period 1 November and 1 May, inclusive.
- 2.3 Harvesting -
 - A person shall not undertake or allow harvesting during the prohibited burning times unless -
 - (a) one hand held water filled fire extinguisher with a minimum capacity of 7.5 litres is filled in a readily accessible position on the machine.
 - (b) a readily mobile fire fighting unit of a minimum of 400 litre capacity powered by an engine driven pump is in attendance in or adjacent to the entrance of the paddock being harvested.
- 2.4 Harvest bans and other bans permitted activities
 - (a) Loading and offloading of grain, fertiliser and feed is only permitted on sites, which are clear of all flammable material save live standing trees to a radius of at least 50 metres with an internal vehicle access. A mobile fire fighting unit shall be in attendance at all times.

- (b) Water carting for stock and domestic purposes provided it is accompanied by a mobile fire fighting unit, or alternatively, the water carting vehicle acts as the mobile fire fighting unit and meets minimum specifications.
- (c) All necessary travel to and from and within piggeries, sheep or cattle feed lots, provided this is undertaken with a mobile fire fighting unit in attendance.
- (d) All necessary carting of livestock, provided that such a vehicle is accompanied by a mobile fire fighting unit.
- (e) Activities which received specific exemptions from Council or the Chief Bush Fire Control Officer.

2.5 Public Holidays

- (a) A harvest ban and a ban on the movement of all vehicles and machinery and the operation of internal combustion engines is imposed on Christmas Day, Boxing Day and New Year's Day each year.
- (b) All other activities or operations may only be undertaken during a ban on the movement of all vehicles and machinery and a ban on the operation of internal combustion engines after approval has been granted by Council. Approval has to be sought on an individual basis, and is subject to specified conditions. It should be noted that approval may not be granted.

3. ALL OTHER LAND, including Residential, Rural Townsite, Service Commercial, and Industrial

- (a) Where the area of land is 4,000m² in area or less all flammable material on the land shall be reduced to a height of less than 10 centimetres.
- (b) Where the area of land exceeds 4,000m² in area -
 - (i) firebreaks at least 2.5 metres wide immediately inside all external boundaries of the land and surrounding all buildings situated on the land, and
 - (ii) flammable material on the remainder of the land shall be reduced to a height of less than 10 centimetres.
- (c) A special control zone or other land not elsewhere specified in this Notice, shall comply with the higher level measures required by adjoining land unless varied under clause 6.2.

4. OPEN AIR FIRES

- (a) Open air fires are permitted during the Restricted Burning period, subject to compliance with the provisions relating to Restricted Burning periods and Shire of Narrogin Local Laws.
- (b) Open air fires are not permitted at all during the Prohibited Burning period (including garden refuse).
- (c) No open air fires in the open air are permitted on any day when the fire danger rating is "Very High" or above.

5. PROPERTIES WITH FIRE MANAGEMENT PLANS

All properties with approved fire management plans shall comply with the plan and or this notice whichever is the greater.

6. GENERAL

- 6.1. If the requirements of this Notice are carried out by burning, such burning must be in accordance with the relevant provisions of the Bush Fires Act. A permit to burn is required during the restricted periods from an authorised officer.
- 6.2. If it is considered to be impracticable for any reason to clear firebreaks or to remove flammable material from the land or any other provisions required by this notice you may apply to the Council or its duly authorised person not later than 1 October, for permission to provide firebreaks in alternative positions or to take alternative action to manage fire hazards on the land. If permission is not granted by the Council or a duly authorised person, you shall comply with the requirements of this notice.
- 6.3. Penalties apply to persons who fail to comply with the requirements of this Notice.
- 6.4. A person who fails to comply with the notice is also liable, whether prosecuted or not to pay the cost of performing the work directed in this notice if it is not carried out by the owner or occupier by the date required by this notice.

BY ORDER OF THE COUNCIL Aaron Cook Chief Executive Officer

10.2.062 MERGER – COMMITTEE MEMBERS AND EXTERNAL REPRESENTATIVES

File Reference: 15.4.38

Disclosure of Interest: Nil

Applicant: Nil

Previous Item Nos: Nil

Date: 19 May 2016

Author: Niel Mitchell, Project Manager Merger.

Attachments

 Listing of proposed Committee membership and representatives to external organisations to be recommended to the Commissioners.

Summary

The purpose of this report is consider a recommendation to the Commissioners for membership of Council Committees and representatives to external organisations.

Background

There is a legislative requirement for the Audit and Local Emergency Management Committee, and for representatives to the Development Assessment Panel.

In addition, there are several local government based external organisations and many community organisations that should have continuity of representation.

Comment

For the purposes of Committees and external representation, Commissioners are considered elected members for the duration of their appointment.

It should be noted that -

- there are legislative requirements that are mandatory for any Committee established by Council, regardless of membership composition. External organisations are those that Council has no responsibility for establishment, management or oversight. Accordingly, a clear division between the two needs to be maintained
- an appointment by name is specific to that person, whereas an appointment by positon means the incumbent or a person relieving to that positon may substitute

The Act permits a deputy to be appointed for a committee member, however, it is mandatory that the deputy have the same origin as the appointed member, for instance a former councillor cannot be a deputy to a Commissioner, nor Commissioner for a community member. This restriction does not apply to representatives to external organisations.

The attached listing is a proposal for the period 1 July 2016 until Committees are established by the new Council in October 2016, and representatives to external organisations appointed.

This matter was considered by the Transition Working Group Meeting on 10 May 2016 and by the Shire of Narrogin on 19 May 2016.

Consultation

- Aaron Cook, CEO, Shire and Town of Narrogin
- Transition Working Group, 10 May 2016
- Shire of Narrogin, Council meeting 19 May 2016l

Statutory Environment

Local Government Act 1995 -

- s.5.8 establishment of committees, must have a minimum of 3 members in total, stipulate quorum, terms of reference etc.
- s.5.9 types of committees (composition)
- s.5.10(1) requirement for the members of a committee to be appointed by Council
- s.5.11A
 - o (1) Council may appoint a deputy to a committee member
 - o Deputies appointed must be like for like
- s.5.11 tenure of committee established may be limited

Policy Implications

Nil

Financial Implications

Nil

Strategic Implications

Assist with merger transition arrangements

Voting Requirements

Simple Majority

OFFICER'S RECOMMENDATION

That Council:

Recommend to the Commissioners that for the period 1 July 2016 until Council determination in October 2016 –

- 1. the attached listing for Committee Members and External Representative, subject to each person's consent; and
- 2. current community members of each committee continue.

COMMITTEE MEMBERS and EXTERNAL REPRESENTATIVES For period 1 July 2016 until Council determination in October 2016 As revised by Transition Working Group on 1 May 2016

as at 11 May 2016



Note – Status of all Committees need to be regularised to be compliant

| SHIRE – Member/s | SHIRE – Alternate/s | TOWN – Member/s | TOWN - Alternate/s | COMMISSION - Nominee/s | COMMISSION – Alternate/s |
|--------------------|---------------------|-----------------|--------------------|----------------------------|--------------------------|
| | | " | | | |
| AUDIT COMMITTEE | | | | | |
| Shire President | | Mayor Ballard | | Commissioner Ron Yuyevich | |
| Cr Borthwick | None | Cr Paternoster | | Commissioner Leigh Ballard | |
| Cr Hardie | None | Cr Schutz | None | Commissioner Geoff Ballard | |
| Cr Ballard | | Cr Bartron | | Barry Hardie | |
| | | Cr Fisher | | Paul Schutz | |
| LOCAL EMERGENCY MA | ANAGEMENT COMMITTEE | , | | | |
| Cr Chadwick | | Mayor Ballard | Cr Kain Cr Ward | Commissioner Leigh Ballard | |
| Works Manager | n/s | Cr Bartron | | Commissioner Geoff Ballard | |
| | | Cr Fisher | | Manager Operations | |
| AUSTRALIA DAY COMM | ITTEE | | | | |
| | | Cr Paternoster | | Arthur Paternoster | |
| | | Cr McKenzie | | Jan McKenzie | |
| | | Cr Ward | | Colin Ward | |
| | | | | Janice Sieber | |
| TOWNSCAPE ADVISOR | Y COMMITTEE | , | , | | |
| | | Cr McKenzie | | Jan McKenzie | |
| | | Cr Bartron | | Clive Bartron | |

| NARROGIN SAFE TOWN | / ROADWISE COMMITTEE | | | |
|----------------------|-----------------------|-----------------------------|------|--|
| | | Mayor Ballard | | Commissioner Leigh Ballard |
| | | Cr Paternoster | | Arthur Paternoster |
| | | Cr Kain | | Michael Kain |
| DISABILITY ACCESS AD | VISORY COMMITTEE | | | |
| | | Cr Bartron | | Clive Bartron |
| | | Cr Russell | | David Russell |
| CEO PERFORMANCE RE | VIEW AND ADVISORY COM | IMITTEE | | |
| | | Mayor Ballard | | Discontinue |
| | | Cr Paternoster | None | Incorporate into Audit Committee Term of Reference/Functions |
| | | Cr Schutz | | |
| | | Cr Bartron | | |
| | | Cr Fisher | | |
| NARROGIN AIRPORT CO | MMITTEE | | | |
| Cr Chadwick | | Mayor Ballard | | Commissioner Leigh Ballard |
| Cr Quartermaine | | Cr Paternoster | | Richard Chadwick |
| Cr Hardie | | Cr Bartron | | Arthur Paternoster |
| CEO? – or observer? | None | CEO? – or observer? | None | Keiran Quartermaine |
| | | | | Clive Bartron |
| | | | | Barry Hardie |
| | | | | CEO as observer |
| NARROGIN LEISURE CEI | NTRE COMMITTEE - NRLC | Strategic Review Committee? | | |
| Cr Ballard | | Mayor Ballard | | Defer / Discontinue |
| | | Cr Paternoster | | |
| | | Cr Kain | | |

Committees Established by External Organisations – Council representatives

External organisations are those where Council does not exercise control (establishment, dissolution etc), and may be established by a variety of arrangements.

| DEVELOPMENT ADVISORY P | ANEL – must be elected memb | er | | | |
|-------------------------|-----------------------------|--------------------------|------------------------------|----------------------------|----------------------------|
| | | Mayor Ballard | Cr Schutz | Commissioner Leigh Ballard | None |
| | | Cr Paternoster | Cr Ward | Commissioner Geoff Ballard | |
| CENTRAL COUNTRY ZONE O | F WALGA – must be elected m | ember | | | |
| Cr Chadwick | | Mayor Ballard | Cr Paternoster | Commissioner Ron Yuryevich | Commissioner Geoff Ballard |
| Cr Borthwick | | Cr Ward | | Commissioner Leigh Ballard | CEO |
| WHEATBELT SOUTH REGION | IAL ROADS GROUP – and Nari | ogin Sub-Group – must be | elected member | | |
| n/s | | Mayor Ballard | Cr Paternoster | Commissioner Leigh Ballard | |
| | | Cr Ward | | Commissioner Geoff Ballard | |
| CATS ADVISORY GROUP - C | ommunity Assisted Transport | Service | | | |
| Cr Borthwick | | Cr Bartron | Cr Schutz | Clive Bartron | Paul Schutz |
| | | | | Andrew Borthwick | |
| NARROGIN AGRICULTURAL | COLLEGE ADVISORY COMMIT | TEE | | | |
| Cr Ballard | | | | Geoff Ballard | |
| NARROGIN CHAMBER OF CO | MMERCE | | | | |
| | | Mayor Ballard | Cr Kain | Commissioner Leigh Ballard | Michael Kain |
| | | Cr Schutz | Cr Fisher | Commissioner Geoff Ballard | Murray Fisher |
| | | | | Paul Schutz | |
| CEO | | CEO | Colin Bastow, Brian Robinson | CEO | DCCS |
| DRYANDRA COUNTRY VISITO | ORS CENTRE | | | | |
| | | Cr Paternoster | Cr Fisher | Janice Seiber | Murray Fisher |
| | | | | Arthur Paternoster | |

| NARROGIN COTTAGE HOME | S COMMITTEE | | | | |
|-------------------------|------------------------------|--|---------------------------------|----------------------------|----------------------------|
| Cr Wiese | | Cr Russell | Mayor Ballard | David Russell | Commissioner Leigh Ballard |
| | | | | Tim Wiese | |
| REGIONAL WASTE MANAGE | MENT GROUP | | | | |
| Cr Quartermaine | | | None | Commissioner Leigh Ballard | Commissioner Geoff Ballard |
| NARROGIN LAND CONSERV | ATION DISTRICT COMMITTEE | Subject to formal re-estab | lishment by Dept of Agriculture | | |
| Cr Ballard | | | | Andrew Borthwick | |
| RURAL CLINICAL SCHOOL A | DVISORY GROUP | | | | |
| Cr Chadwick | | Cr Schutz | Cr Bartron | Defer | |
| NARROGIN COMMUNITY YOU | UTH SUPPORT COMMITTEE | | | | |
| | | Cr Kain | None | Defer | |
| REGIONAL CHILDCARE | | | | | |
| | | Cr Schutz | | Defer | |
| DRYANDRA VOLUNTARY RE | GIONAL ORGANISATION OF C | OUNCILS | | | |
| Cr Chadwick | | Cr Schutz | Cr Bartron | Defer | |
| Cr Borthwick | | | | | |
| INTENSIVE AGRICULTURE C | OMMITTEE | | | | |
| Cr Chadwick | | | | Defer | |
| Cr Borthwick | | | | | |
| TOURISM AND AREA PROMO | OTIONS | | | | |
| Cr Seiber | | | | Defer | |
| MUSEUM MANAGEMENT CO | MMITTEE – Status needs to be | confirmed – Town or Extern | nal? | | |
| | | Cr McKenzie | None | Defer | |
| | | Loriann Bell | | | |

10.2.063 MERGER – FIRE CONTROL BURNING PERIODS

File Reference: 15.4.38

Disclosure of Interest: Nil

Applicant: Nil

Previous Item Nos: Nil

Date: 19 May 2016

Author: Niel Mitchell, Project Manager Merger.

Attachments

Burning periods summary

Summary

The purpose of this report is to seek the endorsement of Council for alteration of the Restricted and Prohibited Burning periods under the Bush Fires Act 1954.

Background

With the merger of the Shire and Town of Narrogin it is appropriate that alignment of the restricted and prohibited burning periods be considered.

Comment

At the Transition Working Group Meeting of 12 April 2016 in the review of the Status Report, it was agreed that –

- Whole of merged Shire to be a single fire zone
- Burning periods for the merged Shire to be
 - Prohibited period 1 November to 1 March following, inclusive
 - o Restricted period 15 October to 19 April following, inclusive

On 10 May 2016, the Transition Working Group was requested to further consider the burning periods, especially of the close of the restricted period as this is considered to be too early for the urban area. Despite the weather conditions this year, generally weather conditions appear to be drying out earlier and rains coming later. It is recognised that there will be some inconvenience to Fire Control Officers in having to write out additional permits, and some to farmers having to seek permit for a longer period, however, it is considered that the risk in the urban area outweighs the inconvenience to rural area.

In considering burning periods, it is a common error to consider that there are two separate restricted periods each summer, and is often incorrectly advertised as such. The Bush Fires Act and Regulations do NOT make this provision – there is only one continuous restricted period. The prohibited period is a time within the restricted that additional provisions apply. If there were two restricted periods, variation of dates would create an inconsistency, whereas legislation is clear that any variation is an automatic change to the other affected period.

The current fire periods as published in the Government Gazette of 3 February 2012 are -

- Restricted burning times

15 October-19 April19 September-31 MayTown of Narrogin

Prohibited burning times

1 November-1 March1 November-14 FebruaryTown of Narrogin

The Town's advertised 2015/2016 dates were -

Restricted burning times

21 September 2015 to 31 October 2015

no concluding transition period stated – but would default to Gazetted date of 31 May

- Prohibited burning times
 - 1 November 2015 to 1 May 2016

The Burning Period Summary attached shows the current arrangements as a bar graph.

In accordance with the *Bush Fires Act 1954 s.17(1) and s.18(2)* the prohibited and restricted periods are required to be –

- approved by Minister (delegated to DFES Commissioner), and
- published in Government Gazette and locally

The Ranger referred the dates to the local DFES Officer who was of the opinion that an alteration to the date had been Gazetted in the past 2-3 years for the Town. Unfortunately, a search of the Government Gazette and information from Paul Simpson, Manager Legislation and Regulation, DFES Perth, has not been able to confirm that this occurred. Regardless of whether they were Gazetted or not, there is a need to review and align now as a result of the merger.

There is no requirement for the whole of a local government to have the same opening and closing dates for the two periods and many have different zones, but for simplicity it is suggested that they are. However, circumstances may dictate that two Zones are necessary, particularly if the conditions in different areas are not able to be satisfactorily aligned.

Surrounding local governments -

| | Cuballing | |
|----------------------------|------------------------|----------------------------|
| Williams | P – 1 November-1 March | Wickepin |
| P – 1 November-14 February | R – 1 October-19 April | P – 14 November-7 February |
| R – 23 September-29 March | | R – 1 October-14 April |
| | Narrogin | |

| West Arthur | Wagin |
|----------------------------|----------------------------|
| P – 5 November-21 February | P – 1 November-14 February |
| R –30 September-15 May | R – 19 September-30 April |

The commencement of the current Shire's restricted period does appear to be late, and out of step with surrounding local governments. Similarly, the Town's Gazetted end of restricted period appears quite late.

The Ranger has advised that he feels the dates recommended to the TWG meeting of 10 May 2016 are workable, although he has a degree of concern that they are still too early, especially for the more densely populated areas.

Once there is consensus regarding the preferred dates for prohibited and restricted burning times, the Town will need to resolve their agreement of the dates, and application is required to be made to the Minister for Emergency Services. Once approved, the amendments must then be published in the Government Gazette.

After the burning period dates are finalised, the Firebreaks and Fuel Hazard Reduction Notice for the merged Shire can also be finalised, adopted by Council, published in the Government Gazette and notified to owners and occupiers, local public notice given and listed on the website.

In order for Gazettal of change of date and Firebreaks Notice, public notice etc to be completed in time, the Town Council as the continuing entity will need to initiate the process in the near future.

Following the TWG meeting of 10 May 2016, the burning periods were referred to the Shire Council meeting of 19 May 2016. The Shire has accepted the recommendation made to them with one change, which was to bring the proposed close of the prohibited burning period forward from 1 April to 1 March annually.

The Shire Council noted that many farmers will need to commence burning earlier than 1 April in order to start seeding at the appropriate time. Accordingly, it was felt that the later close of prohibited period was overly restrictive. It was noted that the Bush Fires Act has provisions to move the prohibited period close date if seasonal conditions require, and that in the townsite, permits are required in the restricted period, but do not have to be issued if conditions are not suitable.

The dates agreed by the Shire Council at their meeting, and now recommended by them to the Town are –

- Restricted Burning Period 1 October to 1 May inclusive; and
- Prohibited Burning Period 1 November to 1 March

Consultation

- · Aaron Cook, CEO, Shire and Town of Narrogin
- Guy Maley, Ranger
- Transition Working Group, 12 April and 10 May 2016
- Shire of Narrogin, Council meeting 19 May 2016l

Statutory Environment

Bush Fires Act 1954 -

- s.17(1) Minister to publish prohibited burning period dates in Government Gazette
- s.17(7) depending on seasonal conditions, local government may vary dates by not more than 14 days at a time
- s.17(8) 2 days notice of variation to be given
- s.18(2) FES Commissioner to publish restricted burning period dates in Government Gazette
- s.18(5) depending on seasonal conditions, local government may vary dates by not more than 14 days at a time

Policy Implications

Nil

Financial Implications

Cost of publication of notice in the Government Gazette

Strategic Implications

Assist with merger transition arrangements

Voting Requirements

Simple Majority

OFFICER'S RECOMMENDATION

That Council:

- 1. approve the following dates -
 - Restricted Burning Period 1 October to 1 May inclusive; and
 - Prohibited Burning Period 1 November to 1 March inclusive
- 2. seek approval from the Minister for Emergency Services and Commissioner for Emergency Services for the agreed dates.
- 3. authorise publication in the Government Gazette so as to apply to the merged Shire of Narrogin.


Burning and Firebreaks periods - Summary

19 May 2016

Currently -

Shire -

| Restricted – Shire | |
|--------------------|---|
| Gazetted | |
| Prohibited – Shire | |
| Gazetted | |
| Firebreaks – Shire | _ |



Town -

| Restricted – Town - Gazetted | 19 | Sep | | 31 May | | |
|---------------------------------|----|-----------------|-------|--------------------|-----------------------|--------|
| Restricted – Town advertised | | 21 Sep – 31 Oct | 1 Nov | None – not complia | | |
| Prohibited Town Gazetted | | | 1 Nov | 14 Feb | | |
| Prohibited – Town advertised | | | 1 Nov | | 1 May – not compliant | |
| Firebreaks – Town | | | 1 Nov | | | 31 May |

Agreed by Transition Working Group, 12 April 2016 -

| Restricted | 15 Oct | | 19 | |
|------------|--------|-------|-------|--|
| Prohibited | | 1 Nov | 1 Mar | |

Recommended by Shire Council, 19 May 2016 -

| Restricted | 1 Oct | | | 1 May |
|------------|-------|-------|-------|-------|
| Prohibited | | 1 Nov | 1 Mar | |
| Firebreaks | | l Nov | | 1 May |

Changes timeline

10 May 2016 Decision by Transition Working Group

- Burning periods

- Firebreaks Notice if able

24 May Submission to Town Council meeting by 3 June Request to Minister for Emergency Services

- Burning periods only

by 28 June Submission to Town Council meeting

- Firebreaks notice at the latest

on/after 1 July Sign off by Minister / DFES Commissioner as delegate under the name of

Shire of Narrogin

- Burning periods only

by 8 July Publication in Government Gazette

- Burning periods

Firebreaks Notice if able

by 15 July Publication in Government Gazette

Firebreaks Notice

end July Burning Period details and Firebreaks Notice sent to all property owners

with rates notices

- 11. ELECTED MEMBER'S MOTIONS OF WHICH PREVIOUS NOTICE HAS BEEN GIVEN
- 12. NEW BUSINESS OF AN URGENT NATURE APPROVED BY THE PERSON PRESIDING OR BY DECISION OF THE MEETING
- 13. CLOSURE OF MEETING